MANHATTAN PHARMACEUTICALS INC Form SB-2/A June 07, 2004

<R>

As filed with the Securities and Exchange Commission June 4, 2004  $<\!/R\!>$ 

Registration No. 333-111897

# UNITED STATES SECURITIES AND EXCHANGE COMMISSION Washington, D.C. 20549

#### PRE-EFFECTIVE AMENDMENT NO. 1 TO

#### FORM SB-2

## REGISTRATION STATEMENT UNDER THE SECURITIES ACT OF 1933

#### Manhattan Pharmaceuticals, Inc.

(Name of small business issuer in its charter)

**Delaware**(State or jurisdiction of incorporation or organization)

8731

(Primary Standard Industrial Classification Code Number)

**36-3898269** (I.R.S. Employer Identification No.)

787 Seventh Avenue, 48th Floor New York, New York 10019 (212) 554-4525

(Address and telephone number of principal executive offices and principal place of business)

Mr. Nicholas J. Rossettos Chief Financial Officer Manhattan Pharmaceuticals, Inc. 787 Seventh Avenue, 48th Floor New York, New York 10019 Telephone: (212) 554-4555 Facsimile: (212) 554-4545

(Name, address and telephone number of agent for service)

Copies to:
Christopher J. Melsha, Esq.
Maslon Edelman Borman & Brand, LLP
90 South 7th Street, Suite 3300
Minneapolis, Minnesota 55402
Telephone: (612) 672-8200
Facsimile: (612) 672-8397

**Approximate date of proposed sale to the public:** From time to time after the effective date of this Registration Statement, as shall be determined by the selling stockholders identified herein.

If this Form is filed to register additional securities for an offering pursuant to Rule 462(b) under the Securities Act, please check the following box and list the Securities Act registration statement number of the earlier effective registration statement for the same offering.[

If this Form is a post-effective amendment filed pursuant to Rule 462(c) under the Securities Act, check the following box and list the Securities Act registration statement number of the earlier effective registration statement for the same offering. [ ] \_\_\_\_\_\_

If this Form is a post-effective amendment filed pursuant to Rule 462(d) under the Securities Act, check the following box and list the Securities Act registration statement number of the earlier effective registration statement for the same offering. [ ] \_\_\_\_\_\_

If delivery of the prospectus is expected to be made pursuant to Rule 434, please check the following box. [ ]

The Registrant hereby amends this Registration Statement on such date or dates as may be necessary to delay its effective date until the Registrant shall file a further amendment which specifically states that this Registration Statement shall thereafter become effective in accordance with Section 8(a) of the Securities Act of 1933 or until the Registration Statement shall become effective on such date as the Commission, acting pursuant to said Section 8(a), may determine.

#### OFFERING PROSPECTUS

[MP Logo]

## Manhattan Pharmaceuticals, Inc.

#### 21,029,163 Shares

#### Common Stock

<R>The selling stockholders identified on pages 40-46 of this prospectus are offering on a resale basis a total of 21,029,163 shares of our common stock, including 10,000,000 shares issuable upon conversion of our Series A Convertible Preferred Stock and 3,437,460 shares issuable upon the exercise of outstanding warrants. We will not receive any proceeds from the sale of these shares by the selling stockholders.
</R>

Our common stock is quoted on the Over-the-Counter Bulletin Board under the symbol  $\,$  MHTT. On , 2004, the last sale price for our common stock as reported on the OTC Bulletin Board was \$ .

The securities offered by this prospectus involve a high degree of risk. See Risk Factors beginning on page 5.

\_\_\_\_

Neither the Securities and Exchange Commission nor any state securities commission has approved or disapproved these securities or determined that this prospectus is truthful or complete. A representation to the contrary is a criminal offense.

The date of this Prospectus is, 2004.

A registration statement relating to these securities has been filed with the Securities and Exchange Commission. These securities may not be sold nor may offers to buy be accepted prior to the time the registration statement becomes effective. This prospectus shall not constitute an offer to sell or the solicitation of an offer to buy nor shall there be any sale of these securities in any state in which such offer, solicitation or sale would be unlawful prior to registration or qualification under the securities laws of any such state.

## **Table of Contents**

<r></r>	Page
Prospectus Summary	3
Risk Factors	5
Note Regarding Forward Looking Statements	15
Management s Discussion and Analysis of Financial Conditionand Results of Operations	16
Business	24
Management	30
Security Ownership Of Certain Beneficial Owners And Management	36
Certain Relationships and Related Transactions	37
Market for Common Equity and Related Stockholder Matters	39
Use of Proceeds	39
lling Stockholders	40
Plan of Distribution	46
Description of Capital Stock	48
Disclosure Of Commission Position On Indemnification For Securities Act Liabilities	50
About This Prospectus	50
Where You Can Find More Information	50
Validity of Common Stock	50
Experts	51
Changes in Independent Registered Public Accounting Firm	51
Financial Statements	F-1

</R>

#### PROSPECTUS SUMMARY

This summary highlights information contained elsewhere in this prospectus. Because it is a summary, it may not contain all of the information that is important to you. Accordingly, you are urged to carefully review this prospectus in its entirety.

## **Our Company**

## <R>

We are engaged in the business of developing and commercializing early-stage technologies, particularly biomedical and pharmaceutical technologies. We aim to acquire proprietary rights to these technologies, by license or acquisition of an ownership interest, fund their research and development and eventually bring the technologies to market. We currently are researching and developing two biomedical technologies: oleoyl-estrone, an orally administered hormone which we believe can be used to treat obesity; and lingual spray propofol, a proprietary lingual spray technology to deliver propofol for pre-procedural sedation prior to diagnostic, therapeutic or endoscopic procedures. To date, we have not commenced clinical testing of either of our product candidates and neither product candidate has been approved by the United States Federal Drug Administration or any other regulatory body. Further, we have not received any commercial revenues to date and, until we receive the necessary approvals from the FDA or a similar foreign regulatory authority, we will not have any commercial revenues.

We were incorporated in Delaware in May 1993 under the name Atlantic Pharmaceuticals, Inc. and, in March 2000, we changed our name to Atlantic Technology Ventures, Inc. On February 21, 2003, we completed a reverse acquisition of privately-held Manhattan Research Development, Inc. (formerly Manhattan Pharmaceuticals, Inc.), a Delaware corporation. To effect this transaction, we caused Manhattan Pharmaceuticals Acquisition Corp., our wholly-owned subsidiary, to merge with and into Manhattan Research Development, with Manhattan Research Development surviving as our wholly owned subsidiary. In accordance with the terms of the merger, the outstanding common stock of Manhattan Research Development automatically converted into the right to receive an aggregate of approximately 80 percent of our outstanding common stock (after giving effect to the transaction). In connection with the merger, we also changed our name to Manhattan Pharmaceuticals, Inc.

Our executive offices are located at 787 Seventh Avenue, 48th Floor, New York, New York, 10019 and our telephone number is (212) 554-4525. Our Internet site is <a href="https://www.manhattanpharma.com">www.manhattanpharma.com</a>.

#### **Recent Developments**

In January 2004, we completed a private placement of 3,368,637 shares of our common stock at a per share price of \$1.10. After deducting commissions and other expenses relating to the private placement, we received aggregate net proceeds of approximately \$3,444,000. We also issued to a placement agent engaged in connection with the private placement of 5-year warrant to purchase 336,864 shares of our common stock at a price of \$1.10 per share.

#### Risk Factors

#### <R>

For a discussion of some of the risks you should consider before purchasing shares of our common stock, you are urged to carefully review and consider the section entitled Risk Factors beginning on page 5 of this prospectus.

## The Offering

#### <R>

The selling stockholders identified on pages 40-46 of this prospectus are offering on a resale basis a total of 21,029,163 shares of our common stock as follows:

- 1 3,368,639 shares of our outstanding common stock issued in connection with our January 2004 private placement;
- 1 326,499 shares of our common stock issuable at a price of \$1.10 per share upon the exercise of a warrant issued to a placement agent in connection with our January 2004 private placement;
- 1 6,323,261 shares of our common stock issued in connection with a private placement by Manhattan Research Development, Inc. prior to that company s merger with us in February 2003, of which 2,100,195 shares are issuable at a price of \$0.70 per share upon the exercise of outstanding warrants issued in connection with that private placement;
- 1 10,000,000 shares of common stock are issuable upon the conversion of our Series A Convertible Preferred Stock, which includes 1,000,000 shares of common stock issuable upon conversion of shares of Series A Preferred Stock to be issued as payment of dividends through November 2005;
- 1 909,090 shares issuable at an exercise price of \$1.10 per share upon the exercise of outstanding warrants issued as compensation to placement agents (and their assigns) in connection with our Series A Convertible Preferred Stock offering;
- 1 101,676 shares issuable at a price of \$0.70 per share upon the exercise of warrants issued to scientific advisors.

	Common stock offered	21,029,163 shares
		0/ 7/1 000 1
	Common stock outstanding before the offering <sup>(1)</sup>	26,741,033 shares
	Common stock outstanding after the offering <sup>(2)</sup>	40,178,493 shares
	Common Stock OTC Bulletin Board symbol	МНТТ
	·	
(1)	Based on the number of shares outstanding as of June 1, 2004, not including (a) 5,021,025 shares issuable upon exercise of various warrants and options to purchase common stock; or (b) shares issuable upon the conversion of the Series A Preferred Stock.	
(2)	Assumes the issuance of all shares offered hereby that are issuable upon conversion of our Series A Preferred Stock or upon exercise of warrants.	
	•	
	4	

#### RISK FACTORS

An investment in our common stock is very risky. You may lose the entire amount of your investment. Prior to making an investment decision, you should carefully review this entire prospectus and consider the following risk factors:

#### **Risks Relating to our Business**

We currently have no product revenues and will need to raise additional capital to operate our business.

<R>

To date, we have not commenced clinical testing on either of our current product candidates and neither product candidate has received any approvals from the U.S. Federal Drug Administration. Further, we have generated no product revenues to date. Until, and only if, we receive approval from the FDA and other regulatory authorities for our product candidates, we cannot sell our drugs and will not have product revenues. Therefore, for the foreseeable future, we will have to fund all of our operations and capital expenditures almost exclusively from our cash on hand. We will need to seek additional sources of financing, which may not be available on favorable terms, if at all. If we do not succeed in raising additional funds on acceptable terms, we may be unable to complete planned pre-clinical and clinical trials or obtain approval of our product candidates from the FDA and other regulatory authorities. In addition, we could be forced to discontinue product development, reduce or forego sales and marketing efforts and forego attractive business opportunities. Any additional sources of financing will likely involve the issuance of our equity securities, which will have a dilutive effect on our stockholders.

We will need to raise additional funds in the future. If we are unable to obtain the funds necessary to continue our operations, we will be required to delay, scale back or eliminate one or more of our drug development programs.

<R>

We have already spent substantial funds developing our potential products and business. We expect to continue to have negative cash flow from our operations for at least the next several years. As of March 31, 2004, we had \$9,543,071 of cash or cash equivalents and we expect that this amount will be sufficient to fund our business through approximately March 31, 2006. We expect to file INDs for both of our product candidates in 2004, which when accepted by the FDA for review, will trigger a \$1 million milestone payment to NovaDel Pharma, Inc., from which we license propofol lingual spray. We expect to commence Phase I trials for oleoyl-estrone in 2005, which will trigger a \$250,000 milestone payment to Oleoylestrone Developments, from which we license that candidate. We will have to raise additional funds to complete the development of our drug candidates and to bring them to market. Beyond the capital requirements mentioned above, our future capital requirements will depend on numerous factors, including:

- 1 the results of any clinical trials;
- the scope and results of our research and development programs;
- the time required to obtain regulatory approvals;
- our ability to establish and maintain marketing alliances and collaborative agreements; and
- 1 the cost of our internal marketing activities.

Additional financing may not be available on acceptable terms, if at all. If adequate funds are not available, we will be required to delay, scale back or eliminate one or more of our drug development programs or obtain funds through arrangements with collaborative partners or others that may require us to relinquish rights to certain of our technologies or products that we would not otherwise relinquish.

#### We are not currently profitable and may never become profitable.

#### <R>

We have a history of losses and expect to incur substantial losses and negative operating cash flow for the foreseeable future, and we may never achieve or maintain profitability. For each of the fiscal years ended December 31, 2003 and 2002 and from August 6, 2001 (inception) through December 31, 2001, we realized net losses of \$5,960,907, \$1,037,320, and \$56,796, respectively. Even if we succeed in developing and commercializing one or both of our current product candidates, we expect to incur substantial losses for the foreseeable future and may never become profitable. We also expect to continue to incur significant operating and capital expenditures and anticipate that our expenses will increase substantially in the foreseeable future as we:

- continue to undertake pre-clinical development and clinical trials for our product candidates;
- seek regulatory approvals for our product candidates;
- 1 implement additional internal systems and infrastructure;
- lease additional or alternative office facilities; and
- l hire additional personnel.

We also expect to experience negative cash flow for the foreseeable future as we fund our operating losses and capital expenditures. As a result, we will need to generate significant revenues in order to achieve and maintain profitability. We may not be able to generate these revenues or achieve profitability in the future. Our failure to achieve or maintain profitability could negatively impact the value of our common stock.

## We have a limited operating history upon which to base an investment decision.

We are a development-stage company and have not yet demonstrated any ability to perform the functions necessary for the successful commercialization of any product candidates. The successful commercialization of our product candidates will require us to perform a variety of functions, including:

- continuing to undertake pre-clinical development and commencing clinical trials;
- 1 participating in regulatory approval processes;
- 1 formulating and manufacturing products; and
- 1 conducting sales and marketing activities.

Since inception as Manhattan Research Development, Inc., our operations have been limited to organizing and staffing, and acquiring, developing and securing our proprietary technology and undertaking pre-clinical trials of principal product candidates. These operations provide a limited basis for you to assess our ability to commercialize our product candidates and the advisability of investing in our securities.

## We may not obtain the necessary U.S. or worldwide regulatory approvals to commercialize our product candidates.

We will need FDA approval to commercialize our product candidates in the U.S. and approvals from the FDA equivalent regulatory authorities in foreign jurisdictions to commercialize our product candidates in those jurisdictions. In order to obtain FDA approval of any of our product candidates, we must first submit to the FDA an Investigational New Drug Application, or an IND, which will set forth our plans for clinical testing of our product candidates. We have not yet filed an IND for either of our product candidates. We expect to do so until late in 2004, assuming no unexpected findings are made during the balance of toxicology and pharmacology testing that will precede the IND filings. If the FDA allows our INDs, then we expect to commence Phase I clinical studies for each of oleoyl-estrone and lingual spray propofol in 2005. We currently anticipate that development of propofol lingual spray may be completed in 2006. We are unable to estimate the size and timing of the Phase I program for oleoyl-estrone at this time and, accordingly, cannot estimate the time when development of that product candidate will be completed.

When the clinical testing for our product candidates is complete, we will submit to the FDA a New Drug Application, or NDA, demonstrating that the product candidate is safe for humans and effective for its intended use. This demonstration requires significant research and animal tests, which are referred to as pre-clinical studies, as well as human tests, which are referred to as clinical trials. Satisfaction of the FDA is regulatory requirements typically takes many years, depends upon the type, complexity and novelty of the product candidate and requires substantial resources for research, development and testing. We cannot predict whether our research and clinical approaches will result in drugs that the FDA considers safe for humans and effective for indicated uses. The FDA has substantial discretion in the drug approval process and may require us to conduct additional pre-clinical and clinical testing or to perform post-marketing studies. The approval process may also be delayed by changes in government regulation, future legislation or administrative action or changes in FDA policy that occur prior to or during our regulatory review. Delays in obtaining regulatory approvals may:

- 1 delay commercialization of, and our ability to derive product revenues from, our product candidates;
- 1 impose costly procedures on us; and
- diminish any competitive advantages that we may otherwise enjoy.

Even if we comply with all FDA requests, the FDA may ultimately reject one or more of our NDAs. We cannot be sure that we will ever obtain regulatory clearance for our product candidates. Failure to obtain FDA approval of our product candidates will severely undermine our business by reducing our number of salable products and, therefore, corresponding product revenues.

In foreign jurisdictions, we must receive approval from the appropriate regulatory authorities before we can commercialize our drugs. Foreign regulatory approval processes generally include all of the risks associated with the FDA approval procedures described above. We have not yet made any determination as to which foreign jurisdictions we may seek approval and have not undertaken any steps to obtain approvals in any foreign jurisdiction.

#### Clinical trials are very expensive, time-consuming and difficult to design and implement.

Human clinical trials are very expensive and difficult to design and implement, in part because they are subject to rigorous regulatory requirements. The clinical trial process is also time consuming. We estimate that clinical trials of our product candidates will take at least several years to complete. Furthermore, failure can occur at any stage of the trials, and we could encounter problems that cause us to abandon or repeat clinical trials. The commencement and completion of clinical trials may be delayed by several factors, including:

- 1 unforeseen safety issues;
- 1 determination of dosing issues;
- lack of effectiveness during clinical trials;
- slower than expected rates of patient recruitment;
- 1 inability to monitor patients adequately during or after treatment; and
- 1 inability or unwillingness of medical investigators to follow our clinical protocols.

In addition, we or the FDA may suspend our clinical trials at any time if it appears that we are exposing participants to unacceptable health risks or if the FDA finds deficiencies in our IND submissions or the conduct of these trials.

#### The results of our clinical trials may not support our product candidate claims.

Even if our clinical trials are completed as planned, we cannot be certain that their results will support our product candidate claims. Success in pre-clinical testing and early clinical trials does not ensure that later clinical trials will be successful, and we cannot be sure that the results of later clinical trials will replicate the results of prior clinical trials and pre-clinical testing. The clinical trial process may fail to demonstrate that our product candidates are safe for humans and effective for indicated uses. This failure would cause us to abandon a product candidate and may delay development of other product candidates. Any delay in, or termination of, our clinical trials will delay the filing of our NDAs with the FDA and, ultimately, our ability to commercialize our product candidates and generate product revenues. In addition, we anticipate that our clinical trials will involve only a small patient population. We expect that our clinical trials will only involve a small sample size. Accordingly, the results of such trials may not be indicative of future results over a larger patient population.

#### Physicians and patients may not accept and use our drugs.

<R

Even if the FDA approves our product candidates, physicians and patients may not accept and use them. Acceptance and use of our products will depend upon a number of factors including:

</R>

- 1 perceptions by members of the health care community, including physicians, about the safety and effectiveness of our drugs;
- 1 cost-effectiveness of our product relative to competing products;
- 1 availability of reimbursement for our products from government or other healthcare payers; and
- 1 effectiveness of marketing and distribution efforts by us and our licensees and distributors, if any.

Because we expect sales of our current product candidates, if approved, to generate substantially all of our product revenues for the foreseeable future, the failure of any of these drugs to find market acceptance would harm our business and could require us to seek additional financing.

#### Our drug-development program will depend upon third-party researchers and other collaborators who are outside our control.

<R>

We currently are collaborating with NovaDel Pharma, from which we license our rights to lingual spray propofol, in the development of that product candidate in the pre-clinical and early clinical trial stages. Under our agreement with NovaDel, it has agreed to perform certain development on our behalf and at our expense, including formulation stability testing, formulation analytic method development and testing and manufacture of clinical trial material for the pre-clinical and early clinical development of propofol lingual spray. Beyond those limited activities, we need to engage independent investigators and other third party collaborators to conduct pre-clinical and clinical trials for lingual spray propofol. We are not currently collaborating with any third party with respect to the development of oleoyl-estrone, but we intend to engage third party independent investigators and collaborators, which may include universities and medical institutions, to conduct our pre-clinical and clinical trials for that product candidate, as well. Accordingly, the successful development of our product candidates will depend on the performance of these third parties. These collaborators will not be our employees, however, and we cannot control the amount or timing of resources that they will devote to our programs. Our collaborators may not assign as great a priority to our programs or pursue them as diligently as we would if we were undertaking such programs ourselves. If outside collaborators fail to devote sufficient time and resources to our drug-development programs, or if their performance is substandard, the approval of our FDA applications, if any, and our introduction of new drugs, if any, will be delayed. These collaborators may also have relationships with other commercial entities, some of whom may compete with us. If our collaborators assist our competitors at our expense, our competitive position would be harmed.

#### We will rely exclusively on third parties to formulate and manufacture our product candidates.

We have no experience in drug formulation or manufacturing and do not intend to establish our own manufacturing facilities. We lack the resources and expertise to formulate or manufacture our own product candidates. We currently have no contract for the manufacture of our product candidate. We intend to contract with one or more manufacturers to manufacture, supply, store and distribute drug supplies for our clinical trials. If any of our product candidates receive FDA approval, we will rely on one or more third-party contractors to manufacture our drugs. Our anticipated future reliance on a limited number of third-party manufacturers, exposes us to the following risks:

#### <R>

- 1 We may be unable to identify manufacturers on acceptable terms or at all because the number of potential manufacturers is limited and the FDA must approve any replacement contractor. This approval would require new testing and compliance inspections. In addition, a new manufacturer would have to be educated in, or develop substantially equivalent processes for, production of our products after receipt of FDA approval, if any.
- 1 Our third-party manufacturers might be unable to formulate and manufacture our drugs in the volume and of the quality required to meet our clinical needs and commercial needs, if any.
- Our future contract manufacturers may not perform as agreed or may not remain in the contract manufacturing business for the time required to supply our clinical trials or to successfully produce, store and distribute our products.
- Drug manufacturers are subject to ongoing periodic unannounced inspection by the FDA, the DEA, and corresponding state agencies to ensure strict compliance with good manufacturing practice and other government regulations and corresponding foreign standards. We do not have control over third-party manufacturers compliance with these regulations and standards.
- If any third-party manufacturer makes improvements in the manufacturing process for our products, we may not own, or may have to share, the intellectual property rights to the innovation.

#### </R>

We may be unable to identify manufacturers on acceptable terms or at all because the number of potential manufacturers is limited and the FDA must approve any replacement contractor. This approval would require new testing and compliance inspections. In addition, a new manufacturer would have to be educated in, or develop substantially equivalent processes for, production of our products after receipt of FDA approval, if any.

g

Our third-party manufacturers might be unable to formulate and manufacture our drugs in the volume and of the quality required to meet our clinical needs and commercial needs, if any.

Our future contract manufacturers may not perform as agreed or may not remain in the contract manufacturing business for the time required to supply our clinical trials or to successfully produce, store and distribute our products. Drug manufacturers are subject to ongoing periodic unannounced inspection by the FDA, the DEA, and corresponding state agencies to ensure strict compliance with good manufacturing practice and other government regulations and corresponding foreign standards. We do not have control over third-party manufacturers—compliance with these regulations and standards. If any third-party manufacturer makes improvements in the manufacturing process for our products, we may not own, or may have to share, the intellectual property rights to the innovation.

Each of these risks could delay our clinical trials, the approval, if any of our product candidates by the FDA or the commercialization of our product candidates or result in higher costs or deprive us of potential product revenues.

#### We have no experience selling, marketing or distributing products and no internal capability to do so.

We currently have no sales, marketing or distribution capabilities. We do not anticipate having the resources in the foreseeable future to allocate to the sales and marketing of its proposed products. Our future success depends, in part, on our ability to enter into and maintain such collaborative relationships, the collaborator's strategic interest in the products under development and such collaborator's ability to successfully market and sell any such products. We intend to pursue collaborative arrangements regarding the sales and marketing of our products, however, there can be no assurance that we will be able to establish or maintain such collaborative arrangements, or if able to do so, that they will have effective sales forces. To the extent that we decide not to, or are unable to, enter into collaborative arrangements with respect to the sales and marketing of its proposed products, significant capital expenditures, management resources and time will be required to establish and develop an in-house marketing and sales force with technical expertise. There can also be no assurance that we will be able to establish or maintain relationships with third party collaborators or develop in-house sales and distribution capabilities. To the extent that we depend on third parties for marketing and distribution, any revenues we receive will depend upon the efforts of such third parties, and there can be no assurance that such efforts will be successful. In addition, there can also be no assurance that we will be able to market and sell our product in the United States or overseas.

## If we cannot compete successfully for market share against other drug companies, we may not achieve sufficient product revenues and our business will suffer.

The market for our product candidates is characterized by intense competition and rapid technological advances. If our product candidates receive FDA approval, they will compete with a number of existing and future drugs and therapies developed, manufactured and marketed by others. Existing or future competing products may provide greater therapeutic convenience or clinical or other benefits for a specific indication than our products, or may offer comparable performance at a lower cost. If our products fail to capture and maintain market share, we may not achieve sufficient product revenues and our business will suffer.

We will compete against fully integrated pharmaceutical companies and smaller companies that are collaborating with larger pharmaceutical companies, academic institutions, government agencies and other public and private research organizations. Many of these competitors have product candidates that will compete with ours already approved or in development. In addition, many of these competitors, either alone or together with their collaborative partners, operate larger research and development programs and have substantially greater financial resources than we do, as well as significantly greater experience in:

- 1 developing drugs;
- 1 undertaking pre-clinical testing and human clinical trials;
- 1 obtaining FDA and other regulatory approvals of drugs;
- 1 formulating and manufacturing drugs; and
- l launching, marketing and selling drugs.

Developments by competitors may render our products or technologies obsolete or non-competitive.

#### <R>

Companies that currently sell both generic and proprietary anti-obesity compounds formulations include, among others, Abbot Laboratories, Inc., Amgen Inc. and Regeneron Pharmaceuticals, Inc. Alternative technologies are being developed to treat obesity and overweight disease, several of which are in advanced clinical trials. In addition, companies pursuing different but related fields represent substantial competition. Many of these organizations competing with us have substantially greater capital resources, larger research and development staffs and facilities, longer drug development history in obtaining regulatory approvals and greater manufacturing and marketing capabilities than we do. These organizations also compete with us to attract qualified personnel, parties for acquisitions, joint ventures or other collaborations.

If we fail to adequately protect or enforce our intellectual property rights or secure rights to patents of others, the value of our intellectual property rights may diminish.

</R>

Our success, competitive position and future revenues will depend in part on our ability and the abilities of our licensors to obtain and maintain patent protection for our products, methods, processes and other technologies, to preserve our trade secrets, to prevent third parties from infringing on our proprietary rights and to operate without infringing the proprietary rights of third parties.

## <R>

We currently do not directly own the rights to any patents or patent applications. We license the exclusive rights to three issued patents relating to oleoyl-estrone, the first of which expires in 2017. We also license the exclusive rights to three issued patents relating to lingual spray propofol, which expire from 2019 to 2023. In addition, our license for propofol lingual spray covers one pending patent application. See Business Intellectual Property and License Agreements. There are no other pending patent applications relating to either of our product candidates, although we anticipate the need to file additional patent applications both in the U.S. and in other countries, as appropriate.

#### </R>

However, with regard to the patents covered by our license agreements and any future patents issued to which we will have rights, we cannot predict:

#### <R>

- 1 the degree and range of protection any patents will afford us against competitors, including whether third parties will find ways to invalidate or otherwise circumvent our patents;
- 1 if and when patents will issue;
- 1 whether or not others will obtain patents claiming aspects similar to those covered by our patents and patent applications; or
- 1 whether we will need to initiate litigation or administrative proceedings which may be costly whether we win or lose.

</R>

Our success also depends upon the skills, knowledge and experience of our scientific and technical personnel, our consultants and advisors as well as our licensors and contractors. To help protect our proprietary know-how and our inventions for which patents may be unobtainable or difficult to obtain, we rely on trade secret protection and confidentiality agreements. To this end, we require all of our employees, consultants, advisors and contractors to enter into agreements which prohibit the disclosure of confidential information and, where applicable, require disclosure and assignment to us of the ideas, developments, discoveries and inventions important to our business. These agreements may not provide adequate protection for our trade secrets, know-how or other proprietary information in the event of any unauthorized use or disclosure or the lawful development by others of such information. For example, despite covenants in our license agreements with Oleoylestrone Developments and NovaDel Pharma, from which we license oleoyl-estrone and lingual spray propofol, respectively, that generally prohibit those companies from disclosing information relating to our licensed technology, the respective license agreements allow for each company to publish data and other information relating to our licensed technology. If any of our trade secrets, know-how or other proprietary information is disclosed, the value of our trade secrets, know-how and other proprietary rights would be significantly impaired and our business and competitive position would suffer.

## If we infringe the rights of third parties we could be prevented from selling products, forced to pay damages, and defend against litigation.

Our business is substantially dependent on the intellectual property on which our product candidates are based. To date, we have not received any threats or claims that we may be infringing on another's patents or other intellectual property rights. If our products, methods, processes and other technologies infringe the proprietary rights of other parties, we could incur substantial costs and we may have to:

- 1 obtain licenses, which may not be available on commercially reasonable terms, if at all;
- 1 redesign our products or processes to avoid infringement;
- 1 stop using the subject matter claimed in the patents held by others;
- 1 pay damages; or
- defend litigation or administrative proceedings which may be costly whether we win or lose, and which could result in a substantial diversion of our valuable management resources.

Our ability to generate product revenues will be diminished if our drugs sell for inadequate prices or patients are unable to obtain adequate levels of reimbursement.

Our ability to commercialize our drugs, alone or with collaborators, will depend in part on the extent to which reimbursement will be available from:

- 1 government and health administration authorities;
- 1 private health maintenance organizations and health insurers; and
- 1 other healthcare payers.

Significant uncertainty exists as to the reimbursement status of newly approved healthcare products. Healthcare payers, including Medicare, are challenging the prices charged for medical products and services. Government and other healthcare payers increasingly attempt to contain healthcare costs by limiting both coverage and the level of reimbursement for drugs. Even if our product candidates are approved by the FDA, insurance coverage may not be available, and reimbursement levels may be inadequate, to cover our drugs. If government and other healthcare payers do not provide adequate coverage and reimbursement levels for any of our products, once approved, market acceptance of our products could be reduced.

12

#### We may not successfully manage our growth.

<R>

Our success will depend upon the expansion of our operations and the effective management of our growth, which will place a significant strain on our management and on our administrative, operational and financial resources. To manage this growth, we must expand our facilities, augment our operational, financial and management systems and hire and train additional qualified personnel. If we are unable to manage our

growth effectively, our business may suffer.

## We rely on our chief executive officer and his knowledge and technical expertise would be difficult to replace.

We are highly dependent on Leonard Firestone, our president and chief executive officer. We are not aware that Dr. Firestone has any plans to leave the company. We do not have key person life insurance policies for any of our officers, including Dr. Firestone. The loss of the technical knowledge and management and industry expertise that would resulting the event Dr. Firestone left our company could result in delays in the development of our product candidates and diversion of management resources.

#### If we are unable to hire additional qualified personnel, our ability to grow our business may be harmed.

We will need to hire additional qualified personnel with expertise in pre-clinical testing, clinical research and testing, government regulation, formulation and manufacturing and sales and marketing. We compete for qualified individuals with numerous biopharmaceutical companies, universities and other research institutions. Competition for such individuals is intense, and we cannot be certain that our search for such personnel will be successful. Attracting and retaining qualified personnel will be critical to our success.

## We may incur substantial liabilities and may be required to limit commercialization of our products in response to product liability lawsuits.

#### <R>

The testing and marketing of medical products entail an inherent risk of product liability. If we cannot successfully defend ourselves against product liability claims, we may incur substantial liabilities or be required to limit commercialization of our products. We currently carry clinical trial insurance in an amount up to \$2,000,000, which may be inadequate to protect against potential product liability claims or may inhibit the commercialization of pharmaceutical products we develop, alone or with corporate collaborators. Although we intend to maintain clinical trial insurance during any clinical trials, this may be inadequate to protect us against any potential claims. Even if our agreements with any future corporate collaborators entitle us to indemnification against losses, such indemnification may not be available or adequate should any claim arise.

#### </R>

## We are controlled by current officers, directors and principal stockholders.

Our directors, executive officers and principal stockholders beneficially own approximately 47 percent of our outstanding voting stock and, including shares underlying outstanding options and warrants, this group beneficially owns approximately 51 percent of our common stock. Accordingly, these persons and their respective affiliates have the ability to exert substantial influence over the election of our Board of Directors and the outcome of issues submitted to our stockholders.

#### **Risks Related to Our Securities**

#### Trading of our common stock is limited.

Trading of our common stock is conducted on the National Association of Securities Dealers Over-the-Counter Bulletin Board, or OTC Bulletin Board. This has adversely effected the liquidity of our securities, not only in terms of the number of securities that can be bought and sold at a given price, but also through delays in the timing of transactions and reduction in security analysts' and the media's coverage of us. This may result in lower prices for our common stock than might otherwise be obtained and could also result in a larger spread between the bid and asked prices for our common stock.

#### Because it is a penny stock, it will be more difficult for you to sell shares of our common stock.

In addition, our common stock is a penny stock. Broker-dealers who sell penny stocks must provide purchasers of these stocks with a standardized risk-disclosure document prepared by the SEC. This document provides information about penny stocks and the nature and level of risks involved in investing in the penny-stock market. A broker must also give a purchaser, orally or in writing, bid and offer quotations and information regarding broker and salesperson compensation, make a written determination that the penny stock is a suitable investment for the purchaser, and obtain the purchaser s written agreement to the purchase. The penny stock rules may make it difficult for you to sell your shares of our stock. Because of the rules, there is less trading in penny stocks. Also, many brokers choose not to participate in penny-stock transactions. Accordingly, you may not always be able to resell shares of our common stock publicly at times and prices that you feel are appropriate.

## A significant number of shares of our common stock are or will become available for sale and their sale could depress the price of our common stock.

#### <R>

A substantial number of shares of our common stock are being offered by this prospectus. In addition, on February 21, 2004, up to 18,689,916 shares of our outstanding common stock that were issued in connection with our acquisition of Manhattan Research Development, Inc. became available for sale pursuant to Rule 144 under the Securities Act. We may also issue additional shares in connection with our business and may grant additional stock options to our employees, officers, directors and consultants or warrants to third parties. Sales of a substantial number of shares of our common stock in the public market after this offering could adversely affect the market price for our common stock and make it more difficult for you to sell our shares at times and prices that you feel are appropriate.

#### Our stock price is, and we expect it to remain, volatile, which could limit investors ability to sell stock at a profit.

During the last two years, the price of our common stock has ranged from a low of \$0.25 per share to a high of \$2.50, as adjusted for our 1-for-5 reverse stock split in September 2003. The volatile price of our stock makes it difficult for investors to predict the value of their investment, to sell shares at a profit at any given time, or to plan purchases and sales in advance. A variety of factors may affect the market price of our common stock. These include, but are not limited to:

- 1 publicity regarding actual or potential clinical results relating to products under development by our competitors or us;
- delay or failure in initiating, completing or analyzing pre-clinical or clinical trials or the unsatisfactory design or results of these trials:
- 1 achievement or rejection of regulatory approvals by our competitors or us;
- announcements of technological innovations or new commercial products by our competitors or us;
- developments concerning proprietary rights, including patents;
- 1 developments concerning our collaborations;
- 1 regulatory developments in the United States and foreign countries;
- 1 economic or other crises and other external factors;
- 1 period-to-period fluctuations in our revenues and other results of operations;
- 1 changes in financial estimates by securities analysts; and
- 1 sales of our common stock.

We will not be able to control many of these factors, and we believe that period-to-period comparisons of our financial results will not necessarily be indicative of our future performance.

In addition, the stock market in general, and the market for biotechnology companies in particular, has experienced extreme price and volume fluctuations that may have been unrelated or disproportionate to the operating performance of individual companies. These broad market and industry factors may seriously harm the market price of our common stock, regardless of our operating performance.

## We have never paid dividends.

We have never paid dividends on our capital stock and do not anticipate paying any dividends for the foreseeable future. You should not rely on an investment in our stock if you require dividend income. Further, you will only realize income on an investment in our stock in the event you sell or otherwise dispose of your shares at a price higher than the price you paid for your shares. Such a gain would result only from an increase in the market price of our common stock, which is uncertain and unpredictable.

#### NOTE REGARDING FORWARD-LOOKING STATEMENTS

#### <R>

Certain statements contained in this prospectus that are forward-looking in nature are based on the current beliefs of our management as well as assumptions made by and information currently available to management, including statements related to the markets for our products, general trends in our operations or financial results, plans, expectations, estimates and beliefs. In addition, when used in this prospectus, the words may, anticipate, believe, estimate, expect, intend, plan, predict and similar expressions and their variants, as they relate management, may identify forward-looking statements. These statements reflect our judgment as of the date of this prospectus with respect to future events, the outcome of which is subject to risks, which may have a significant impact on our business, operating results or financial condition. You are cautioned that these forward-looking statements are inherently uncertain. Should one or more of these risks or uncertainties materialize, or should underlying assumptions prove incorrect, actual results or outcomes may vary materially from those described herein. We undertake no obligation to update forward-looking statements. The risks identified under the heading Risk Factors in this prospectus, among others, may impact forward-looking statements contained in this prospectus. </R>

<R>

#### MANAGEMENT S DISCUSSION AND ANALYSIS OF FINANCIAL CONDITION AND RESULTS OF OPERATIONS

You should read the following discussion of our results of operations and financial condition in conjunction with our audited financial statements as of and for the year ended December 31, 2003 and our unaudited interim financial statements as of and for the three months ended March 31 2004, all of which are included in this prospectus. This discussion includes forward-looking statements that reflect our current views with respect to future events and financial performance. We use words such as we expect, anticipate, believe, and intend and similar expression to identify forward-looking statements. Investors should be aware that actual results may differ materially from our expressed expectations because of risks and uncertainties inherent in future events, particularly those risks identified in the Risk Factors section of this prospectus, and should not unduly rely on these forward looking statements. All share and per share information in this discussion has been adjusted for the 1-for-5 combination of our common stock effected on September 25, 2003.

#### Overview

Our company resulted from the February 21, 2003 reverse merger between Atlantic Technology Ventures, Inc., which was incorporated on May 18, 1993, and privately-held Manhattan Research Development, Inc., incorporated on August 6, 2001. We are incorporated in the State of Delaware. In connection with the merger, the former stockholders of Manhattan Research received a number of shares of Atlantic s common stock so that following the merger they collectively owned 80 percent of the outstanding shares. Upon completion of the merger, Atlantic changed its name to Manhattan Pharmaceuticals, Inc. and thereafter adopted the business of Manhattan Research Development.

We are a development stage biopharmaceutical company that holds an exclusive world-wide, royalty-free license to certain intellectual property related to oleoyl-estrone, which is owned by Oleoyl-Estrone Developments, SL of Barcelona, Spain. Oleoyl-estrone is an orally administered small molecule that has been shown to cause significant weight loss in pre-clinical animal studies regardless of dietary modifications. We also hold the worldwide, exclusive rights to proprietary lingual spray technology to deliver the drug propofol for proprocedural sedation prior to diagnostic, therapeutic or endoscopic procedures.

You should read the following discussion of our results of operations and financial condition in conjunction with the audited consolidated financial statements for the years ended December 31, 2003 and 2002 (and the related notes), as well as our unaudited interim financial statements for the quarter ended March 31, 2004 (and the related notes), appearing elsewhere in this prospectus. This discussion includes forward-looking statements that reflect our current views with respect to future events and financial performance. We use words such as we expect, anticipate, believe, and intend and similar expressions to identify forward-looking statements. Investors should be aware that actual results may differ materially from our expressed expectations because of risks and uncertainties inherent in future events, particularly those risks identified under the heading Risk Factors in this prospectus, and should not unduly rely on these forward looking statements. All share and per share information in this discussion has been adjusted for the 1-for-5 combination of our common stock effected on September 25, 2003.

## **Results of Operations**

Three-Month Period Ended March 31, 2004 vs. 2003

During the quarters ended March 31, 2004 and 2003, we had no revenue. We do not expect to have significant revenues relating to our technologies within the next twelve months.

For the quarter ended March 31, 2004, research and development expense was \$709,273 as compared to \$43,355 for the first quarter of 2003. The increase of \$665,918 is due primarily to an acceleration of pre-clinical development of our Oleoyl-estrone drug and to the pre-clinical and clinical development of our Propofol Lingual Spray, which was licensed in 2003.

For the quarter ended March 31, 2004, general and administrative expense was \$413,238 as compared to \$378,872 for the quarter ended March 31, 2003. The increase of \$34,366 is due primarily to an increase in payroll expenses of approximately \$84,000 and an increase in insurance and other expenses of approximately \$33,000 and \$2,000 respectively. These increases are partially offset by decreases in legal, accounting and amortization expenses of approximately \$38,000, \$31,000 and \$26,000 respectively.

For the quarter ended March 31, 2004, interest income was \$27,163 as compared to \$2,515 for the quarter ended March 31, 2003. The increase of \$24,648 is a result of an increase in cash reserves.

Net loss for the quarter ended March 31, 2004, was \$1,095,348 as compared to \$421,945 for the quarter ended March 31, 2003. This increase in net loss is attributable primarily to an increase in research and development expenses of \$665,918 and an increase in general and administrative expenses of \$34,366. These expense increases are partially offset by an increase in interest income of \$24,648.

#### Fiscal Year 2003 vs. 2002

During each of the years ended December 31, 2003 and 2002, we had no revenue.

For the year ended December 31, 2003, research and development expense was \$1,724,043 as compared to \$700,798 for the year ended December 31, 2002. The increase of \$1,023,245 is due in part to an acceleration of pre-clinical and clinical development for product candidates, oleoyl-estrone and propofol lingual spray of approximately \$256,000. Related research and development consulting increased by approximately \$267,000. In addition, in connection with our license agreement with NovaDel Pharma Inc., we made license payments of \$500,000 in 2003 which we did not have in 2002.

For the year ended December 31, 2003, general and administrative expense was \$1,786,080 as compared to \$317,384 for the year ended December 31, 2002. The increase of \$1,468,696 is due primarily to expenses associated with hiring full time employees and consultants of approximately \$572,000 and \$261,000, respectively. In addition, we had increases in legal and accounting fees of approximately \$220,000 associated with becoming subject to the reporting obligations under the Exchange Act following completion of the Atlantic Technology Ventures, Inc. - Manhattan Research Development, Inc. merger in February 2003. Insurance, recruiters fees, travel, transfer agent fees and other expenses increased by approximately \$144,000, \$46,000, \$32,000, \$28,000 and \$21,000, respectively. Finally, in 2003, we had amortization of intangible assets of approximately \$145,000.

Net loss for the year ended December 31, 2003, was \$5,960,907 as compared to \$1,037,320 for the year ended December 31, 2002. This increase in net loss is attributable to the factors described above and to a loss on the disposition of intangible assets as a result of our remaining rights to CT-3 to Indevus Pharmaceuticals, Inc. of \$1,213,878 as well as an impairment of intangible assets of \$1,248,230 as a result of a decision by Bausch & Lomb not to pursue the Avantix cataract removal technology.

<R> Fiscal Year 2002 vs. 2001 </R>

We had no revenue during the year ended December 31, 2002 and from August 6, 2001 (date of inception) through December 31, 2001.

For the year ended December 31, 2002, research and development expense was \$700,798 as compared to \$24,599 during 2001. The increase of \$676,199 is due to the fact that substantially all of the pre-clinical work was done in 2002. In addition, we paid license fees of \$175,000 in connection with our licensing exclusive world wide rights to our product candidate oleoyl-estrone to Oleoyl-estrone Developments, Inc in 2002.

For the year ended December 31, 2002, general and administrative expense was \$317,384 as compared to \$32,197 for 2001. This increase of \$285,187 was primarily due to various activities that occurred in 2002 including the following: recruiting fees in connection with recruiting management, office service fees, accounting fees for the audits, patent review and other due diligence expenses.

Interest expense was \$19,138 for the year ended December 30, 2002 compared to zero in 2001. This increase was caused by bank loans entered into in 2002. The proceeds of the bank loans were used for general corporate purposes. The loans were repaid in full in December, 2003.

Net loss for the year ended December 31, 2002 was \$1,037,320 as compared to \$56,796 for the interim period of 2001. This increase in net loss is primarily due to an increase in research and development expenses of \$645,562. In addition, we had an increase in general and administrative expenses of \$315,824 and an increase in interest expense of \$19,138.

#### **Liquidity and Capital Resources**

From inception to March 31, 2004, we incurred an accumulated deficit of \$8,780,676, and we expect to continue to incur additional losses through the year ending March 31, 2005 and for the foreseeable future. This loss has been incurred through a combination of research and development activities related to the various technologies under our control and expenses supporting those activities.

#### <R>

During 2002, our subsidiary, Manhattan Research Development, Inc. (Manhattan Research) commenced a private placement and sold 239,450 shares of common stock at \$8 (\$0.63 post merger) per share and received proceeds of \$1,704,318, net of expenses of \$211,181. These shares converted into 3,043,332 shares of our common stock when we completed a reverse acquisition of Manhattan Research. In addition, each investor received warrants equal to 10% of the number of shares of common stock purchased and, accordingly, Manhattan Research issued warrants to purchase 23,945 shares of common stock in 2002 in connection with the private placement. Upon the merger, these converted into warrants to purchase 304,333 shares of our common stock. Each warrant had an exercise price of \$8 per share, which post merger converted to \$0.63. These warrants expire in 2007.

During January and February 2003, Manhattan Research sold an additional 104,000 shares of common stock at \$8 (\$0.63, post merger) per share and warrants to purchase 10,400 shares of common stock exercisable at \$8 (\$0.63 post merger) through the private placement and received net proceeds of \$743,691. These shares converted into 1,321,806 shares of our common stock when we completed our reverse acquisition of Manhattan Research. The warrants to purchase 10,400 shares of common stock converted into warrants to purchase 132,181 common shares of the combined Company.

In addition, in connection with the private placement, Manhattan Research issued to Joseph Stevens & Co., Inc., a NASD-member broker-dealer, warrants to purchase 130,511 shares of its common stock that are exercisable at \$8 (\$0.63 post merger) per share and expire in 2008. Upon the merger, these warrants converted into warrants to purchase 1,658,753 shares of common stock of the combined Company.

<R>

On January 13, 2004, we completed a private placement of 3,368,637 shares of our common stock at a per share price of \$1.10. After deducting commissions and other expenses relating to the private placement, we received aggregate net proceeds of approximately \$3,431,000. We also issued to the placement agent engaged in connection with the private placement a 5-year warrant to purchase 326,499 shares of common stock at a price of \$1.10 per share.

On November 7, 2003, we completed a private placement of 1,000,000 shares of our newly-designated Series A Convertible Preferred Stock at a price of \$10 per share, resulting in gross proceeds to us of \$10,000,000. Each share of Series A Convertible Preferred Stock is convertible at the holder's election into shares of our common stock at a conversion price of \$1.10 per share. The conversion price of the Series A Convertible Preferred Stock was less than the market value of our common stock on November 7, 2003. Accordingly, we recorded a charge for the beneficial conversion feature associated with the convertible preferred stock of \$418,182.

Under an equity-line-of-credit arrangement, Fusion Capital has committed to purchasing \$6,000,000 of our common stock. Our stock price is

currently below the \$3.40 minimum required in order for us to be able to sell shares of our common stock to Fusion, but if in the future our stock

price

exceeds this minimum, we may elect to sell shares of our common stock to Fusion under the equity-line-of-credit arrangement. In addition, in November 2001,

Fusion Capital waived the \$3.40 minimum and purchased from us under the equity-line-of-credit arrangement 83,333 shares of our common stock at a price

per share of \$1.20, representing an aggregate purchase price of \$100,000. Fusion Capital again waived the \$3.40 minimum in May 2002 and purchased 2,000 shares of

common stock for an aggregate purchase price of \$1,667.

The purchase price for the common stock to be issued to Fusion Capital under our equity-line-of credit arrangement with Fusion Capital will fluctuate

based on the closing price of our common stock. Fusion Capital may at any time sell none, some or all of the shares of common stock purchased from us.

Depending upon market liquidity at the time, sale by Fusion of shares we issue to them could cause the trading price of our common stock to decline. Sale of a

substantial number of shares of our common stock by Fusion, or anticipation of such sales, could make it more difficult for us to sell equity or equity related

securities in the future at a time and at a price that it might otherwise wish to effect sales. We currently have no plans to seek financing under this arrangement.

We have financed our operations since inception primarily through equity and debt financing and our licensing and sale of residual royalty rights of CT-3 to Indevus. During the quarter ended March 31, 2004, we had a net increase in cash and cash equivalents of \$2,129,268. This increase primarily resulted from net cash provided by financing activities of \$3,443,665, substantially all of which was from the private placement, offset by net cash used in operating activities of \$1,280,405 for the quarter ended March 31, 2004. Total cash resources as of March 31, 2004 were \$9,543,071 compared to \$7,413,803 at December 31, 2003.

In April 2003, we entered into a license and development agreement with NovaDel Pharma, Inc. (NovaDel), under which we received certain worldwide, exclusive rights to develop and commercialize products related to NovaDel s proprietary lingual spray technology for delivering propofol for pre-procedural sedation. Under the terms of this agreement, we agreed to use our commercially reasonable efforts to develop and commercialize the licensed products, to obtain necessary regulatory approvals and to thereafter exploit the licensed products. The agreement also provides that NovaDel will undertake to perform, at our expense, a substantial portion of the development activities, including without limitation, preparation and filing of various applications with applicable regulatory authorities.

In consideration of the license, we are required to make certain license and milestone payments. Specifically, we were required to pay a \$500,000 license fee at such time as we had completed a financing transaction resulting in aggregate gross proceeds of at lease \$10,000,000. Accordingly, upon completion of our sale of \$10,000,000 of our Series A Convertible Preferred Stock in November 2003, we paid and expensed the \$375,000 balance of the license fee.

We are also required to make various milestone payments to NovaDel under the license agreement as follows:

- 1 \$1,000,000 payable following the date that the first IND for lingual spray propofol is accepted for review by the FDA;
- \$1,000,000 following the date that the first European Marketing Application is accepted for review by any European Union country;
- \$2,000,000 following the date when the first filed NDA for lingual spray propofol is approved by the FDA;
- \$2,000,000 following the date when the first filed European Marketing Application for lingual spray propofol is approved by a European Union country;
- 1 \$1,000,000 following the date on which an application for commercial approval of lingual spray propofol is approved by the appropriate regulatory authority in each of Australia, Canada, Japan and South Africa; and
- 1 \$50,000 following the date on which an application for commercial approval for lingual spray propofol is approved in any other country (other than the U.S. or a member of the European Union).

In addition, we are obligated to pay to NovaDel an annual royalty based on a fixed rate of net sales of licensed products, or if greater, the annual royalty is based on our net profits from the sale of licensed products at a rate that is twice the net sales rate. In the event we sublicense the licensed product to a third party, we are obligated to pay royalties based on a fixed rate of fees or royalties received from the sublicensee until such time as we recover our out-of-pocket costs, and thereafter the royalty rate doubles. Because of the continuing development efforts required of NovaDel under the agreement, the royalty rates are substantially higher than customary for the industry.

NovaDel may terminate the agreement (i) upon 10 days notice if we fail to make any required milestone or royalty payments, or (ii) if we become bankrupt or if a petition in bankruptcy or insolvency is filed and not dismissed within 60 days or if we become subject to a receiver or trustee for the benefit of creditors. Each party may terminate the agreement upon 30 days written notice and an opportunity to cure in the event the other party committed a material breach or default. We may also terminate the agreement for any reason upon 90 days notice to NovaDel.

Our available working capital and capital requirements will depend upon numerous factors, including progress of our research and development programs, our progress in and the cost of ongoing and planned pre-clinical and clinical testing, the timing and cost of obtaining regulatory approvals, the cost of filing, prosecuting, defending, and enforcing patent claims and other intellectual property rights, competing technological and market developments, changes in our existing collaborative and licensing relationships, the resources that we devote to developing manufacturing and commercializing capabilities, technological advances, the status of our competitors, our ability to establish collaborative arrangements with other organizations and our need to purchase additional capital equipment.

Our continued operations will depend on whether we are able to raise additional funds through various potential sources, such as equity and debt financing, other collaborative agreements, strategic alliances, and our ability to realize the full potential of our technology in development. Such additional funds may not become available on acceptable terms and there can be no assurance that any additional funding that the we do obtain will be sufficient to meet our needs in the long term. Through March 31, 2004, a significant portion of our financing has been through private placements of common stock and warrants and debt financing. Unless our operations generate significant revenues, we will continue to fund operations from cash on hand and through the similar sources of capital previously described. We can give no assurances that any additional capital that we are able to obtain will be sufficient to meet our needs. Management believes that we will continue to incur net losses for the foreseeable future. Based on the resources available to us at March 31, 2004, management believes that we will need additional equity or debt financing or will need to generate revenues during 2005 through licensing our products or entering into strategic alliances to be able to sustain our operations through 2005 until we can achieve profitability, if ever.

Our common stock is quoted on the OTC Bulletin Board under the symbol MHTT.OB. This has an adverse effect on the liquidity of our common stock, not only in terms of the number of shares that can be bought and sold at a given price, but also through delays in the timing of transactions and reduction in security analysts—and the media—s coverage of us. This may result in lower prices for shares of our common stock than might otherwise be obtained and could also result in a larger spread between the bid and asked prices for shares of our common stock.

#### Research and Development Projects

Oleoyl-estrone. In December 2003, we submitted to the FDA a pre Investigational New Drug, or IND, information package about our oleoyl-estrone development program. Utilizing the FDA s review of the pre-IND application, we have completed the design of the balance of the preclinical program for oleoyl-estrone, and are currently assembling the IND application while we complete the remaining toxicology and pharmacology studies. We expect to file the IND application by the end of 2004, assuming no unexpected findings are made during the balance of the preclinical studies. Following the FDA s allowance of our IND application, we intend to immediately begin the Phase I human program in the United States in 2005. Under our license agreement with Oleoyl-Estrone Developments, we will be required to make a \$250,000 milestone payment upon the treatment of the first patient in a Phase I trial. Given the uncertainties inherent in early human clinical trials, it is difficult to predict with accuracy when the Phase I program will be completed and, consequently, the timing of subsequent clinical trial programs and any eventual approval by the FDA.

## <R>

Through March 31, 2004, we have incurred \$1,744,135 of project costs related to our development of oleoyl-estrone, of which \$756,054 was incurred in fiscal 2003, and \$262,684 has been incurred in the first quarter of 2004. Currently, we anticipate that we will need to expend approximately an additional \$1,500,000 to \$2,500,000 in development costs in fiscal 2004. Since oleoyl-estrone is regarded by the FDA as a new entity, we are not currently able to predict the size and the design of the Phase I study at this time and, accordingly, we cannot currently estimate the total costs of completing development of oleoyl-estrone.

Although we currently have sufficient capital to fund our anticipated 2004 R&D expenditures relating to oleoyl-estrone, we will need additional raise capital from debt financings or by selling shares of our capital stock in order to complete the anticipated five or six year development program for the product. If we are unable to raise such additional capital, we may have to sublicense our rights to oleoyl-estrone to a third party as a means of continuing development, or, although less likely, we may be required to abandon further development efforts altogether, either of which would have a material adverse effect on the prospects of our business.

In addition to raising additional capital, whether we are successful in developing oleoyl-estrone is dependent on numerous other factors, including unforeseen safety issues, lack of effectiveness, significant unforeseen delays in the clinical trial and regulatory approval process, both of which could be extremely costly, and inability to monitor patients adequately before and after treatments. See also Risk Factors in this prospectus. The existence of any of these factors could increase our development costs or make successful completion of development impractical, which would have a material adverse affect on the prospects of our business.

## Lingual Spray Propofol.

We are currently working with NovaDel to develop, manufacture and commercialize a propofol lingual spray. We expect to file an IND toward the end of 2004, assuming no unanticipated findings are made during the balance of the formulation and toxicology studies that will precede the filing of the IND. To date, the FDA has expressed support for our objective to pursue a bioequivalence strategy for development. We are planning Phase I/II studies to occur during the first half of 2005 following IND issuance. We expect that pivotal Phase III trials will follow should bioequivalence be demonstrated, depending on the duration and outcome of the Phase I/II trials. Based upon our current estimates of the schedule for development of propofol lingual spray, and submission and approval of a marketing application, we anticipate that we may begin receiving revenues from propofol lingual spray in 2006. Such an estimate is subject to numerous risks, however, including unforeseen delays in clinical development or in the regulatory approval process, unforeseen safety issues, and lack of effectiveness during the clinical trials. See also the risks identified under the section entitled Risk Factors in this prospectus.

#### <R>

Through March 31, 2004, we have incurred \$1,414,578 of project costs related to our development of propofol lingual spray, of which 967,989 was incurred in fiscal 2003 and \$446,589 was incurred during the first quarter of 2004. Currently, we anticipate that we will need to expend an additional \$1,500,000 to \$2,500,000 in development costs in fiscal 2004 and at least an aggregate of approximately \$3,000,000 to \$5,000,000 until we receive FDA approval for propofol, should we opt to continue development until then, including anticipated 2004 costs. As with our development of oleoyl-estrone, we believe we currently have sufficient capital to fund our development activities of propofol lingual spray during 2004 and 2005. Since our business does not generate any cash flow, however, we will need to raise additional capital to continue development of the product beyond 2005. We expect to raise such additional capital through debt financings or by selling shares of our capital stock. To the extent additional capital is not available when we need it, we may be forced to sublicense our rights to propofol lingual spray or abandon our development efforts altogether, either of which would have a material adverse effect on the prospects of our business.

## **Critical Accounting Policies**

In December 2001, the SEC requested that all registrants discuss their most—critical accounting policies—in management—s discussion and analysis of financial condition and results of operations. The SEC indicated that a—critical accounting policy—is one which is both important to the portrayal of the company—s financial condition and results and requires management—s most difficult, subjective or complex judgments, often as a result of the need to make estimates about the effect of matters that are inherently uncertain.

#### Use of Estimates

The preparation of financial statements in conformity with accounting principles generally accepted in the United States of America requires management to make estimates and assumptions that affect certain reported amounts of assets and liabilities and disclosure of contingent assets and liabilities at the date of the financial statements and the reported amounts of expenses during the reporting period. Actual results could differ from those estimates.

#### **Research and Development Expenses**

Research and development expenses are expensed as incurred.

## **Stock-Based Compensation**

Options, warrants and stock awards issued to non-employees and consultants are recorded at their fair value as determined in accordance with Statement of Financial Accounting Standards No. 123, Accounting for Stock-Based Compensation, and EITF No. 96-18, Accounting for Equity Instruments That are Issued to Other Than Employees for Acquiring, or in Conjunction with Selling, Goods or Services and recognized as expense over the related vesting period.

#### **Recently Issued Accounting Standards**

In June 2002, the Financial Accounting Standards Board (FASB) issued Statement of Financial Accounting Standards (SFAS) No. 146, Accounting for Costs Associated with Exit or Disposal Activities. SFAS No.146 addresses financial accounting and reporting for costs associated with exit or disposal activities and nullifies Emerging Issues Task Force (EITF) issue No. 94-3, Liability Recognition for Certain Employee Termination Benefits and Other Costs to Exit and Activity. SFAS No. 146 requires that liability for a cost associated with an exit or disposal activity be recognized when the liability is incurred. This statement also established that fair value is the objective for initial measurement of the liability. The provisions of SFAS No. 146 are effective for exit or disposal activities that initiated after December 31, 2002. The adoption of SFAS No. 146 did not have a material impact on our consolidated financial statements.

In December 2002, the FASB issued SFAS No. 148, Accounting for Stock-Based Compensation - Transition and Disclosure - an amendment of FASB Statement No. 123. SFAS No. 148 amends SFAS No. 123, Accounting for Stock Based Compensation and provides alternative methods for accounting for a change by registrants to the fair value method of accounting for stock-based compensation. Additionally, SFAS No. 148 amends the disclosure requirements of SFAS No. 123 to require disclosure in the significant accounting policy footnote of both annual and interim financial statements of the method of accounting for stock-based compensation and the related pro-forma disclosures when the intrinsic value method continues to be used. SFAS No. 123 is effective for the first fiscal quarter beginning after December 15, 2002.

In May 2003, the FASB issued SFAS No. 150, Accounting for Certain Financial Instruments with Characteristics of both Liabilities and Equity. SFAS No. 150 changes the accounting for certain financial instruments with characteristics of both liabilities and equity that, under pervious pronouncements, issuers could account for as equity. The new accounting guidance contained in SFAS No. 150 requires that those instruments be classified as liabilities in the balance sheet.

SFAS No. 150 affects the issuer s accounting for three types of freestanding financial instruments. One type is mandatory redeemable shares, which the issuing company is obligated to buy back in exchange for cash or other assets. A second type included put options and forward purchase contracts, which involves instruments that do or may require the issuer to buy back some of its shares in exchange for cash or other assets. The third type of instruments that are liabilities under SFAS No. 150 are obligations that can be settled with shares, the monetary value of which is fixed, tied solely or predominantly to a variable such as market index, or varies inversely with the value of the issuers shares. SFAS No. 150 does not apply to features embedded in a financial instrument that is not a derivative in its entirety.

Most of the provisions of SFAS No. 150 are consistent with the existing definition of liabilities in FASB Concepts Statement No. 6, Elements of Financial Statements. The remaining provisions of SFAS No. 150 are consistent with the FASB s proposal to revise that definition to encompass certain obligations that a reporting entity can or must settle by issuing its own shares. SFAS No. 150 shall be effective for financial instruments entered into or modified after May 31, 2003 and otherwise shall be effective at the beginning of the first interim period beginning after June 15, 2003.

#### BUSINESS

#### Overview

<R>

We are engaged in the business of developing and commercializing biomedical and pharmaceutical technologies. We aim to acquire proprietary rights to these technologies by licensing or otherwise acquiring an ownership interest, funding their research and development and eventually bringing the technologies to market. We do not have any drugs or other products available for sale, but we are currently researching and developing two biomedical technologies:

</R>

- Oleoyl-estrone, an orally administered hormone attached to a fatty-acid that has been shown to cause significant weight loss in preclinical animal studies regardless of dietary modifications; and
- Lingual spray propofol, a proprietary lingual spray technology to deliver propofol for pre-procedural sedation prior to diagnostic, therapeutic or endoscopic procedures.

Although we are primarily focused on developing these technologies, we continue to seek to acquire proprietary rights to other biomedical and pharmaceutical technologies, by licensing or acquiring an ownership interest, funding their research and development and bringing the technologies to market.

#### <R>

Our company resulted from the February 21, 2003 reverse merger between Atlantic Technology Ventures, Inc., which was incorporated under Delaware law on May 18, 1993, and privately-held Manhattan Research Development, Inc., incorporated under Delaware law on August 6, 2001. In connection with the merger, the former stockholders of Manhattan Research received a number of shares of Atlantic's common stock so that following the merger they collectively owned 80 percent of Atlantic's outstanding shares. Upon completion of the merger, Atlantic changed its name to "Manhattan Pharmaceuticals, Inc." and thereafter adopted the business of Manhattan Research Development.

## Oleoyl-estrone

#### <R>

We acquired the rights to develop and commercialize oleoyl-estrone, a hormone modified by an attachment to a fatty acid, pursuant to a February 2002 license agreement with Oleoylestrone Developments, SL, a Spanish corporation. Oleoyl-estrone is an orally administered small molecule that has been shown to cause significant weight loss in preclinical animal studies regardless of dietary modifications. We believe that oleoyl-estrone causes weight loss in two ways. First, the scientific community believes that weight loss is regulated by a part of the hypothalamus, located in the brain, called the ponderostat. It is believed that the ponderostat regulates the body s weight in a manner similar to the way in which a thermostat regulates a room s temperature. Preclinical studies suggest that oleoyl-estrone resets the ponderostat, telling the body that a lower weight is normal. We believe that this signal then decreases appetite, which leads to weight loss that may be maintained even after oleoyl-estrone treatment is discontinued. Second, fat cells that have been treated with oleoyl-estrone appear to shrink in size, indicating a local effect of oleoyl-estrone acting directly on the cells. The apparent dual effect of oleoyl-estrone leads us to believe that the drug has the potential to cause weight loss in a variety of obese and overweight patients.

Oleoyl-estrone was initially developed by researchers at the University of Barcelona (UB) in Spain. Throughout a decade of research, scientists of the Nitrogen-Obesity Research Group at UB noted that hormones that effect metabolism play a significant role in body weight regulation. At the same time, the obesity research community suggested that weight is regulated by the ponderostat, a central mechanism in the hypothalamus of the brain believed to set the point of ideal weight. Researchers at UB believe that a hormone controls the ponderostat, raising or lowering body weight by changing the central set point for the entire body.

#### <R>

After examining the available work related to estrogens and changes in body weight and body fat percentage (such as during pregnancy), researchers at UB noted that the estrogen-like hormone, estrone, was elevated in the blood of both obese men and women. Initially thought to be a simple estrogen, UB researchers noticed that although estrone levels were elevated, very few obese men manifest the effects of elevated estrogen levels. Further testing revealed that oleoyl-estrone was the main form of estrone that existed in obese patients. The researchers suggested that when cells become filled with fat they produce oleoyl-estrone, signaling the brain to lose weight. They further suggested that fat cells in obese people do not produce sufficiently high levels of oleoyl-estrone to signal the ponderostat to suppress appetite and cause weight loss. Based on this concept, investigators at UB believed that they could induce weight loss by increasing levels of oleoyl-estrone in obese individuals. When oleoyl-estrone was given to rats, the rats lost weight in a dose-dependent manner, supporting the idea that oleoyl-estrone is a primary weight loss signal produced by fat cells. At the doses employed, no side effects were observed in the rats and, in female rats, uterine size remained unchanged, indicating that oleoyl-estrone did not act as an estrogen.

During the first quarter of 2003, we contracted and successfully completed reference batch manufacture of oleoyl-estrone. This enabled us to further refine the manufacturing and chemical analysis process, and to allocate a portion of this purified drug substance for formulation studies.

#### **Lingual Spray Propofol**

On April 4, 2003, we entered into a License and Development Agreement (the Propofol License ) with NovaDel Pharma Inc. (NovaDel) for the worldwide, exclusive rights to NovaDel s proprietary lingual spray technology to deliver propofol for preprocedural sedation prior to diagnostic, therapeutic or endoscopic procedures.

#### <R>

Propofol is currently delivered in an oily emulsion for intravenous infusion for induction and maintenance of general anesthesia or monitored anesthesia care in operating rooms, or deep sedation in intensive care units. Sales of Midazolam, a currently prescribed sedative, were reported to be in excess of \$536 million annually in 1999. Propofol has previously not been available for dosing via a convenient route of administration for office-based and other ambulatory uses. Accordingly, we have filed a patent application for this new method of use. Other patent applications are being prepared related to our non-oily, novel formulation.

We believe that delivering propofol via this proprietary delivery system provides many advantages over currently formulated sedatives. In addition to the convenience and ease of administration, the lingual spray route will eliminate delayed onset and poor coordination of timing associated with oral sedative administration, and allow for rapid clinical responses typical of intravenous delivery (i.e. less than 5 minutes). Lingual spray propofol is intended to allow patients to tolerate unpleasant procedures by relieving anxiety and producing a pleasant, short-term amnesia. Particularly in children and adults unable to cooperate, mild sedation expedites the conduct of numerous ambulatory procedures that are not particularly painful, but which require the patient to remain still for the best technical result.

Novadel s delivery systems (both patented and patent-pending) are lingual sprays, enabling drug absorption through the oral mucosa and more rapid absorption into the bloodstream than presently available oral delivery systems. NovaDel refers to its delivery system as Immediate-Immediate Release (I2RTM) because its delivery system is designed to provide therapeutic benefits within minutes of administration. We are working with NovaDel to develop, manufacture and commercialize the licensed product, having jointly announced commencement of a development program for lingual spray propofol in June 2003. Initial formulation work has commenced and, while there can be no assurance, we anticipate filing an Investigational New Drug Application (IND) in the second half of 2004 and commencing human clinical trials shortly thereafter.

</R>

#### **Market and Competition**

According to estimates, the market for prescription anti-obesity drugs is approximately \$10 billion, or equal to that of diabetes. It is estimated that 61 percent of Americans are overweight and that 26 percent are obese. According to the National Institute of Health's estimate, direct costs for the treatment of obesity in 1988 were in excess of \$45 billion and accounted for nearly 8 percent of the total national cost of health care in the United States. By 1999, direct costs for the treatment of obesity had reached \$102.2 billion dollars. Meridia® and Xenical®, two currently approved anti-obesity medications, together accounted for approximately \$800 million in sales in 2001. We believe that the disease currently lacks a treatment that is safe and effective for most patient groups, and that oleoyl-estrone has the potential to meet the needs of this market.

To date, Midazolam (now a generic), which is delivered both intravenously and orally, has dominated the preprocedural sedation market, posting sales of \$536 million in 1999. However, serious adverse events are reported in midazolam s package insert, including respiratory depression, airway obstruction, oxygen desaturation, apnea and even respiratory arrest. In contrast, at the doses being developed by us, we believe that Propofol Lingual Spray may offer a safer, noninvasively administered alternative to midazolam. Propofol s rapid onset profile will allow clinicians to more accurately time its peak effects during procedures, as well as to determine the precise concentration needed for desired levels of sedation.

Competition in the pharmaceutical industry, and the anti-obesity drug market in particular, is intensely competitive. In addition to Abbott Laboratories, Inc. and Roche Holdings AG, the makers of Meridia® and Xenical,® respectively, some of the largest drug companies in the world have anti-obesity drugs currently in development, including GlaxoSmithKline PLC, Johnson & Johnson, Inc., Bristol-Myers Squibb Company, Regeneron Pharmaceutical, Inc., Phytopharm, PLC, Amgen, Inc. These companies are all substantially larger and more established than we are and have significantly greater financial and other resources than we do.

#### **Intellectual Property and License Agreements**

Our goal is to obtain, maintain and enforce patent protection for our products, formulations, processes, methods and other proprietary technologies, preserve our trade secrets, and operate without infringing on the proprietary rights of other parties, both in the United States and in other countries. Our policy is to actively seek to obtain, where appropriate, the broadest intellectual property protection possible for our product candidates, proprietary information and proprietary technology through a combination of contractual arrangements and patents, both in the U.S. and elsewhere in the world.

We also depend upon the skills, knowledge and experience of our scientific and technical personnel, as well as that of our advisors, consultants and other contractors, none of which is patentable. To help protect our proprietary know-how which is not patentable, and for inventions for which patents may be difficult to enforce, we rely on trade secret protection and confidentiality agreements to protect our interests. To this end, we require all employees, consultants, advisors and other contractors to enter into confidentiality agreements which prohibit the disclosure of confidential information and, where applicable, require disclosure and assignment to us of the ideas, developments, discoveries and inventions important to our business.

#### Oleoyl-estrone License Agreement

<R>

We currently have worldwide, exclusive license rights to the U.S. and foreign patents and patent applications regarding the use of oleoyl-estrone for the treatment of human disease:

- 1. US Patent No. 5,798,348 entitled "Fatty-acid monesters of estrogens for the treatment of obesity and/or overweight." M. Alemany, Inventor. Application filed, October 30, 1996. Patent issued August 25, 1998. This patent expires on August 25, 2018.
- 2. European Patent No. 771.817 entitled "Fatty-acid monoesters of estrogens for the treatment of obesity and/or overweight." M. Alemany, Inventor. Application filed, October 28, 1996. Patent issued May 7, 1997. This patent expires on May 7, 2017.
- 3. Patent Cooperation Treaty and Spanish Patent Application No. ES 200100785 entitled "Fatty-acid monoesters of estrogens acting as anti-diabetic and hypolipidemia agents." M. Alemany Lamana, Francisco Javier Remesar Betiloch, and Jose Antonio Fernandez Lopez, Inventors. Application filed March 28, 2001.

<R>

The U.S. and European patents have numerous, detailed, and specific claims for both the composition of oleoyl-estrone, and its method of use for weight loss. Our rights to these patents are subject to the terms of a February 2002 license agreement between us and Oleoylestrone Developments. The license agreement provides us with an exclusive, worldwide right to the intellectual property covered by the license agreement, including the right to grant sublicenses. Our success in developing oleoyl-estrone depends on our ability to maintain and enforce the patents relating to oleoyle-estrone.

In consideration for the license, we paid an initial license fee of \$175,000. The license agreement provides for further cash payments of \$9,250,000 in the aggregate, payable as follows: \$250,000 payable upon treatment of the first patient in a Phase I clinical trial under an IND sponsored by us; \$250,000 upon treatment of the first patient in a Phase II clinical trial; \$750,000 upon the first successful completion of a Phase II clinical trial; \$2,000,000 upon the first successful completion of a Phase III clinical trial; and \$6,000,000 upon the first final approval of a New Drug Application ( NDA ) for oleoyl-estrone by the FDA. The license agreement does not require us to make any royalty payments.

Subject to earlier termination as described below, the term of the license expires on the last to expire patent right licensed under the agreement, which is currently August 2018. Oleoylestrone Developments has the right to terminate the license agreement sooner, subject to certain requirements to provide us advance notice, in the event we become bankrupt or similar proceedings are initiated, fail to make the required milestone payments required under the agreement or otherwise materially breach the license agreement. We have the right to terminate the license agreement for any reason upon written notice.

<R>

Propofol License Agreement

</R>

Pursuant to the NovaDel license agreement, we have an exclusive, worldwide license to NovaDel's proprietary lingual spray technology to deliver propofol for preprocedural sedation prior to diagnostic, therapeutic or endoscopic procedures. Our rights under the NovaDel License include license rights to the following patents held by NovaDel:

- 1. U.S. Patent No. 5,955,098, entitled "Buccal Non Polar Spray or Capsule." H.A. Dugger, III, Inventor. Application filed April 12, 1996. Patent issued September 21, 1999. This patent expires September 21, 2019.
- 2. U.S. Patent No. 6,110,486, entitled "Buccal Polar Spray or Capsule." H.A. Dugger, III, Inventor. Application filed November 25, 1998. Patent issued August 29, 2000. This patent expires August 29, 2020.
- 3. European Patent No. 0904055 entitled "Buccal, Non-Polar Spray or Capsule." H.A. Dugger, III, Inventor. Application filed, February 21, 1997. Patent issued April 16, 2003. This patent expires April 16, 2023.

These patents have numerous, detailed, and specific claims relating to the formulation for lingual spray applications and its method of use. We have the right to use the technology in connection with one application delivering propofol. Our success in developing lingual spray propofol depends substantially on the maintenance and enforcement of NovaDel s patents covering its proprietary spray technology.

In consideration for our rights under the NovaDel license agreement, we paid NovaDel an initial license fee of \$500,000 upon the completion of our \$10 million private placement of Series A Convertible Preferred Stock in November 2003. In addition, the license agreement requires us to make certain milestone payments as follows: \$1,000,000 payable following the date that the first IND for lingual spray propofol is accepted for review by the FDA; \$1,000,000 following the date that the first European Marketing Application is accepted for review by any European Union country; \$2,000,000 following the date when the first filed NDA for lingual spray propofol is approved by the FDA; \$2,000,000 following the date when the first filed European Marketing Application for lingual spray propofol is approved by a European Union country; \$1,000,000 following the date on which an application for commercial approval of lingual spray propofol is approved by the appropriate regulatory authority in each of Australia, Canada, Japan and South Africa; and \$50,000 following the date on which an application for commercial approval for lingual spray propofol is approved in any other country (other than the U.S. or a member of the European Union). In addition, we are obligated to pay NovaDel an annual royalty based on a fixed rate of net sales of licensed products, or if greater, the annual royalty is based on our net profits from the sale of licensed products at a rate that is twice the net sales rate.

Subject to certain requirements to provide us with notice and an opportunity to cure, NovaDel may terminate the license agreement in the event we (1) become subject to a bankruptcy or similar proceeding that is not dismissed within 60 days, (2) default in our obligation to make a required payment under the license agreement, or (3) otherwise materially breach the license agreement. The license agreement also provided that NovaDel could terminate the license agreement in the event we did not raise \$5 million in financing on or before March 31, 2004; however, we satisfied that condition in November 2003 in connection with the \$10 million private placement of our Series A Convertible Preferred Stock. We may terminate the license agreement for any reason upon 90 days notice to NovaDel.

#### Manufacturing

We do not have any manufacturing capabilities. We have been in contact with several contract Good Manufacturing Process, or GMP, manufacturers for the supply of both oleoyl-estrone and lingual spray propofol that will be necessary to conduct Phase I human clinical trials. A method has been identified for synthesizing oleoyl-estrone, and can be done through simple reactions that produce the substance at above 99 percent purity. We believe that the production of oleoyl-estrone will involve one contract manufacturer for clinical trials. Bids are being received from multiple providers, so that provider redundancy can be maintained during product launch.

#### **Government Regulation**

Regulation by government authorities in the United States and foreign countries is a significant factor in the research, development, manufacture, and marketing of oleoyl-estrone and lingual spray propofol. Oleoyl-estrone and any future product candidate will require regulatory approval before they can be commercialized. In particular, human therapeutic products are subject to rigorous preclinical and clinical trials and other premarket approval requirements by the FDA and foreign authorities. Many aspects of the structure and substance of the FDA and foreign pharmaceutical regulatory practices have been reformed during recent years, and continued reform is under consideration in a number of forums. The ultimate outcome and impact of such reforms and potential reforms cannot be reasonably predicted.

Clinical trials are conducted in accordance with certain standards under protocols that detail the objectives of the study, the parameters to be used to monitor safety, and the efficacy criteria to be evaluated. Each protocol must be submitted to the FDA. The phases of clinical studies may overlap. The designation of a clinical trial as being of a particular phase is not necessarily indicative that such a trial will be sufficient to satisfy the parameters of a particular phase, and a clinical trial may contain elements of more than one phase notwithstanding the designation of the trial as being of a particular phase. We cannot assure you that the results of preclinical studies or early stage clinical trials will predict long-term safety or efficacy of our compounds when they are tested or used more broadly in humans. Various federal and state statutes and regulations also govern or influence the research, manufacture, safety, labeling, storage, record keeping, marketing, transport, or other aspects of such products. The lengthy process of seeking these approvals and the compliance with applicable statutes and regulations require the expenditure of substantial resources. Any failure by us or our any future collaborators or licensees to obtain, or any delay in obtaining, regulatory approvals could adversely affect the marketing of our product candidates and any other products and our ability to receive product or royalty revenue.

#### **Employees**

We currently have 4 employees: a president & chief executive officer, a chief financial officer & chief operating officer, a manager of clinical development and an administrative assistant.

#### **Properties**

<R>

Our executive offices are located at 787 Seventh Avenue, 48th Floor, New York, New York 10019. We currently occupy this space pursuant to an oral understanding under which we pay rent of approximately \$6,400 per month to Paramount BioCapital, Inc. until we can find suitable space elsewhere in New York City.

</R>

We believe that our existing facilities are adequate to meet our current requirements. We do not own any real property.

#### **Legal Matters**

We are not a party to any material litigation and are not aware of any threatened litigation that would have a material adverse effect on our business.

<R>

#### MANAGEMENT

#### **Directors and Executive Officers**

Name	Age	Position
Leonard Firestone, M.D.	52	President and Chief Executive Officer and Director
Nicholas J. Rossettos	38	Chief Financial Officer, Chief Operating Officer and Secretary
Joshua Kazam	27	Director
Michael Weiser, M.D., Ph.D.	41	Director
Joan Pons Gimbert	54	Director
David M. Tanen	32	Director

Leonard Firestone, M.D., has been President, Chief Executive Officer and a director of our company since completion of the merger transaction with Manhattan Research Development in February 2003. Prior to the merger, Dr. Firestone served as president and chief executive officer of Manhattan Research Development since January 2003. From 2001 until he joined Manhattan Research Development, Dr. Firestone served as chief executive officer, director, and chief medical officer of Innovative Drug Delivery Systems, Inc., a privately-held, specialty pharmaceutical development company focused on pain relievers. Dr. Firestone previously was chief executive officer and chairman of University Anesthesiology and Critical Care Medicine Foundation, Inc., one of America's largest clinical practice management companies, from 1996 to 2001, as well as Chair of that Foundation's Pension Trustees from 1996 to 2001. He was awarded the endowed, University Professorship in his specialty at the University of Pittsburgh, and also held faculty appointments at Harvard Medical School (Massachusetts General Hospital), and Yale School of Medicine. Dr. Firestone received an M.D. from Yale University, where he also was a resident and clinical Fellow, and remains certified by his specialty Board. Dr. Firestone is a trained pharmacologist as well as clinician, having served as a National Institutes of Health (NIH) Postdoctoral Fellow at Harvard University, and has held prestigious NIH Principal Investigatorships consecutively from 1985 2001 and been a member of numerous NIH review committees and panels.

Nicholas J. Rossettos has been our Chief Financial Officer and Treasurer since April 2000 and our Chief Operating Officer since February 2003. From February 1999 until joining our company, Mr. Rossettos was Manager of Finance for Centerwatch, a pharmaceutical trade publisher headquartered in Boston, Massachusetts, that is a wholly owned subsidiary of Thomson Corporation of Toronto, Canada. Prior to that, from 1994, he was Director of Finance and Administration for EnviroBusiness, Inc., an environmental and technical management-consulting firm headquartered in Cambridge, Massachusetts. Mr. Rossettos is a certified public accountant and holds an M.S. in Accounting and M.B.A. from Northeastern University.

<R>

**Joshua Kazam** has been a director of our company since the completion of our merger transaction with Manhattan Research Development, Inc. in February 2003. He served as a director of Manhattan Research Development since December 2001. Since 2001, Mr. Kazam has been the Director of Investment for the Orion Biomedical Fund, a New York based private equity fund focused on biotechnology investments. Mr. Kazam holds a Bachelor s degree from the Wharton School of the University of Pennsylvania.

Michael Weiser, M.D., Ph.D., has been a director of our company since the completion of our merger transaction with Manhattan Research Development, Inc. in February 2003. He served as a director of Manhattan Research Development since December 2001 and as its Chief Medical Officer from its inception until August 2001. Dr. Weiser is currently also the Director of Research of Paramount BioCapital Asset Management. Dr. Weiser is also a member of Orion Biomedical GP, LLC, and serves on the board of directors of several privately held companies. Dr. Weiser also serves as a director of Chiral Quest, Inc. (OTCBB: CQST) since February 2003. Dr. Weiser received an M.D. from New York University School of Medicine and a Ph.D. in Molecular Neurobiology from Cornell University Medical College. Dr. Weiser completed a Postdoctoral Fellowship in the Department of Physiology and Neuroscience at New York University School of Medicine and performed his post-graduate medical training in the Department of Obstetrics and Gynecology and Primary Care at New York University Medical Center.

</R>

<R>

Joan Pons Gimbert has been a director of our company since February 21, 2003, the date of our merger with Manhattan Research Development. Prior to the merger, he served as a director of Manhattan Research Development from 2002. Since 2002, Mr. Pons has served chief executive officer of Oleoyl-Estrone Developments S.L., a spin-off of the University of Barcelona. Pursuant to a January 2002 license agreement, we hold an exclusive worldwide license to several patents and patent applications relating to oleoyl-estrone, which are owned by Oleoyl-Estrone Developments. From 1999 until joining Oleoyl-Estrone Developments, Mr. Pons has served as Director of Franchising of Pans & Company, a fast-food company. From 1972 until 1999, Mr. Pons was employed in various finance and sales capacities by Gallina Blanca Purina S.A., a joint venture between St. Louis, Missouri based Ralston Purina Co. and Spanish based Agrolimen S.A., most recently serving as its National Sales & Marketing Director.

**David M. Tanen** has been a director of our company since January 2002. Since 1996, Mr. Tanen has served as an associate director of Paramount Capital, where he has been involved in the founding of a number of biotechnology start-up companies. Since February 2003, Mr. Tanen has also served as a director of Chiral Quest, Inc. (OTC: CQST) and he also serves as an officer or director of several other privately held development-stage biotechnology companies. Mr. Tanen holds a law degree from Fordham University School of Law.

<R>

There are no family relationships among our executive officers or directors.

</R>

## **Compensation of Executive Officers**

The following table sets forth, for the last three fiscal years, the compensation earned for services rendered in all capacities by our chief executive officer and the other highest-paid executive officers serving as such at the end of 2003 whose compensation for that fiscal year was in excess of \$100,000. The individuals named in the table will be hereinafter referred to as the Named Officers. No other executive officer of Manhattan received compensation in excess of \$100,000 during fiscal year 2003.

#### Summary Compensation Table

		Anr	Annual Compensation			All Other Compensation (\$)
Name and Principal Position	Year	Salary(\$)	Bonus(\$)	Other Annual Compensation (\$)		
Leonard Firestone (1)	2003	250,000	200,000	0	584,060	0
Chief Executive Officer and President	2002					
	2001					
Nicholas J. Rossettos	2003	142,788	25,000	22,397(2)	292,030	
Chief Operating Officer, Chief Financial	2002	107,645	25,000	10,000 (3)	55,000	0
Officer,Treasurer & Secretary	2001	125,000	25,000	10,000 (3)	10,000	0

- (1) Dr. Firestone became chief executive officer of Manhattan Research Development, Inc. in January 2003 and, following the merger with Atlantic Technology Ventures, Inc. on February 21, 2003, he was appointed chief executive officer of our company. The above table reflects Dr. Firestone s combined compensation received from Manhattan Research Development and our company during fiscal 2003.
- (2) Represents salary deferred from the prior fiscal year and prior to February 24, 2003.
- (3) Represents matching contributions by us pursuant to our company s SAR-SEP retirement plan.

## **Options and Stock Appreciation Rights**

The following table contains information concerning the grant of stock options under our stock option plans and otherwise to the executive officers identified below during the 2003 fiscal year. No stock appreciation rights were granted in 2003.

## Option Grants in Last Fiscal Year (Individual Grants)

Name	Number of Securities Underlying Options Granted			Expiration Date
Dr. Firestone	584,600	67	0.40	2/24/2013
Mr. Rossettos	292,030 <sup>(2)</sup>	33	0.40	2/24/2013

(1) Exercise price is based on the closing sale price of our common stock on the last trading day preceding the grant date.

(2) Option vests 50 percent on February 24, 2004 and 50 percent on February 24, 2005.

#### **Option Exercise and Holdings**

The following table provides information with respect to the executive officers named below concerning the exercisability of options during the 2003 fiscal year and unexercisable options held as of the end of the 2003 fiscal year. No stock appreciation rights were exercised during the 2003 fiscal year, and no stock appreciation rights were outstanding at the end of that fiscal year.

## Aggregated Option Exercises in Last Fiscal Year and Fiscal Year-End Option Values

Name	Shares Acquired on Exercise	Value Realized	Exercisable	Unexercisable	Exercisable	Unexercisable
Dr. Firestone	0		584,600	0	689,828	0
Mr. Rossettos	0		208,515	158,515	192,573	176,423

Equal to the fair market value of the purchased shares at the time of the option exercise over the exercise price paid for those shares.

### **Long Term Incentive Plan Awards**

No long term incentive plan awards were made to any of our executive officers during the last fiscal year.

#### **Compensation of Directors**

<R>

Non-employee directors are eligible to participate in an automatic stock option grant program pursuant to the 2003 stock option plan. Non-employee directors are granted an option for 50,000 shares of common stock upon their initial election or appointment to the board and an option for 25,000 shares of common stock annually thereafter. During 2003 our board members did not receive any cash compensation for their services as directors, although directors are reimbursed for reasonable expenses incurred in connection with attending meetings of the board and of committees of the board.

</R>

<sup>(2)</sup> Based on the fair market value of our common stock on December 31, 2003 of \$1.58 per share, the closing sales price per share on that date on the OTC Bulletin Board.

#### **Employment Agreements**

#### Leonard Firestone, M.D.

<R>

Dr. Firestone's employment with us is governed by an employment agreement dated January 2, 2004. Under the terms of his employment agreement, Dr. Firestone is entitled to a base salary of \$325,000 per year and a guaranteed bonus of \$75,000 payable on each anniversary of the employment agreement so long as Dr. Firestone remains employed by us, and up to an additional \$200,000 upon the achievement of certain performance related milestones. In addition, Dr. Firestone is eligible to receive a discretionary bonus in an amount up to his base salary, as determined by the board of directors in its discretion. We also agreed to grant to Dr. Firestone options to purchase an additional 600,000 shares of our common stock under our 2003 Stock Option Plan, which option will vest in its entirety on the first anniversary of his employment agreement. The employment agreement provides for a 1-year term, which may be extended by the parties for additional 1-year periods.

In the event we terminate Dr. Firestone's employment upon a "change of control" (as defined in the employment agreement) or for a reason other than for cause or as a result of disability, we are required to continue to pay to Dr. Firestone his base salary for a period of one year from the termination date, provided that our obligation to continue paying his base salary will be reduced by amounts Dr. Firestone earns from other employment during the 1-year period.

#### Nicholas J. Rossettos

Mr. Rossettos employment with us is pursuant to a February 2003 employment agreement. This agreement has a two-year term ending on February 21, 2005, which may be extended for additional one (1) year periods thereafter. Under the agreement, Mr. Rossettos is entitled to an annual salary of \$150,000 in addition to health, disability insurance and other benefits. Pursuant to his employment agreement, on February 24, 2003, Mr. Rossettos was granted an option to purchase an aggregate of 292,030 shares of common stock at a price of \$0.40 per share. The option vests in two equal installments on each of February 24, 2004 and February 24, 2005. Mr. Rossettos and his dependents are eligible to receive paid medical and long term disability insurance and such other health benefits as we make available to other senior officers and directors. Mr. Rossettos reports to the Chief Executive Officer and President.

#### <R>

In the event we terminate Mr. Rosettos' employment upon a "change of control" (as defined in the employment agreement), we have agreed to continue paying his base salary for a period of six months. In the event we terminate Mr. Rossettos' employment other than upon a change of control or for a reason other than cause or as a result of a disability, we are required to continue paying his base salary until the first anniversary of the termination or the remaining term of the employment agreement, which ever is less, provided that our obligation will be reduced by amounts earned by Mr. Rossettos from other employment during such period.

#### Joshua Kazam

Mr. Kazam provides services to our company pursuant to a consulting agreement dated March 1, 2003. The consulting agreement provides that Mr. Kazam will render services to us in connection with corporate financing activities and preparation of grant applications that we may from time to time need. We are required to pay to Mr. Kazam \$4,167 per month during the term of the consulting agreement. The consulting agreement provides for a term of one year, which may be extended for 30 day periods thereafter. The consulting agreement provided for an initial one year term and is now operating on a month to month basis. Either we or Mr. Kazam may terminate the agreement upon 30 days notice.

## Michael Weiser, M.D., Ph.D.

Dr. Weiser provides services to our company pursuant to a consulting agreement dated March 1, 2003. The consulting agreement provides that Dr. Weiser will provide scientific advisory services to us in the areas of obesity and drug delivery. We are required to pay to Dr. Weiser \$6,250 per month during the term of the consulting agreement. The consulting agreement provides for a term of one year, which may be extended for 30 day periods thereafter. The consulting agreement provided for an initial one year term and is now operating on a month to month basis. Either we or Dr. Weiser may terminate the agreement upon 30 days notice.

### SECURITY OWNERSHIP OF CERTAIN BENEFICIAL OWNERS AND MANAGEMENT

<R>

The following table sets forth certain information regarding beneficial ownership of the our common stock as of June 4, 2004, by (i) each person known by us to be the beneficial owner of more than 5 percent of the outstanding common stock, (ii) each director, (iii) each executive officer, and (iv) all executive officers and directors as a group. The number of shares beneficially owned is determined under rules promulgated by the SEC, and the information is not necessarily indicative of beneficial ownership for any other purpose. Under those rules, beneficial ownership includes any shares as to which the individual has sole or shared voting power or investment power and also any shares which the individual has the right to acquire within 60 days of the date hereof, through the exercise or conversion of any stock option, convertible security, warrant or other right. Including those shares in the tables does not, however, constitute an admission that the named stockholder is a direct or indirect beneficial owner of those shares. Unless otherwise indicated, each person or entity named in the table has sole voting power and investment power (or shares that power with that person s spouse) with respect to all shares of capital stock listed as owned by that person or entity. Unless otherwise indicated, the address of each of the following persons is 787 Seventh Avenue, 48th Floor, New York, New York 10019.

Classia

Name	Shares Beneficially Owned	Percent of Class
Leonard Firestone(1)	584,060	2.1
Nicholas J. Rossettos(2)	258,650	*
Joshua Kazam(3)	329,198	1.2
Michael Weiser(3)	1,485,216	5.5
Joan Pons Gimbert(4)	3,982,037	14.9
David M. Tanen(5)	405,980	1.5
All directors and officers as a group(6)	7,045,141	25.3
Lindsay A. Rosenwald(7)	2,957,261	10.8
Oleoylestrone Developments, SL(8) Josep Samitier 1-5, Barcelona Science Park 08028 Barcelona Spain	3,957,037	14.8
Jay Lobell(9) 365 West End Avenue New York, NY 10024	4,078,890	15.1
Atlas Fund, LLC (10) 181 West Madison, Suite 3600		
Chicago, IL 60602	1,818,182	6.8

<sup>\*</sup> Less than 1.0%

<sup>(1)</sup> Includes 584,060 shares issuable upon the exercise (at a price of \$0.40 per share) of a vested option.

<sup>(2)</sup> Includes shares issuable upon the exercise of options that are currently exercisable or will be exercisable within 60 days: (i) 10,000 shares issuable at an exercise price of \$20.94 per share; (ii) 10,000 shares issuable at an exercise price of \$4.375 per share; (iii) 17,500 shares issuable at an exercise price of \$1.25 per share; (iv) 25,000 shares issuable at an exercise price of \$1.00 per share; (v) 146,150 shares issuable at an exercise price of \$0.40 per share; and (vi) 50,000 shares issuable at an exercise price of \$1.65 per share.

<sup>(3)</sup> Includes 25,000 shares issuable upon the exercise (at a price of \$1.65 per share) of an option.

<R>

- (4) Includes 3,957,037 shares held by Oleoylestrone Developments, SL, of which Mr. Pons is chief executive officer, and 25,000 shares issuable upon the exercise (at a price of \$1.65 per share) of an option. Mr. Pons has investment and voting power over the shares held by Oleoylestrone Developments, SL.
- (5) Includes shares issuable upon the exercise of options that are currently exercisable, or will be exercisable within 60 days: (i) 12,000 shares issuable at an exercise price of \$1.25 per share; (ii) 400 shares issuable at an exercise price of \$0.40 per share; and (iii) 25,000 shares issuable at an exercise price of \$1.65 per share.
- (6) Includes 955,110 shares issuance upon exercise of options and warrants.
- (7) Includes 220,855 shares of common stock issuable upon conversion of 24,294 shares of Series A Convertible Preferred Stock held by Dr. Rosenwald, and 516,885 shares issuable upon the exercise of warrants. Dr. Rosenwald is also the Chairman of BioParamount Capital, Inc. Dr. Weiser and Messrs. Kazam and Tanen are employed by BioParamount Capital, Inc. or one of its affiliates
- (8) Mr. Pons is the chief executive officer of Oleoylestrone Developments, SL and has investment and voting power over the shares held by that company.
- (9) Includes 88,345 shares of common stock issuable upon conversion of 9,718 shares of Series A Convertible Preferred Stock held by Mr. Lobell. Also includes 3,788,441 shares of common stock held by eight separate trusts with respect to which Mr. Lobell is either trustee or manager and in either case has investment and voting power, including 220,855 shares of common stock issuable upon conversion of 24,294 shares of Series A Convertible Preferred Stock.
- (10) Based on a Schedule 13G filed January 20, 2004. According to the Schedule 13G, Mr. Dmitry Balyasny owns 65% of the outstanding equity of Balyasny Asset Management, LLC, which owns 100% of Atlas Fund, LLC, and has the sole investment and voting power with respect to the shares.

</R>

#### CERTAIN RELATIONSHIPS AND RELATED TRANSACTIONS

### Oleoylestrone Developments, SL

Pursuant to the terms of a license agreement dated February 15, 2002 by and between Manhattan Research Development, Inc., our wholly owned subsidiary, and Oleoylestrone Developments, SL, we have an exclusive, worldwide license to U.S. and foreign patents and patent applications relating to certain technologies. Although we are not obligated to pay royalties to Oleoylestrone Developments, the license agreement requires us to make certain performance-based milestone payments. See Business Intellectual Property. As a result of our acquisition of Manhattan Research Development in February 2003, Oleoylestrone Developments owns approximately 16 percent of our outstanding common stock. Additionally, Mr. Pons, a member of our board of directors, is chief executive officer of Oleoylestrone Developments. We believe that our agreement with Oleoylestrone Developments was made on terms no less favorable to us than could have been obtained from unaffiliated third parties.

## Paramount BioCapital, Inc.

Three members of our board of directors, Joshua Kazam, David Tanen and Michael Weiser, are also employees of Paramount BioCapital, Inc. or one of its affiliates. The sole shareholder of Paramount BioCapital, Inc. is Lindsay A. Rosenwald, M.D. Dr. Rosenwald beneficially owns approximately 11 percent of our common stock. In November 2003, we paid to Paramount BioCapital approximately \$460,000 as commissions earned in consideration for placement agent services rendered in connection with the private placement of our Series A Convertible Preferred Stock, which amount represented 7 percent of the shares sold by Paramount BioCapital in the offering. In addition, in January 2004, we paid approximately \$260,000 as commissions earned in consideration for placement agent services rendered by Paramount BioCapital in connection with a private placement of our common stock, which amount represented 7 percent of the shares sold by Paramount BioCapital in the private placement. In connection with both private placements and as a result of their employment with Paramount BioCapital, Mr. Kazam and Dr. Weiser were allocated 5-year placement agent warrants to purchase 60,174 and 103,655 shares of our common stock, respectively, at a price of \$1.10 per share. We believe our engagements of Paramount BioCapital were made on terms no less favorable to us than could have been obtained from unaffiliated third parties.

In addition, Dr. Weiser and Mr. Kazam each provide consulting services to us pursuant in exchange for monthly compensation of \$6,250 and \$4,167, respectively. See Management Employment Agreements.

#### NovaDel Pharma Inc.

As discussed above, pursuant to the terms of a license agreement dated April 4, 2003 by and between us and NovaDel Pharma Inc., we have the rights to develop NovaDel s proprietary lingual spray technology to deliver propofol for preprocedural sedation. The license agreement with NovaDel requires us to make certain license and milestone payments, as well as pay royalties. See Business Lingual Spray Propofol. During 2003, we paid aggregate license fees of \$500,000 to NovaDel under the license agreement. Dr. Rosenwald, who beneficially owns approximately 11 percent of our common stock, also beneficially owns in excess of 20 percent of the common stock of NovaDel and may therefore be deemed to be an affiliate of that company. We believe our license agreement with NovaDel was made on terms no less favorable to us than could have been obtained from unaffiliated third parties.

### MARKET FOR COMMON EQUITY AND RELATED STOCKHOLDER MATTERS

#### **Market for Common Stock**

Our common stock trades on the OTC Bulletin Board under the symbol MHTT.OB. The following table lists the high and low price for our common stock (as adjusted for our 1-for-5 stock combination effected on September 25, 2003) as quoted on the OTC Bulletin Board during each quarter within the last two fiscal years, plus the first quarter of fiscal 2004:

**Price Range** 

Quarter Ended		High Low		Low
March 31, 2002	\$	1.50	\$	0.80
June 30, 2002		1.70		0.60
September 30, 2002		0.95		0.50
December 31, 2002		0.85		0.25
March 31, 2003	\$	0.85	\$	0.25
June 30, 2003		1.65		0.60
September 30, 2003		2.50		1.10
December 31, 2003		2.00		1.20
March 31, 2004	\$	2.00	\$	1.35

The quotations from the OTC Bulletin Board reflect inter-dealer prices, without retail mark-up, mark-down or commission, and may not represent actual transactions.

#### **Record Holders**

<R>

The number of holders of record of our common stock as of June 4, 2004 was 370. The number of record holders of our Series A Convertible Preferred Stock was 154 as of June 4, 2004.

</R>

#### **Dividends**

We have not paid or declared any dividends on our common stock and we do not anticipate paying dividends on our common stock for the foreseeable future.

#### **USE OF PROCEEDS**

We will not receive any proceeds from the resale of any of the shares offered by this prospectus by the selling stockholders.

## SELLING STOCKHOLDERS

<R>

The following table sets forth the number of shares of the common stock owned by the selling stockholders as of June 4, 2004, and after giving effect to this offering.

</R>

Bill McCurtain

Brapo Associates

Name	Shares beneficially owned before offering(1)	Number of outstanding shares offered by selling stockholder	Number of shares offered by selling stockholder issuable upon conversion of Series A stock <sup>(1)</sup>	Number of shares offered by selling stockholder issuable upon exercise of warrants	Percentage beneficial ownership after offering
Sha	res issued in connection	n with January 2004	4 private placement		
Atlas Fund, LLC	1,818,181	1,818,181	0	0	
MHR Capital Partners, L.P.	1,323,186	764,988	0	0	
Jacob Gottlieb	2,045,453 <sup>(2)</sup>	227,272	0	0	
Mark Rechesky	454,546	454,546	0	0	
Hillel Goldstein	14,546	14,546	0	0	
Sai Devabhaktuni	45,455	45,455	0	0	
Mark Rosenberg	9,091	9,090	0	0	
Emily Fine	18,182	18,181	0	0	
Tariq Fancy	2,728	2,728	0	0	
Luciano M. Murelli	13,650	13,650	0	0	
Paramount Capital, Inc.	925,576	0	0	326,499	
Subtotal:		3,368,637		326,499	
Shares iss	sued in connection with	Series A Preferred	Stock private place	ement	
Allied Diesel Service, Inc. Employee Profit Sharing Plan	24,290	0	24,290	0	
Alfonse M. D'Amato Defined Benefit Plan	97,180	0	97,180	0	
Andrew Grossman D/C Profit Sharing Plan	25,887	0	24,290	0	*
Anthony Argyrides	26,498	0	24,290	2,208	
Anthony Polak "S"	181,670 <sup>(3)</sup>	0	24,290	0	*
Anthony Polak IRA	181,670 <sup>(3)</sup>	0	24,290	0	*
Artero Inc.	132,500	0	58,310	0	*
Artero Profit Sharing Plan	27,900	0	24,290	0	*
Asher Family Trust	48,590	0	48,590	0	
Autobuy Inc.	24,290	0	24,290	0	
Barbara Coffee	24,290	0	24,290	0	
Barbara Scharf	24,290	0	24,290	0	

24,290

24,290

0

24,290

24,290

Edgar Filing: MANHATTAN PHARMACEUTICALS INC - Form SB-2/A

Bruce Gomberg	24,290	0	24,290	0	
Catharina Polak Trust	24,290	0	24,290	0	
Catherine Hicks	24,290	0	24,290	0	
Charles Harris	97,180	0	97,180	0	
Charles Re Profit Sharing Plan	26,287	0	24,290	0	*
Daniel Berkowitz IRA	24,790	0	24,290	0	*
David Lasco	97,180	0	97,180	0	
David Minkoff	26,498	0	24,290	2,208	
David Phipps	24,290	0	24,290	0	
David Swerdloff IRA	24,290	0	24,290	0	
Davis & Barbara Gaynes	24,290	0	24,290	0	
Dean M. Erickson '79 Irrevocable					
Trust	68,020	0	68,020	0	

Domanco Ventura Capital	24,290	0	24,290	0	
Drew Netter IRA	24,290	0	24,290	0	
Edgar & Kim Massabni	24,290	0	24,290	0	
Edward Lewitt	24,290	0	24,290	0	
Elias Sayour Foundation	25,942	0	24,290	0	*
Elizabeth Genzer Trust	24,290	0	24,290	0	
Elliot & Ronald Fatoullah	25,617	0	24,290	0	*
Emeric R. Holderith	9,720	0	9,720	0	
Equity Interest Inc.	24,290	0	24,290	0	
Far Ventures	32,893	0	24,290	0	*
Florence E. Luvera	24,290	0	24,290	0	
Frederick Polak	25,090	0	24,290	0	*
Gary Stadtmauer	24,290	0	24,290	0	
Girish C. Sham	24,290	0	24,290	0	
Harari Family LLC	24,290	0	24,290	0	
Howard Tooter	24,290	0	24,290	0	
Jack Polak	24,290	0	24,290	0	
Jerry & Lilli Weinger	97,180	0	97,180	0	
Joan Grillo	24,290	0	24,290	0	
John Gross IRA	24,885	0	24,290	0	*
Jon Rubin Trust	24,290	0	24,290	0	
Jonathan Rothchild	134,300	0	87,460	0	*
Jonathan Young IRA	48,590	0	48,590	0	
Joseph & Dorothy Papp	24,290	0	24,290	0	
Joseph Cavanagh	97,180	0	97,180	0	
Judith & Jerry Huff	9,720	0	9,720	0	
Kevin Clarke IRA	24,290	0	24,290	0	
Kim Cirelli	24,290	0	24,290	0	
Landing Wholesale Group Defined	19,440	0	19,440	0	
Larry & Rebecca Warner	11,660	0	11,660	0	
Lee Pearlmutter Trust	9,7200	0	9,720	0	
Leonard Greenbaum	35,333	0	24,290	11,043	
Leslie & Sybil Rosenberg	24,290	0	24,290	0	
Mark Engelbert	24,290	0	24,290	0	
Margrit Polak "S"	24,630	0	24,290	0	*
Mark Children's Trust	24,290	0	24,290	0	
Maura Kelly	24,290	0	24,290	0	
Michael & Lorraine Gelardi	25,290	0	24,290	0	*
Michael Berlinger	24,290	0	24,290	0	
Michael Stone	48,590	0	48,590	0	
Michele Tarica	24,290	0	24,290	0	
MRC Computer Profit Sharing Plan	24,590	0	24,290	0	*
Murray & Claire Stadtmauer	24,590	0	24,290	0	*
Nancy Lane	24,290	0	24,290	0	
Nanette Grossman	24,290	0	24,290	0	
Norton & Joan Hight	24,690	0	24,290	0	*
Paul McMillman & Susan Herzog	24,290	0	24,290	0	
Penny Chin	7,290	0	7,290	0	
Peter Guardino IRA	24,290	0	24,290	0	
	•		*		

Philip Wasserman	24,290	0	24,290	0	
41					

<r></r>					
Randall Hight	48,710	0	48,590	0	*
Richard Kent	97,180	0	97,180	0	
Richard Wallace	24,290	0	24,290	0	
RL Capital Partners	26,191	0	242,940	0	*
Robert Nash	24,290	0	24,290	0	
Robert Rosenberg	24,290	0	24,290	0	
Robert Shapiro	24,390	0	24,290	0	*
Fiserve Securities A/C/F Roger R. Marks IRA	24,687	0	24,290	0	*
Rolanda Mendelle	24,290	0	24,290	0	
Ronald Lazar	29,692	0	24,290	61,837	*
Ronald Lazar IRA	78,282	0	72,880	0	*
Royal Pool	24,290	0	24,290	0	
Scott & Charlotte Kaiden	24,290	0	24,290	0	
Sheila Fligel	24,290	0	24,290	0	
Siegfried Mangels	24,290	0	24,290	0	
Millennium Capital Investments	97,180	0	97,180	0	
Steve Roman	24,290	0	24,290	0	
Surinvest, Inc.	48,590	0	48,590	0	
Susan Zverin	24,690	0	24,290	0	*
Teddy Chasanoff	24,290	0	24,290	0	
Tim Moi	9,720	0	9,720	0	
William & Deborah Hicks	9,720	0	9,720	0	
William H. Peterson Living Trust	48,590	0	48,590	0	
William Liange	24,290	0	24,290	0	
Wolfe F. Model	24,687	0	24,290	0	*
Albert Fried, Jr.	48,590	0	48,590	0	
Alexander Pomper	48,590	0	48,590	0	
Alfred J. Sollami	53,540	0	53,450	0	
Balanced Invesment LLC	348,028	0	242,940	0	*
Benito Bucay	24,290	0	24,290	0	
Bruno Widmer	24,290	0	24,290	0	
Cooper A. McIntosh, MD	24,290	0	24,290	0	
David Jaroslawicz	97,180	0	97,180	0	
David J. Bershad	72,880	0	72,880	0	
David W. Ruttenberg	48,590	0	48,590	0	
E & M RP Trust	145,770	0	145,770	0	
Eugenia VI Venture Holdings, Ltd.	485,890	0	485,890	0	
Gary Strauss	64,140	0	64,140	0	
Hahn Family Grandchildrens Trust	48,590	0	48,590	0	
Harry & Susan Newton	99,180	0	97,180	0	*
Howard Gittis	97,180	0	97,180	0	
Isaac & Ivette Dabah 2002 Trust	97,180	0	97,180	0	
James Daly	24,290	0	24,290	0	
J. Jay Lobell	4,078,890 <sup>(4)</sup>	0	97,180	0	14.8
Jose & Magdalena Sanchez-Padilla	24,290	0	24,290	0	14.0
Joseph Hickey	97,180	0	97,180	0	
Joseph Natiello	97,180	0	97,180	0	
Joseph Vale	194,350	0	194,350	0	
Joseph Vale	194,330	0	174,330	U	

Rosenwald 2000 Family Trust	520,011	0	242,940	0	1.0
Larry & Shirley Kessel	24,290	0	24,290	0	
Lindsay A. Rosenwald, M.D. <sup>(5)</sup>	2,536,864	0	243,220	0	8.6
Marc Florin IRA	48,590	0	48,590	0	
Mario Pasquel & Begona Miranda	29,150	0	29,150	0	
Mega International Corp.	29,150	0	29,150	0	
Michael H. Schwartz Profit Sharing					
Plan	48,590	0	48,590	0	
PCC Tagi (Series K) LLC Perceptive Life Sciences Master	971,770 291,530	0	971,770 291,530	0	
Fund, Ltd	291,330	U	291,330	0	
	97,180	0	07 190	0	
Quogue Capital, LLC			97,180		
Regen Capital II	48,590	0	48,590	0	
Rene Dominguez	14,580	0	14,580	0	
Richard Molinsky	48,590	0	48,590	0	
Robert J. Leaf	48,590	0	48,590	0	*
Roberto Segovia	26,636	0	24,290	0	4
Roger & Margaret Coleman	48,590	0	48,590	0	
Roger Lipton	48,590	0	48,590	0	
Scott A. Katzmann	106,890	0	106,890	0	
Scott Whitaker	24,290	0	24,290	0	
Simon Family Trust dtd 1/21/83	24,290	0	24,290	0	
Steven M. Oliveira 1998 Charitable	48,590	0	48,590	0	
The Alfred J. Anzalone Family Limited	48,590	0	48,590	0	
Tis Prager	72,880	0	72,880	0	
Tokenhouse Trading S.P.	194,085	0	97,180	0	*
Vitel Ventures Corporation	242,890	0	242,940	0	
Winton Capital Holdings Ltd.	242,940	0	242,940	0	
Wolcot Capital, Inc.	48,590	0	48,590	0	
ZWD Investments, LLC	485,890	0	485,890	0	
David Fresne	20,320	0	0	20,320	
Kevin Cannon	17,667	0	0	17,667	
Eric Foster	2,208	0	0	2,208	
Anthony Polak	181,670 <sup>(3)</sup>	0	0	132,495	*
Isaiah Edwards	6,625	0	0	6,625	
Rod Dudley	4,417	0	0	4,417	
Robin Arias	4,417	0	0	4,417	
Tim Moi	884	0	0	884	
Daniel D Amato	20,540	0	0	20,540	
Joe Jaigobind	17,668	0	0	17,668	
Chirag Choudrey	2,208	0	0	2,208	
Joe Richman	3,268	0	0	3,268	<del>-</del>
Paramount Capital, Inc.	935,941	0	0	599,077	
Subtotal:	733,741	0	10,000,000	909,090	<del></del>
Subtotal:		U	10,000,000	909,090	

Shares issued in connection with January 2003 offering by Manhattan Research Development, Inc.

		4.50.050		4-00-	
Robert L. McEntire	174,757	158,870	0	15,887	

Stanley & Lucile Slocum	174,757	158,870	0	15,887	
Paul & Teri Salwasser	79,014	71,080	0	7,934	
Donald Halla	79,014	71,080	0	7,934	
	43				

William E. Froelich III	79,014	71,080	0	7,934	
Jean Melchior	79,014	71,080	0	7,934	
Alabama Properties LLC	79,014	71,080	0	7,934	
Fred Mancheski	79,014	71,080	0	7,934	
John O. Dunkin	79,014	71,080	0	7,934	
Louis Reif	79,014	71,080	0	7,934	
Neel B. Ackerman, Jr. & and Martha N. Ackerman	79,014	71,080	0	7,934	
Mike Pinney	79,014	71,080	0	7,934	
William & Lynette Duffel	79,014	71,080	0	7,934	
Jan Arnett	79,014	71,080	0	7,934	
The Bahr Family Limited Partnership	79,014	71,080	0	7,934	
Rauls Family Limited Partnership	524,273	476,612	0	47,661	
Richard Addeo	349,516	317,742	0	31,774	
Barry J. Lind Revocable Trust	267,136	238,306	0	28,830	
John G. Pollock	44,738	40,671	0	4,067	
Michael O Brien	43,689	39,717	0	3,972	
James Bistrow	43,689	39,717	0	3,972	
Thomas & Tasha Worden	43,689	39,717	0	3,972	
Arturo Filipe	43,689	39,717	0	3,972	
Wayne Adams	43,689	39,717	0	3,972	
Joan & Robert Johnsen	43,689	39,717	0	3,972	
Jerrold F. Rosenbaum	43,689	39,717	0	3,972	
Walter Lukens	43,689	39,717	0	3,972	
Robert Edgley	43,689	39,717	0	3,972	
David O. Lind	43,689	39,717	0	3,972	
Arno D. Hausmann	43,689	39,717	0	3,972	
Frank T. Donaldson	43,689	39,717	0	3,972	
Gat Lee	43,689	39,717	0	3,972	
Vetter Builders, Inc.	43,689	39,717	0	3,972	
Joseph P. Metz	43,689	39,717	0	3,972	
Ronald Cowan	43,689	39,717	0	3,972	
Peter & Barbara Freyburger	43,689	39,717	0	3,972	
Isaac Dweck	43,689	39,717	0	3,972	
Derek Soliday	43,689	39,717	0	3,972	
Kenneth Hornik	43,689	39,717	0	3,972	
Andrew Gamba	43,689	39,717	0	3,972	
David M. Cikanek Revocable Living Trust dtd 9/8/2000	43,689	39,717	0	3,972	
Lester Krasno	43,689	39,717	0	3,972	
Hyman Lezell Trust	43,689	39,717	0	3,972	
Ronald Bartsch	43,689	39,717	0	3,972	
JC Investments	347,868	284,320	0	63,548	
Stanley & Lynn Sides	26,213	23,830	0	2,383	
Med-Tec Investors	43,689	39,717	0	3,972	
Kevin Klier	43,689	39,717	0	3,972	
Greg Dovolis	43,689	39,717	0	3,972	
Louis Cerbone	43,689	39,717	0	3,972	
Paul Martin	69,903	63,548	0	6,355	
William S. Tyrell	43,689	39,717	0	3,972	
<b>→</b>	- ,	* *		* *	

Richard Pollak	41,942	38,129	0	3,813	
Theresa Incagnoli	27,961	25,419	0	2,542	
R.J. Burkhalter	17,476	15,887	0	1,589	
Roger & Mary Bradshaw	17,476	15,887	0	1,589	
S. Alan Lisenby	174,757	158,870	0	15,887	
David & Nancy Pudelsky	43,689	39,717	0	3,972	
Gary Strauss	55,922	50,838	0	5,084	
Michael Mullen	509,205	0	0	509,205	
Patricia Sorbara	325,304	0	0	325,304	
Michelle Markowitz	325,304	0	0	325,304	
Robert Petrozzo	142,983	0	0	142,983	
Vito Balsamo	95,322	0	0	95,322	
Michael Tripodi	39,811	0	0	39,811	
Fabio Migliacci	25,419	0	0	25,419	
Charles M. Raspa	21,842	0	0	21,842	
Kris Destefano	15,887	0	0	15,887	
Alexandra Milazzo	12,709	0	0	12,709	
Ross Insera	11,942	0	0	11,942	
Kevin Brody	11,942	0	0	11,942	
Leonard Inserra	11,942	0	0	11,942	
Ryan Reed	11,942	0	0	11,942	
Jeff Blake Woolf	11,942	0	0	11,942	
Scott Tierney	9,928	0	0	9,928	
Drew Tranchina	7,943	0	0	7,943	
Alex Elejade	7,943	0	0	7,943	
Peter Orthos	7,943	0	0	7,943	
Anthony Stephen Mundy	7,943	0	0	7,943	
Harry Mucovic	4,367	0	0	4,367	
Lawrence Helbringer	3,970	0	0	3,970	
Michael Gordon	3,492	0	0	3,492	
Subtotal:		4,223,066	0	2,100,195	

## Issuances to consultants and advisors

Stanley Heshka	25,419	0	0	25,419	
Louis Arrone	25,419	0	0	25,419	
Joseph Vaselli	25,419	0	0	25,419	
Larry Jameson	25,419	0	0	25,419	
Subtotal:		0	0	101,676	
Totals		7,591,703	10,000,000	3,437,460	



<sup>\*</sup> Less than 1%.

<sup>(1)</sup> Includes shares of common stock issuable upon the conversion of Series A stock that are issuable as payment of 5 percent dividends payable during the two-year period commencing November 5, 2003. For purposes of this table, such shares have also been included in each selling stockholder s holdings in the Shares beneficially owned before offering column.

- (2) Includes 1,818,181 shares held by Atlas Fund, LLC, of which Mr. Gottlieb has voting and investment power.
- Includes: (i) 24,290 shares issuable upon conversion of Series A Preferred Stock held in the name of Anthony Polak IRA, (ii) 24,290 shares issuable upon conversion of Series A Preferred Stock held in the name of Anthony Polak S and (iii) 132,495 shares issuable upon exercise of a warrant.
- (4) Includes 3,788,441 shares held by various trusts with respect to which Mr. Lobell is trustee or otherwise has investment or voting power, including the shares held by the Rosenwald 2000 Family Trust.
- (5) Dr. Rosenwald is the sole shareholder of Paramount BioCapital, Inc. (formerly Paramount Capital, Inc.). Joshua Kazam, David Tanen and Michael Weiser, all directors of our company, are employees of Paramount BioCapital or its affiliates.

</R>

#### PLAN OF DISTRIBUTION

We are registering the shares offered by this prospectus on behalf of the selling stockholders. The selling stockholders, which as used herein includes donees, pledgees, transferees or other successors-in-interest selling shares of common stock or interests in shares of common stock received after the date of this prospectus from a selling stockholder as a gift, pledge, partnership distribution or other transfer, may, from time to time, sell, transfer or otherwise dispose of any or all of their shares of common stock or interests in shares of common stock on any stock exchange, market or trading facility on which the shares are traded or in private transactions. These dispositions may be at fixed prices, at prevailing market prices at the time of sale, at prices related to the prevailing market price, at varying prices determined at the time of sale, or at negotiated prices.

The selling stockholders may use any one or more of the following methods when disposing of shares or interests therein:

- 1 ordinary brokerage transactions and transactions in which the broker-dealer solicits purchasers;
- I block trades in which the broker-dealer will attempt to sell the shares as agent, but may position and resell a portion of the block as principal to facilitate the transaction;
- 1 purchases by a broker-dealer as principal and resale by the broker-dealer for its account;
- an exchange distribution in accordance with the rules of the applicable exchange;
- 1 privately negotiated transactions;
- 1 short sales;
- through the writing or settlement of options or other hedging transactions, whether through an options exchange or otherwise;
- 1 broker-dealers may agree with the selling stockholders to sell a specified number of such shares at a stipulated price per share;
- 1 a combination of any such methods of sale; and
- 1 any other method permitted pursuant to applicable law.

The selling stockholders may, from time to time, pledge or grant a security interest in some or all of the shares of common stock owned by them and, if they default in the performance of their secured obligations, the pledgees or secured parties may offer and sell the shares of common stock, from time to time, under this prospectus, or under an amendment to this prospectus under Rule 424(b)(3) or other applicable provision of the Securities Act amending the list of selling stockholders to include the pledgee, transferee or other successors in interest as selling stockholders under this prospectus. The selling stockholders also may transfer the shares of common stock in other circumstances, in which case the transferees, pledgees or other successors in interest will be the selling beneficial owners for purposes of this prospectus.

In connection with the sale of our common stock or interests therein, the selling stockholders may enter into hedging transactions with broker-dealers or other financial institutions, which may in turn engage in short sales of the common stock in the course of hedging the positions they assume. The selling stockholders may also sell shares of our common stock short and deliver these securities to close out their short positions, or loan or pledge the common stock to broker-dealers that in turn may sell these securities. The selling stockholders may also enter into option or other transactions with broker-dealers or other financial institutions or the creation of one or more derivative securities which require the delivery to such broker-dealer or other financial institution of shares offered by this prospectus, which shares such broker-dealer or other financial institution may resell pursuant to this prospectus (as supplemented or amended to reflect such transaction).

The aggregate proceeds to the selling stockholders from the sale of the common stock offered by them will be the purchase price of the common stock less discounts or commissions, if any. Each of the selling stockholders reserves the right to accept and, together with their agents from time to time, to reject, in whole or in part, any proposed purchase of common stock to be made directly or through agents. We will not receive any of the proceeds from this offering. Upon any exercise of the warrants by payment of cash, however, we will receive the exercise price of the warrants.

The selling stockholders also may resell all or a portion of the shares in open market transactions in reliance upon Rule 144 under the Securities Act of 1933, provided that they meet the criteria and conform to the requirements of that rule.

The selling stockholders and any broker-dealers that act in connection with the sale of the shares offered hereby might be deemed to be underwriters—within the meaning of Section 2(11) of the Securities Act, and any commissions received by such broker-dealers and any profit on the resale of the securities sold by them while acting as principals might be deemed to be underwriting discounts or commissions under the Securities Act.

To the extent required, the shares of our common stock to be sold, the names of the selling stockholders, the respective purchase prices and public offering prices, the names of any agents, dealer or underwriter, any applicable commissions or discounts with respect to a particular offer will be set forth in an accompanying prospectus supplement or, if appropriate, a post-effective amendment to the registration statement that includes this prospectus.

In order to comply with the securities laws of some states, if applicable, the common stock may be sold in these jurisdictions only through registered or licensed brokers or dealers. In addition, in some states the common stock may not be sold unless it has been registered or qualified for sale or an exemption from registration or qualification requirements is available and is complied with.

We have advised the selling stockholders that the anti-manipulation rules of Regulation M under the Exchange Act may apply to sales of shares in the market and to the activities of the selling stockholders and their affiliates. In addition, we will make copies of this prospectus (as it may be supplemented or amended from time to time) available to the selling stockholders for the purpose of satisfying the prospectus delivery requirements of the Securities Act. The selling stockholders may indemnify any broker-dealer that participates in transactions involving the sale of the shares against certain liabilities, including liabilities arising under the Securities Act.

We have agreed to indemnify the selling stockholders against liabilities, including liabilities under the Securities Act and state securities laws, relating to the registration of the shares offered by this prospectus.

We have agreed with the selling stockholders to keep the registration statement of which this prospectus constitutes a part effective until the earlier of (1) such time as all of the shares covered by this prospectus have been disposed of pursuant to and in accordance with the registration statement or (2) the date on which the shares may be sold pursuant to Rule 144(k) of the Securities Act.

#### **Shares Eligible For Future Sale**

<R>

Upon completion of this offering and assuming the issuance of all of the shares covered by this prospectus that are issuable upon the exercise or conversion of convertible securities, there will be 40,178,493 shares of our common stock issued and outstanding. The shares purchased in this offering will be freely tradable without registration or other restriction under the Securities Act, except for any shares purchased by an affiliate of our company (as defined in the Securities Act).

Our currently outstanding shares that were issued in reliance upon the private placement exemptions provided by the Act are deemed restricted securities within the meaning of Rule 144. Restricted securities may not be sold unless they are registered under the Securities Act or are sold pursuant to an applicable exemption from registration, including an exemption under Rule 144 of the Securities Act. The 18,689,916 restricted shares of our common stock that were issued in connection with the February 2003 merger with Manhattan Research Development, Inc. are now eligible for resale, provided that all of the other requirements of Rule 144 can be satisfied.

In general, under Rule 144 as currently in effect, any person (or persons whose shares are aggregated) including persons deemed to be affiliates, whose restricted securities have been fully paid for and held for at least one year from the later of the date of issuance by us or acquisition from an affiliate, may sell such securities in broker s transactions or directly to market makers, provided that the number of shares sold in any three month period may not exceed the greater of 1 percent of the then-outstanding shares of our common stock or the average weekly trading volume of our shares of common stock in the over-the-counter market during the four calendar weeks preceding the sale. Sales under Rule 144 are also subject to certain notice requirements and the availability of current public information about our company. After two years have elapsed from the later of the issuance of restricted securities by us or their acquisition from an affiliate, such securities may be sold without limitation by persons who are not affiliates under the rule.

Following the date of this prospectus, we cannot predict the effect, if any, that sales of our common stock or the availability of our common stock for sale will have on the market price prevailing from time to time. Nevertheless, sales by existing stockholders of substantial amounts of our common stock could adversely affect prevailing market prices for our stock.

#### DESCRIPTION OF CAPITAL STOCK

#### General

Our certificate of incorporation, as amended to date, authorizes us to issue up to 150,000,000 shares of common stock and 10,000,000 shares of preferred stock. Of the authorized preferred stock, 1,500,000 shares have been designated as Series A Convertible Preferred Stock, of which there are currently 1,000,000 shares issued and outstanding. As of January 12, 2004, we had 26,731,033 shares of common stock issued and outstanding. The transfer agent and registrar for both our common stock and our Series A Convertible Preferred Stock is Continental Stock Transfer and Trust Company, New York, New York.

#### **Common Stock**

Holders of our common stock are entitled to one vote for each share on all matters to be voted on by our stockholders. Holders of our common stock do not have any cumulative voting rights. Common stockholders are entitled to share ratably in any dividends that may be declared from time to time on the common stock by our board of directors from funds legally available for dividends. Holders of common stock do not have any preemptive right to purchase shares of common stock. There are no conversion rights or sinking fund provisions for our common stock.

#### Series A Convertible Preferred Stock

#### Conversion

Each Series A share is convertible at the holder s election and without any further consideration to us into approximately 9.1 shares of common stock. The Series A shares will automatically convert into common stock upon the earlier of (i) the date that we complete a financing resulting in gross proceeds of at least \$10 million (excluding the sale of the Series A shares themselves) based on a pre-money valuation of our company of at least \$30 million, or (ii) at such time as the closing price of our common stock exceeds 200 percent of the Series A conversion price (i.e., \$1.10) for a period of at least 20 consecutive trading days.

#### Redemption

Provided that the resale of the shares of common stock issuable upon conversion of the Series A stock are registered under an effective registration statement filed with the SEC, after November 5, 2004 we may redeem the Series A stock at a redemption price equal to \$10.00 per share. We are required to provide the Series A stockholders with at least 30 days written notice of the redemption date and the Series A stockholders may convert their Series A shares at any time prior to the close of business on the redemption date.

### Voting Rights

On all matters submitted for stockholder approval, each share of Series A stock shall be entitled to such number of votes as is equal to the number of common shares into which such preferred shares are convertible. In addition, so long as at least 50 percent of the number of Series A shares issued in connection with our private placement of such shares are outstanding, the affirmative vote of at least two-thirds of all outstanding Series A shares voting separately as a class shall be necessary to permit, effect or validate any one or more of the following:

- the amendment, alteration or repeal of any provision of our certificate of incorporation or bylaws so as to adversely affect the relative rights and preferences of the Series A stock;
- 1 the declaration or payment of any dividend or distribution on any securities of our company other than the Series A stock;
- the authorization, issuance or increase of any security ranking prior to or on parity with the Series A stock in connection with a dissolution, sale of all or substantially all of our assets or other Liquidation Event, or with respect to the payment of any dividends or distributions;
- 1 the approval of any Liquidation Event; and
- the effect any amendment of our certificate of incorporation or bylaws that would materially adversely affect the rights of the Series A stock.

#### Liquidation Preferences

Upon (i) the liquidation, dissolution or winding up of our company, whether voluntary or involuntary, (ii) the sale of all or substantially all of our assets, or (iii) a voluntary or involuntary bankruptcy, the holders of the Series A shares will be entitled to be paid, prior to any payments made to the holders of any securities ranking junior to the Series A shares, including common stockholders, an amount equal to \$10.00 per share, plus any accrued dividends.

# DISCLOSURE OF COMMISSION POSITION ON INDEMNIFICATION FOR SECURITIES ACT LIABILITIES

Pursuant to our certificate of incorporation and bylaws, we may indemnify an officer or director who is made a party to any proceeding, because of his position as such, to the fullest extent authorized by Delaware General Corporation Law, as the same exists or may hereafter be amended. In certain cases, we may advance expenses incurred in defending any such proceeding.

To the extent that indemnification for liabilities arising under the Securities Act may be permitted to directors, officers or persons controlling our company pursuant to the foregoing provisions, we have been informed that, in the opinion of the Securities and Exchange Commission, such indemnification is against public policy as expressed in the Securities Act and is therefore unenforceable. If a claim for indemnification against such liabilities (other than the payment by us of expenses incurred or paid by a director, officer or controlling person of our company in the successful defense of any action, suit or proceeding) is asserted by any of our directors, officers or controlling persons in connection with the securities being registered, we will, unless in the opinion of our counsel the matter has been settled by controlling precedent, submit to a court of appropriate jurisdiction the question whether such indemnification by us is against public policy as expressed in the Securities Act and will be governed by the final adjudication of that issue.

#### ABOUT THIS PROSPECTUS

This prospectus is not an offer or solicitation in respect to these securities in any jurisdiction in which such offer or solicitation would be unlawful. This prospectus is part of a registration statement that we filed with the Securities and Exchange Commission. The registration statement that contains this prospectus (including the exhibits to the registration statement) contains additional information about our company and the securities offered under this prospectus. That registration statement can be read at the SEC web site or at the SEC s offices mentioned under the heading. Where You Can Find More Information. We have not authorized anyone else to provide you with different information or additional information. You should not assume that the information in this prospectus, or any supplement or amendment to this prospectus, is accurate at any date other than the date indicated on the cover page of such documents.

#### WHERE YOU CAN FIND MORE INFORMATION

Federal securities law requires us to file information with the SEC concerning our business and operations. Accordingly, we file annual, quarterly, and special reports, proxy statements and other information with the SEC. You can inspect and copy this information at the Public Reference Facility maintained by the SEC at Judiciary Plaza, 450 5th Street, N.W., Room 1024, Washington, D.C. 20549. You can receive additional information about the operation of the SEC s Public Reference Facilities by calling the SEC at 1-800-SEC-0330. The SEC also maintains a web site at <a href="http://www.sec.gov">http://www.sec.gov</a> that contains reports, proxy and information statements and other information regarding companies that, like us, file information electronically with the SEC.

#### VALIDITY OF COMMON STOCK

Legal matters in connection with the validity of the shares offered by this prospectus will be passed upon by Maslon Edelman Borman & Brand, LLP, Minneapolis, Minnesota.

#### **EXPERTS**

<R>

The consolidated financial statements of Manhattan Pharmaceuticals, Inc. as of December 31, 2003 and 2002, and for the years then ended and for the period from August 6, 2001 (date of inception) to December 31, 2003, included in this prospectus, have been included herein in reliance on the report, dated February 14, 2004, of J.H. Cohn LLP, independent registered public accountants, given on the authority of that firm as experts in accounting and auditing.

The consolidated financial statements of Manhattan Pharmaceuticals, Inc. (formerly Atlantic Technology Ventures, Inc.) (a development stage company) as of and for the year ended December 31, 2002 and for the period from July 13, 1993 (date of inception) to December 31, 2002, included in this prospectus, have been included therein in reliance on the report dated February 14, 2003, except for Notes 1 and 14, which are as of February 21, 2003 and Note 13, which is as of March 1, 2003, which report includes an explanatory paragraph relating to that company s ability to continue as a going concern, of J.H. Cohn LLP, independent registered public accountants, given on the authority of that firm as experts in accounting and auditing.

The consolidated statements of operations, stockholders equity (deficiency) and cash flows of Manhattan Pharmaceuticals, Inc. (formerly Atlantic Technology Ventures, Inc.) and subsidiaries (a development stage company) for the year ended December 31, 2001, and for the period from July 13, 1993 (inception) to December 31, 2001, have been included herein and in the registration statement in reliance upon the report of KPMG LLP, independent registered public accounting firm, appearing elsewhere herein, and upon the authority of said firm as experts in accounting and auditing. The audit report covering the December 31, 2001, consolidated financial statements referred to above contains an explanatory paragraph that states that the Company has suffered recurring losses from operations and has limited liquid resources that raise substantial doubt about its ability to continue as a going concern. The consolidated financial statements do not include any adjustments that might result from the outcome of that uncertainty.

#### CHANGES IN INDEPENDENT REGISTERED PUBLIC ACCOUNTING FIRM

</R>

#### Atlantic Technology Ventures, Inc.

<R>

On December 5, 2002, KPMG LLP declined to stand for re-election as the independent auditors of Atlantic Technology Ventures, Inc. (now known as Manhattan Pharmaceuticals, Inc.) ( Atlantic ). Atlantic thereafter engaged J.H. Cohn LLP as its new independent registered public accounting firm.

The audit report of KPMG on the consolidated financial statements of Atlantic Technology Ventures, Inc. and its subsidiaries (a development state company) for the year ended December 31, 2001, and for the period from July 13, 1993 (inception) to December 31, 2001, did not contain any adverse opinion or disclaimer of opinion, nor were they qualified or modified as to uncertainty, audit scope, or accounting principles, except as follows:

KPMG s report on the consolidated financial statements for the year ended December 31, 2001, contained a separate paragraph stating that The accompanying consolidated financial statements have been prepared assuming that the Company will continue as a going concern. As discussed in Note 1 to the consolidated financial statements the Company has suffered recurring losses from operations and has limited liquid resources that raise substantial doubt about its ability to continue as a going concern. Management s plans in regard to these matters are also described in Note 1. The consolidated financial statements do not include any adjustments that might result from the outcome of this uncertainty.

During the year ended December 31, 2001 and the subsequent interim periods through December 5, 2002, there were no disagreements between Atlantic and KPMG on any matter of accounting principles or practices, financial statement disclosure, or auditing scope or procedure which disagreements, if not resolved to the satisfaction of KPMG, would have caused KPMG to make reference to the subject matter of the disagreement with its report.

</R>

On December 5, 2002, Atlantic requested that KPMG provide a letter addressed to the Securities and Exchange Commission stating whether KPMG agrees with the above statements, and, if not, stating the respects in which KPMG does not agree. A copy of the letter provided by KPMG in response to that request, which is dated as of December 12, 2002, was filed as an exhibit to Atlantic s current report on Form 8-K filed with the SEC on December 12, 2002.

#### <R>

On December 9, 2002, Atlantic engaged J.H. Cohn LLP as its independent public accountants for the fiscal year ending December 31, 2002 and to audit its financial statements. During its two most recent fiscal years and the subsequent interim period preceding the engagement of J.H. Cohn LLP, Atlantic did not consult J.H. Cohn LLP on any matter requiring disclosure under Item 304(a)(2) of Regulation S-B promulgated by the SEC. The selection of J.H. Cohn LLP was based on the recommendation of Atlantic s audit committee.

#### Manhattan Research Development, Inc.

#### <R>

On January 23, 2003, Manhattan Research Development, Inc. (formerly Manhattan Pharmaceuticals, Inc.) (Manhattan Research) dismissed Weinberg & Company, P.A. as Manhattan Research sindependent auditors. Manhattan Research thereafter engaged J.H. Cohn LLP as its new independent auditors.

The audit report of Weinberg & Company, P.A. on the financial statements of Manhattan Research (a development state company) as of and for the year ended December 31, 2001 and for the period from August 6, 2001 (inception) to December 31, 2001, did not contain any adverse opinion or disclaimer of opinion, nor was it qualified or modified as to uncertainty, audit scope, or accounting principles, except as follows:

Weinberg & Company s report on the consolidated financial statements as of and for the year ended December 31, 2001, contained a separate paragraph stating that: The financial statements referred to above have been prepared assuming that the Company will continue as a going concern. As discussed in Notes 1 and 2 to the financial statements, the Company, which has suffered recurring losses from operations, completed a merger on February 21, 2003 with Manhattan Pharmaceuticals, Inc., which has also suffered recurring losses from operations. The combined Company will have limited resources. Such matters raise substantial doubt about the ability of the Company to continue as a going concern. Management s plan in regard to these matters are also described in Note 1. The financial statements referred to above do not include any adjustments that might result from the outcome of this uncertainty.

During the period from August 6, 2001 (date of inception) through December 31, 2001, there were no disagreements between Manhattan Research and Weinberg & Company, P.A. on any matter of accounting principles or practices, financial statement disclosure, or auditing scope or procedure which disagreements, if not resolved to the satisfaction of Weinberg & Company, P.A., would have caused Weinberg & Company, P.A. to make reference to the subject matter of the disagreement with its report.

Since at the time of Manhattan Research s dismissal of Weinberg & Company, P.A. Manhattan Research was a privately-held company and not subject to the reporting requirements of the Exchange Act of 1934, Manhattan did not request and Weinberg & Company, P.A. did not provide, a letter addressed to the Securities and Exchange Commission stating whether Weinberg & Company, P.A. agreed with the above statements.

#### <R>

On January 23, 2003, Manhattan Research engaged J.H. Cohn LLP as its independent public accountants for the fiscal year ending December 31, 2002 and to audit its financial statements. During the period from August 6, 2001 (date of inception) through December 31, 2002 and the subsequent interim period preceding the engagement of J.H. Cohn LLP, Manhattan Research did not consult J.H. Cohn LLP on any matter requiring disclosure under Item 304(a)(2) of Regulation S-B promulgated by the SEC. The selection of J.H. Cohn LLP was approved by Manhattan Research s board of directors.

## Index to Consolidated Financial Statements

index to Consolidated Financial Statements	
<r></r>	D
Unaudited Interim Consolidated Financial Statements of Manhattan Pharmaceuticals, Inc.:	Page
Condensed Consolidated Balance Sheets as of March 31, 2004 and December 31, 2003	F-3
Condensed Consolidated Statements of Operations for the Three months Ended March 31, 2004 and	F-4
March 31, 2003, and the cumulative period from August 6, 2001 (inception) to March 31, 2004	
Condensed Consolidated Statement of Stockholders Equity (Deficiency) as of March 31, 2004	F-5
Condensed Consolidated Statements of Cash Flows for the Three Months Ended March 31, 2004 and the cumulative period from August 6, 2001 (inception) to March 31, 2004	F-6
Notes to Condensed Consolidated Financial Statements	F-7
2003-2002 Financial Statements of Manhattan Pharmaceuticals, Inc.:	
Report of Independent Registered Public Accounting Firm - J.H. Cohn LLP	F-10
Consolidated Balance Sheets as of December 31, 2003 and 2002	F-11
Consolidated Statements of Operations for the Years Ended December 31, 2003 and 2002 and the	
cumulative period from August 6, 2001 (inception) to December 31, 2003	F-12
Consolidated Statements of Stockholders Equity (Deficiency) for the Years EndedDecember 31, 2003 and 2002 and the cumulative period from August 6, 2001 (inception) to December 31, 2003	
	F-13
Consolidated Statements of Cash Flows for the Years Ended December 31, 2003 and 2002 and the	
cumulative period from August 6, 2001 (inception) to December 31, 2003	F-14
Notes to Consolidated Financial Statements	F-16
2002-2001 Financial Statements of Manhattan Pharmaceuticals, Inc. (Formerly Atlantic Technology Ventures, Inc.):	
	E 22
Report of Independent Registered Public Accounting Firm - J.H. Cohn LLP	F-32
Report of Independent Registered Public Accounting Firm - KPMG LLP	F-33
Consolidated Balance Sheet as of December 31, 2002	F-34
Consolidated Statements of Operations for the Years Ended December 31, 2002 and 2001 and the	
cumulative period from July 13, 1993 (inception) to December 31, 2002	F-35
Consolidated Statements of Stockholders Equity (Deficiency) for the Years EndedDecember 31, 2002	
and 2001 and the cumulative period from July 13, 1993 (inception) to December 31, 2002	F-36
Consolidated Statements of Cash Flows for the Years Ended December 31, 2002 and 2001 and the	1-30
cumulative period from July 13, 1993 (inception) to December 31, 2002	F-38
Notes to Consolidated Financial Statements	F-39
Notes to Consolidated Financial Statements	1 37

F-1

# <R> 2003-2002 Unaudited Pro Forma Condensed Combined Financial Statements

Introduction to Unaudited Pro Forma Combined Financial Statements	F-64
Unaudited Pro Forma Condensed Combined Statement of Operations, Year Ended December 31, 2002	F-66
Unaudited Pro Forma Condensed Combined Statement of Operations, Year Ended December 31, 2003	F-67
Notes to Unaudited Pro Forma Condensed Combined Financial Statements	F-68

## MANHATTAN PHARMACEUTICALS, INC. AND SUBSIDIARIES

(A Development Stage Company)
Condensed Consolidated Balance Sheets
(Unaudited)

<R>

<r></r>		March 31,	De	ecember 31,
Assets		2004		2003
Current assets:				
Cash and cash equivalents	\$	9,543,071	\$	7,413,803
Marketable equity securities, available for sale, at market		361,100		352,147
Prepaid expenses		14,336		24,981
	_	0.010.507		7 700 021
Total current assets		9,918,507		7,790,931
Property and equipment, net		39,561		8,021
Total assets	\$	9,958,068	\$	7,798,952
Liabilities and Stockholders Equity				
Current liabilities:				
Accounts payable	\$	569,445	\$	548,595
Accrued expenses		188,341		417,425
Total liabilities		757,786		966,020
Commitments and Contingencies				
Stockholders equity:				
Series A convertible preferred stock, \$.001 par value.				
Authorized 10,000,000 shares; 1,000,000 shares issued and outstanding (liquidation preference aggregating \$10,000,000)  Common stock, \$.001 par value. Authorized 150,000,000 shares; 26,741,033 and 23,362,396		1,000		1,000
shares issued and outstanding at March 31, 2004 and December 31, 2003, respectively		26,741		23,362
Additional paid-in capital		17,850,789		14,289,535
Deficit accumulated during development stage		(8,780,676)		(7,473,205)
Dividends payable in Series A preferred shares		212,123		
Accumulated other comprehensive income (loss)		1,193		(7,760)
Unearned consulting services		(110,888)		
Total stockholders equity		9,200,282		6,832,932
Total liabilities and stockholders' equity	\$	9,958,068	\$	7,798,952

</R>

See accompanying notes to unaudited condensed consolidated financial statements.

F-3

## MANHATTAN PHARMACEUTICALS, INC. AND SUBSIDIARIES

(A Development Stage Company)
Condensed Consolidated Statements of Operations
(Unaudited)

	(======================================		
		Three Months ended March 31,	Cumulative period from August 6, 2001 (inception) to March 31,
	2004 2003 2004		
Revenue			
\$			
\$			
\$			
Costs and expenses:			
Research and development			
			709,273
			43,355
			3,158,713

	413,238
	378,872
	2,548,899
Impairment of intangible assets	
	1,248,230
Total operating expenses	
	1,122,511
	422,227
	6,955,842
Operating loss	
)	(1,122,511
)	(422,227
	(6,955,842
)	
Other (income) expense:	

Interest and other income	
)	(27,163
)	(2,515
)	(43,242
Interest expense	
	2,233
	23,893
Loss on disposition of intangible assets	
	1,213,878
Total other (income) expense	
)	(27,163
)	(282
	1,194,529

Net loss	
)	(1,095,348
)	(421,945
	(8,150,371
)	
Preferred stock dividends (including imputed amounts)	
	(212,123
)	(630,305
Net loss applicable to common shares	
<b>\$</b>	(1,307,471
) \$	(421,945
) \$	(8,780,676

Net loss per common share:

Basic and diluted	
\$	(0.05
) \$	
	(0.02
Weighted average shares of common stock outstanding:	
Basic and diluted	
	26,145,361
	19,417,795
See accompanying notes to unaudited condensed consolidated financial statements.	
F-4	

## MANHATTAN PHARMACEUTICALS, INC. AND SUBSIDIARIES

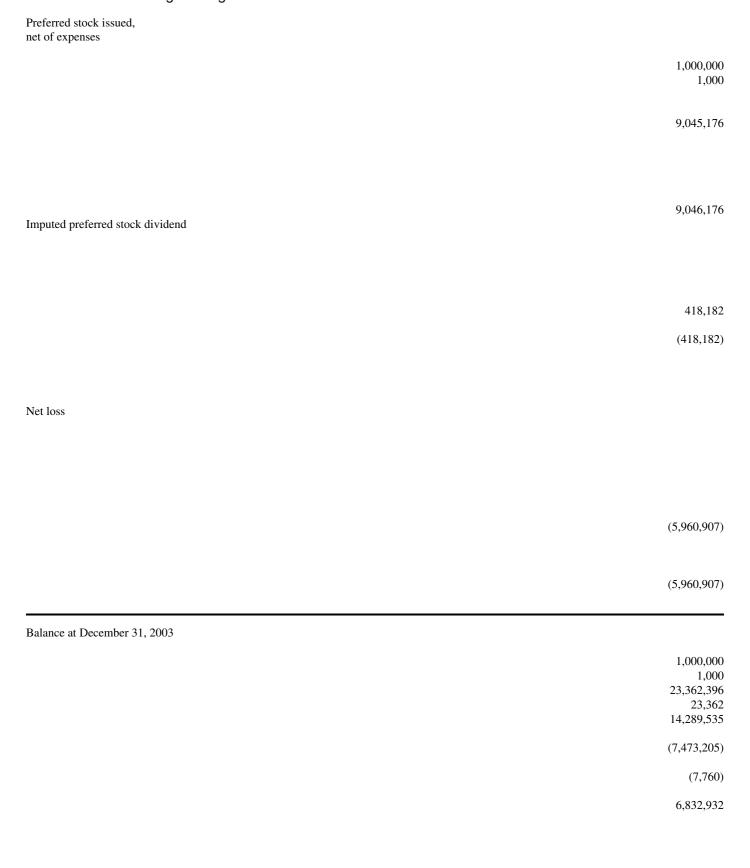
(A Development Stage Company) Condensed Consolidated Statement of Stockholders' Equity (Deficiency) (Unaudited)

Common stock	Additional		Deficit accumulated during	Dividends payable in Series A	Accumulated other	Unearne
Shares Amount	paid-in capital	Subscription receivable	development stage	preferred shares	comprehensive income/(loss)	consulti costs
Net loss						\$ 10,167,741 \$10,168 \$(6,168) \$(4,000) \$ \$ \$ \$ \$
						(56,796)
						(56,796)
						<del></del>

Balance at December 31, 2001	
	10,167,741 10,168 (6,168) (4,000) (56,796)
Proceeds from subscription receivable	(56,796)
	4,000
Stock issued at \$0.0004 per share forlicense rights	4,000
	2,541,935 2,542 (1,542)
Stock options issued for consulting services	1,000
	60,589
Amortization of unearned consulting services	(60,589)

Sales of common stock at \$0.63 per sharethrough private placement, net of expenses	22,721 22,721
	3,043,332 3,043 1,701,275
Net loss	1,704,318
	(1,037,320)
	(1,037,320)
Balance at December 31, 2002	
	15,753,008 15,753 1,754,154
	(1,094,116) (37,868) 637,923
Common stock issued at \$0.63 per share, net of expenses	

	1,321,806 1,322
	742,369
Effect of reverse acquisition	743,691
	6,287,582 6,287 2,329,954
	, ,
Amortization of unearned consulting costs	2,336,241
	37,868 37,868
Unrealized loss on marketable equity securities	
	(7,760)
Payment for fractional shares for stock combination	(7,760)
	(200)
	(300)
	(300)



Exercise of stock options	
	10,000 10 12,490
Common stock issued at \$1.10 per share, net of expenses	12,500
	3,368,637 3,369 3,427,796
Preferred stock dividends	3,431,165
	(212,123) 212,123
Warrants issued for consulting services	
	120,968
Amortization of unearned consulting costs	(120,968)

Unrealized gain on marketable equity securities	10,080 10,080
	8,953 8,953
Net loss	0,933
	(1,095,348)
	(1,095,348)
Balance at March 31, 2004	

1,000,000 \$1,000 26,741,033 \$26,741 \$17,850,789 \$ \$(8,780,676) \$212,123

\$1,193

	\$(110,888) \$9,200,282
See accompanying notes to unaudited condensed consolidated financial statements.	
F-5	

## MANHATTAN PHARMACEUTICALS, INC. AND SUBSIDIARIES

(A Development Stage Company) Condensed Consolidated Statements of Cash Flows (Unaudited)

	Three months ended March 31,		Cumulative period from August 6, 2001 (inception) to		
	2004		2003	March 31, 2004	
Cash flows from operating activities:					
Net loss \$ Adjustments to reconcile net loss to net cash used in operating activities:	(1,095,348)	\$	(421,945)	\$	(8,150,371)
Common stock issued for license rights					
Amortization of unearned consulting costs					1,000
					10,080
					15,147
					70,669
Amortization of intangible assets					
					26,393
					145,162
Depreciation					
					2,452
					478
					8,668

Loss on impairment of intangible assets

Loss on impairment of intangiole assets	
	1,248,230
Loss on disposition of intangible assets	
	1,213,878
Changes in operating assets and liabilities, net of acquisition:	
Decrease (increase) in prepaid expenses	
	10,645
)	(16,441
	43,909
Increase (decrease) in accounts payable	20.050
	20,850 (14,929
	245,710
Decrease in accrued expenses	243,/10
)	(229,084
	(36,715
	(351,980
Decrease in due affiliate	

)	(96,328
Net cash used in operating activities	
	(1,280,405
)	(544.240
)	(544,340
)	(5,525,125
	_
Cash flows from investing activities:	
Cash nows from investing activities.	
Purchase of property and equipment	
r aronase of property and equipment	(33,992
)	(1-7)
)	(5,066
	(40,546
Cash paid in connection with acquisition	

)	(32,808
)	(32,808
Proceeds from sale of license	
	200,001
Net cash (used in) provided by investing activities	
)	(33,992
)	(37,874
	126,647
Cash flows from financing activities:	
Proceeds from issuances of notes payable to stockholders	
	(136,000
)	
	233,500

Repayments of notes payable to stockholders

)	(233,500
Proceeds from issuance of note payable to bank	
)	(600,000
	600,000
Repayment of note payable to bank	
	(600,000
) Proceeds from subscriptions receivable	
	743,691
	4,000
Payment for fractional shares for stock combination	
	200
Proceeds from sale of common stock, net	300
	3,431,165
	5,878,573
Proceeds from sale of preferred stock, net	

	9,046,176
Proceeds from exercise of stock options	
	12,500
	12,500
Net cash provided by financing activities	
	3,443,665
	7,691
	14,941,549
Net increase (decrease) in cash and cash equivalents	
	2,129,268
)	(574,523
	9,543,071
Cash and cash equivalents at beginning of period	
	7,413,803
	1,721,123

Cash and cash equivalents at end of period	
\$	9,543,071
\$	1,146,600
\$	9,543,071
Supplemental disclosure of cash flow information:	
Interest paid	
\$	
\$	502
\$	26,934

,	
	_
Supplemental disclosure of noncash investing and financing activities:	
Stock options issued for consulting services	
\$	
<b>\$</b>	60,589
Issuance of common stock for acquisition	
	2,336,242
	2,336,242
Marketable equity securities received in connection with sale of license	

Edgar Filing: MANHATTAN PHARMACEUTICALS INC - Form SB-2/A
See accompanying notes to unaudited condensed consolidated financial statements.
F-6

<R>

### MANHATTAN PHARMACEUTICALS, INC. AND SUBSIDIARIES

(A Development Stage Company)

# NOTES TO CONDENSED CONSOLIDATED FINANCIAL STATEMENTS (UNAUDITED) March 31, 2004

</R>

#### (1) BASIS OF PRESENTATION

The accompanying unaudited condensed consolidated financial statements have been prepared in accordance with accounting principles generally accepted in the United States of America for interim financial information. Accordingly, the financial statements do not include all information and footnotes required by accounting principles generally accepted in the United States of America for complete annual financial statements. In the opinion of management, the accompanying unaudited condensed consolidated financial statements reflect all adjustments, consisting of only normal recurring adjustments, considered necessary for a fair presentation. Interim operating results are not necessarily indicative of results that may be expected for the year ending December 31, 2004 or for any subsequent period. These unaudited condensed consolidated financial statements should be read in conjunction with the Annual Report on Form 10-KSB/A of Manhattan Pharmaceuticals, Inc. and its subsidiaries (Manhattan or the Company) as of and for the year ended December 31, 2003.

#### (2) LIQUIDITY

The Company has reported a net loss of \$1,095,348 for the three months ended March 31, 2004. The net loss from date of inception, August 6, 2001, to March 31, 2004 amounts to \$8,150,371.

Management believes that the Company will continue to incur net losses through at least March 31, 2005. Based on the resources of the Company available at March 31, 2004, management believes that the Company will need additional equity or debt financing or will need to generate revenues during 2005 through licensing its products or entering into strategic alliances to be able to sustain its operations through 2005 and that it will need additional financing thereafter until it can achieve profitability, if ever.

The Company s continued operations will depend on its ability to raise additional funds through various potential sources such as equity and debt financing, collaborative agreements, strategic alliances and its ability to realize the full potential of its technology in development. Additional funds may not become available on acceptable terms, and there can be no assurance that any additional funding that the Company does obtain will be sufficient to meet the Company s needs in the long term. Through March 31, 2004, a significant portion of the Company s financing has been through private placements of common and preferred stock and debt financing. Until and unless the Company s operations generate significant revenues and cash flows from operating activities, the Company will attempt to continue to fund operations from cash on hand and through the sources of capital previously described.

As described in Note 6, on January 13, 2004, the Company completed a private placement of 3,368,637 shares of its common stock at a per share price of \$1.10. After deducting commissions and other expenses relating to the private placement, the Company received aggregate net proceeds of approximately \$3,431,000. The Company also issued to the placement agent engaged in connection with the private placement a 5-year warrant to purchase 336,864 shares of common stock at a price of \$1.10 per share.

Under an equity-line-of-credit arrangement, Fusion Capital has committed to purchasing \$6,000,000 of the Company s common stock. The Company s stock price is currently below the \$3.40 minimum required in order for it to be able to sell shares of its common stock to Fusion, but if in the future its stock price exceeds this minimum, the Company may elect to sell shares of its common stock to Fusion under the equity-line-of-credit arrangement. In addition, in November 2001, Fusion Capital waived the \$3.40 minimum and purchased from the Company under the equity-line-of-credit arrangement 83,333 shares of its common stock at a price per share of \$1.20, representing an aggregate purchase price of \$100,000. Fusion Capital again waived the \$3.40 minimum in May 2002 and purchased 2,000 shares of common stock for an aggregate purchase price of \$1,667.

<R>

### MANHATTAN PHARMACEUTICALS, INC. AND SUBSIDIARIES

(A Development Stage Company)

# NOTES TO CONDENSED CONSOLIDATED FINANCIAL STATEMENTS (UNAUDITED)(CONTINUED) March 31, 2004

</R>

The purchase price for the common stock to be issued to Fusion Capital under the Company s equity-line-of-credit arrangement with Fusion Capital will fluctuate based on the closing price of the Company s common stock. Fusion Capital may at any time sell none, some or all of the shares of common stock purchased from the Company. Depending upon market liquidity at the time, sale by Fusion of shares the Company issues to them could cause the trading price of the Company s common stock to decline. Sale of a substantial number of shares of the Company s common stock by Fusion, or anticipation of such sales, could make it more difficult for the Company to sell equity or equity related securities in the future at a time and at a price that it might otherwise wish to effect sales. The Company currently has no plans to seek financing under this arrangement.

#### (3) REVERSE STOCK SPLIT

On July 25, 2003, the Board of Directors adopted a resolution authorizing an amendment to the certificate of incorporation providing for a 1-for-5 combination. A resolution approving the 1-for-5 combination was thereafter consented to in writing by holders of a majority of the Company s outstanding common stock. The proposed 1-for-5 combination became effective on September 25, 2003. Accordingly, all share and per share information in these unaudited condensed consolidated financial statements has been restated to retroactively reflect the 1-for-5 combination.

#### (4) COMPUTATION OF NET LOSS PER COMMON SHARE

Basic net loss per common share is calculated by dividing net loss applicable to common shares by the weighted-average number of common shares outstanding for the period. Diluted net loss per common share is the same as basic net loss per common share, since potentially dilutive securities from stock options, stock warrants and convertible preferred stock would have an antidilutive effect because the Company incurred a net loss during each period presented. The amount of potentially dilutive securities excluded from the calculation was 15,533,533 and 4,151,535 as of March 31, 2004 and 2003, respectively.

### (5) STOCK OPTIONS

On January 28, 2004, the Company granted employees options to purchase an aggregate of 1,155,000 shares of common stock under the Manhattan Pharmaceuticals 2003 Stock Option Plan at an exercise price of \$1.65 per share. 600,000 of these options vest on January 1, 2005. An aggregate of 489,000 shares subject to these options vest in three equal installments starting on the grant date, provided the optionee continues in service. 66,000 shares subject to these options vest in three equal installments starting one year from the grant date, provided the optionee continues in service. On February 16, 2004, the Company granted an employee an option to purchase 13,500 shares of common stock under the Manhattan Pharmaceuticals 2003 Stock Option Plan at an exercise price of \$1.60 per share. The shares subject to this option vest in three equal installments starting one year from the grant date, provided the optionee continues in service with the Company.

The Company uses the intrinsic value method of accounting for stock options pursuant to the provisions of APB Opinion No. 25. Since all of the options granted by the Company have been at exercise prices that were at least equal to the market value at the date of grant, there were no charges to operations upon issuance. Had compensation costs been determined using the Black-Scholes option pricing model in accordance with the fair value method prescribed by SFAS No. 123 for all options issued to employees and amortized over the vesting period, the Company s net loss applicable to common shares and net loss per common share (basic and diluted) would have been increased to the pro forma amounts indicated below. There were no options granted during the first quarter of 2003.

<R>

#### MANHATTAN PHARMACEUTICALS, INC. AND SUBSIDIARIES

(A Development Stage Company)

# NOTES TO CONDENSED CONSOLIDATED FINANCIAL STATEMENTS (UNAUDITED)(CONTINUED) March 31, 2004

</R>

	n 	Three nonths ended March 31, 2004	 Three onths ended March 31, 2003
Net loss, as reported	\$	(1,095,348)	\$ (421,945)
Deduct: Total stock-based employee compensation expense determined under fair value method	_	(282,168)	 (57,603)
Net loss, pro forma	\$	(1,377,516)	\$ (479,548)
Net loss per common share basic			
As reported	\$	(0.04)	\$ (0.00)
Pro forma		(0.05)	(0.00)

The fair value of each option granted is estimated on the date of the grant using the Black-Scholes option pricing model with the following assumptions used for the grants in the three months ended March 31, 2004 and 2003, respectively: dividend yield of 0%; expected volatility of 82%; risk-free interest rate of 3.2%; and expected lives of eight years for each period presented.

## (6) PRIVATE PLACEMENT OF COMMON AND PREFERRED SHARES

On January 13, 2004, the Company completed a private placement of 3,368,637 shares of its common stock at a per share price of \$1.10. After deducting commissions and other expenses relating to the private placement, the Company received aggregate net proceeds of approximately \$3,431,000. The Company also issued to the placement agent engaged in connection with the private placement a 5-year warrant to purchase 326,499 shares of common stock at a price of \$1.10 per share.

The proceeds from the private placement will be used to fund clinical and non-clinical research and development, working capital and general corporate purposes. Paramount BioCapital, Inc., acted as the placement agent in connection with the private placement. Three of the Company s Directors are also employees of Paramount BioCapital, Inc., a related party.

#### <R>

On November 7, 2003, the Company completed a private placement of 1,000,000 shares of its newly-designated Series A Convertible Preferred Stock at a price of \$10 per share, resulting in gross proceeds to the Company of \$10,000,000 (net proceeds of \$9,046,176). Each share of Series A Convertible Preferred Stock is convertible at the holder s election into shares of the Company s common stock at a conversion price of \$1.10 per share. In addition, each share at the option of the holder is convertible into 9.091 shares of common stock. The Series A Convertible Preferred Stock has a payment-in-kind dividend of 5 percent, payable semi-annually. Accordingly, at March 31, 2004, the Company recognized a preferred stock dividend of \$212,123.

<R>

# REPORT OF INDEPENDENT REGISTERED PUBLIC ACCOUNTING FIRM

</R>

To the Board of Directors and Stockholders Manhattan Pharmaceuticals, Inc.

We have audited the accompanying consolidated balance sheets of Manhattan Pharmaceuticals, Inc. and Subsidiaries (a development stage company) as of December 31, 2003 and 2002, and the related consolidated statements of operations, stockholders' equity and cash flows for the years then ended and for the period from August 6, 2001 (date of inception) to December 31, 2003. These consolidated financial statements are the responsibility of the Company's management. Our responsibility is to express an opinion on these consolidated financial statements based on our audits.

We conducted our audits in accordance with the standards of the Public Company Accounting Oversight Board (United States). Those standards require that we plan and perform the audit to obtain reasonable assurance about whether the financial statements are free of material misstatement. An audit includes examining, on a test basis, evidence supporting the amounts and disclosures in the financial statements. An audit also includes assessing the accounting principles used and significant estimates made by management, as well as evaluating the overall financial statement presentation. We believe that our audits provide a reasonable basis for our opinion.

In our opinion, the consolidated financial statements referred to above present fairly, in all material respects, the consolidated financial position of Manhattan Pharmaceuticals, Inc. and Subsidiaries as of December 31, 2003 and 2002, and their consolidated results of operations and cash flows for the years then ended and for the period from August 6, 2001 (date of inception) to December 31, 2003, in conformity with accounting principles generally accepted in the United States of America.

/s/ J.H. Cohn LLP

Roseland, New Jersey <R> February 14, 2004 </R>

## MANHATTAN PHARMACEUTICALS, INC. AND SUBSIDIARIES

(A Development Stage Company) Consolidated Balance Sheets

# As of December 31,

		31,
Assets	2003	2002
Current assets:		
Cash and cash equivalents	\$ 7,413,803	\$ 1,721,123
Marketable equity securities, available		
for sale, at market	352,147	
Prepaid expenses	24,981	
Total current assets	7,790,931	1,721,123
Property and equipment, net	8,021	
Total assets	\$ 7,798,952	\$ 1,721,123
Liabilities and Stockholders Equity		
Current liabilities:		
Accounts payable	\$ 548,595	\$ 164,899
Accrued expenses	417,425	15,973
Note payable to bank		600,000
Notes payable to stockholder		206,000
Due affiliate		96,328
Total liabilities	966,020	1,083,200
Commitments and Contingencies		
Stockholders equity:		
Series A convertible preferred stock,		
\$.001 par value.		
Authorized 10,000,000 shares; 1,000,000		
and 0 shares issued and outstanding at		
December 31, 2003 and December 31,		
2002, respectively		
(liquidation preference aggregating		
\$10,000,000 and \$0 at December 31, 2003 and December 31,		
2002, respectively)	1,000	
2002, respectively)	1,000	
Common stock, \$.001 par value.		
Authorized 150,000,000		
shares; 23,362,396 and 15,753,008		
shares issued and outstanding		
at December 31, 2003 and December 31,	20.070	
2002, respectively	23,362	15,753
Additional paid-in capital	14,289,535	1,754,154
Deficit accumulated during development	(7.472.205)	(1.004.116)
stage	(7,473,205)	(1,094,116)

Accumulated other comprehensive loss	(7,760)	
Unearned consulting costs		(37,868)
Total stockholders equity	6,832,932	637,923
Total liabilities and stockholders' equity	\$ 7,798,952	\$ 1,721,123

See accompanying notes to consolidated financial statements.

## MANHATTAN PHARMACEUTICALS, INC. AND SUBSIDIARIES

(A Development Stage Company) Consolidated Statements of Operations

		Years ended D	period from August 6, 2001(inception) to		
		2003	2002	December 31, 2003	
Revenue	\$			\$	
Costs and amount					
Costs and expenses: Research and development		1,724,043	700,798	2,449,440	
General and administrative		1,786,080	317,384	2,135,661	
		1,248,230	317,364	1,248,230	
Impairment of intangible assets		1,248,230		1,246,230	
Total operating expenses		4,758,353	1,018,182	5,833,331	
Operating loss		(4,758,353)	(1,018,182)	(5,833,331)	
Other (income) expense:					
Interest and other income		(16,079)		(16,079)	
Interest and other income		4,755	19,138	23,893	
Loss on disposition of intangible assets		1,213,878	19,130	1,213,878	
Loss on disposition of intangible assets		1,213,676		1,213,070	
Total other (income) expense		1,202,554	19,138	1,221,692	
Net loss		(5,960,907)	(1,037,320)	(7,055,023)	
Imputed preferred stock dividend		(418,182)	(1,037,320)	(418,182)	
Net loss applicable to common shares	\$	(6,379,089)	(1,037,320)	\$ (7,473,205)	
Net loss per common share:					
Basic and diluted	\$	(0.28)	(0.08)		
Dane and diluted	Ψ	(0.20)	(0.00)		
Weighted average number of shares of commor	stock outstandi	ng:			
Basic and diluted		22,389,755	12,514,391		
			,		

See accompanying notes to consolidated financial statements.

F-12

Cumulative

<R>

## MANHATTAN PHARMACEUTICALS, INC. AND SUBSIDIARIES

(A Development Stage Company) Consolidated Statements of Stockholders' Equity (Deficiency) (As Adjusted for a 1-for-5 Stock Combination)

</R>

ice at mber 002

15,753,008 15,753

1,754,154

	Series A convertible preferred stock	Common	n stock	Additional		Deficit accumulated during the	Accumulated other	Unearned	<b>Tot</b> stockho
	Shares Amount	Shares	Amount	paid-in capital	Subscription receivable	development stage	comprehensive loss	consulting costs	equi ( <b>defici</b> e
issued 0004 hare for ription vable	\$	10,167,741	\$10,168	\$(6,168	) \$(4,000)	\$ (56.706)		\$	\$
oss						(56,796)			(56
ice at mber 001		10,167,741	10,168	(6,168	) (4,000)	(56,796)			(56
eds									
ription /able					4,000				
issued 0004 hare for		2.541.025	0.540	(1.540	\ \				
e rights  ns d for dting		2,541,935	2,542	(1,542					, 500)
es tization earned Ilting es				60,589	,				2,721 2
of non at per									
gh te ment,									
ises oss		3,043,332	3,043	1,701,275	5	(1,037,320)			1,70 (1,037
,,,,						(1,037,320)			(1,037
nce at		15 752 000	15.752	1 754 15	4	(1.004.116)		(25	1969) 62

(1,094,116)

(37,868)

63

non issued 63 per net of ises		
		1,321,806 1,322 742,369
	Effect of reverse acquisition	743,691
		6,287,582 6,287 2,329,954
	Amortization of unearned consulting costs	2,336,241
	Unrealized loss on marketable equity securities	37,868 37,868
	Payment for fractional shares for stock combination	(7,760) (7,760)
		(300)



Balance at December 31, 2003	
	1,000,000 \$1,000 23,362,396 \$23,362 \$14,289,535
	\$(7,473,205) \$(7,760) \$ \$6,832,932
See accompanying notes to consolidated financial statements.	
F-13	

## MANHATTAN PHARMACEUTICALS, INC. AND SUBSIDIARIES

(A Development Stage Company) Consolidated Statements of Cash Flows

	Years ended December 31,			Cumulative period from August 1, 2001 (inception) to	
		2003		2002	December 31, 2003
Cash flows from operating activities:					
Net loss	\$	(5,960,907)	\$	(1,037,320)	\$ (7,055,023)
Adjustments to reconcile net loss to net cash used in operating activities:					
Common stock issued for license rights					
					1,000
					1,000
Amortization of unearned consulting costs					
					37,868
					22,721
					60,589
Amortization of intangible assets					
					145,162
					145,162
Depreciation					6,216
					5,210
					6,216

Loss on impairment of intangible assets

	1,248,230
	1,248,230
Loss on disposition of intangible assets	1,213,878
	1,213,878
Changes in operating assets and liabilities, net of acquisition:	
Decrease in prepaid expenses and deposits	33,264
Increase in accounts payable	33,264
	59,961
	164,899 224,860
Decrease in accrued expenses	
	(138,869
)	(13,323
)	(122,896
(Decrease) increase in due affiliate	(96,328
	96,328

Net cash used in operating activities	
)	(3,451,525
	(765,695
)	(4,244,720
)	
Cash flows from investing activities:	
Purchase of property and equipment	
)	(6,554
,	
)	(6,554
Cash paid in connection with acquisition	42.00
)	(32,808
	(22,906
) Proceeds from sale of license	(32,808
	200,000
	200,000

Net cash provided by investing activities	
	160,638
	160,638
Cash flows from financing activities:	
Proceeds from issuances of notes payable to stockholders	
	206,000
Repayments of notes payable to stockholders	233,500
)	(206,000
)	(27,500
)	(233,500
Proceeds from issuance of note payable to bank	
	600,000
Repayment of note payable to bank	600,000
)	(600,000
) Proceeds from subscriptions receivable	(600,000
•	

	4,000
	4,000
Payment for fractional shares for stock combination	
	(300
	(300
Proceeds from sale of common stock, net	
	743,691
	1,704,318
	2,448,009
Proceeds from sale of preferred stock, net	
	9,046,176
	9,046,176
Net cash provided by financing activities	
, , , ,	8,983,567
	2,486,818
	11,497,885
	11,157,003
Net increase in cash and cash equivalents	
	5,692,680
	1,721,123
	7,413,803

Cash and cash equivalents at beginning of period	1,721,123
Cash and cash equivalents at end of period	
\$	7,413,803
\$	1,721,123
\$	7,413,803
Supplemental disclosure of cash flow information:	
Supplemental disclosure of cash flow information:	
Supplemental disclosure of cash flow information:	
Supplemental disclosure of cash flow information:	
Supplemental disclosure of cash flow information:	
Interest paid	
	502

	15,003
\$	26,934
Supplemental disclosure of noncash investing and financing activities:	
Stock options issued for consulting services	
\$	
\$	60,589
\$	60,589
Issuance of common stock for acquisition	
	2,336,241
	2,336,241
Marketable equity securities received in connection with sale of license	
	359,907

359,907

# See accompanying notes to consolidated financial statements. F-14

#### MANHATTAN PHARMACEUTICALS, INC. and SUBSIDIARIES

(A Development Stage Company)

#### NOTES TO CONSOLIDATED FINANCIAL STATEMENTS December 31, 2003 and 2002

<R>

#### (1) Merger and Nature of Operations

On February 21, 2003, the Company (formerly known as Atlantic Technology Ventures, Inc. ) completed a reverse acquisition of privately held Manhattan Research Development, Inc. (formerly Manhattan Pharmaceuticals, Inc.), a Delaware corporation. The merger was effected pursuant to an Agreement and Plan of Merger dated December 17, 2002 (the Merger Agreement ) by and among the Company, Manhattan Research and Manhattan Pharmaceuticals Acquisition Corp, the Company s wholly owned subsidiary (MPAC). In accordance with the terms of the Merger Agreement, MPAC merged with and into Manhattan Research, with Manhattan Research remaining as the surviving corporation and a wholly owned subsidiary of the Company. Pursuant to the Merger Agreement, upon the effective time of the merger, the outstanding shares of common stock of Manhattan Research automatically converted into an aggregate of 18,689,917 shares of the Company s common stock, which represented 80 percent of the Company s outstanding voting stock after giving effect to the merger. In addition, immediately prior to the merger Manhattan Research had outstanding options and warrants to purchase an aggregate of 172,856 shares of its common stock, which, in accordance with the terms of the merger, automatically converted into options and warrants to purchase an aggregate of 2,196,944 shares of the Company s common stock. Since the stockholders of Manhattan Research received the majority of the voting shares of the Company, the merger was accounted for as a purchase through a reverse acquisition whereby Manhattan Research was the accounting acquirer (legal acquiree) and the Company was the accounting acquiree (legal acquirer). Based on the five-day average price of the Company s common stock of \$0.50 per share, the purchase price approximated \$2,336,000 (\$3,167,178 including net liabilities assumed) which represents 20 percent of the market value of the combined Company s post-merger total outstanding shares of 23,362,396. In connection with the merger, the Company changed its name from Atlantic Technology Ventures, Inc. to Manhattan Pharmaceuticals, Inc. At the time of the merger, Manhattan Research recognized patents and licenses for substantially all of the purchase price. A purchase price allocation was completed in the third quarter of 2003 and did not result in changes to the initial estimate. As a result of acquiring Manhattan Research, the Company received new technologies.

#### MANHATTAN PHARMACEUTICALS, INC. and SUBSIDIARIES

(A Development Stage Company)

#### NOTES TO CONSOLIDATED FINANCIAL STATEMENTS December 31, 2003 and 2002

</R>

A summary of the purchase price allocation is as follows:

<r></r>	
Common stock issued	\$ 2,336,241
Acquisition costs paid	 32,808
Total purchase price	2,369,049
Net liabilities assumed in acquisition	 798,129
Excess purchase price (allocated to intangible assets)	\$ 3,167,178
Assets purchased:	
Prepaid expenses	\$ 38,307
Property and equipment	7,683
Deposits	19,938
	 65,928
Liabilities assumed:	
Accounts payable	323,735
Accrued expenses	540,322
	864,057
Net liabilities assumed	\$ (798,129)

</R>

The following unaudited pro forma financial information presents the combined results of operations of Manhattan Pharmaceuticals and Manhattan Research as if the acquisition had occurred as of January 1, 2003 and 2002, after giving effect to certain adjustments, including the issuance of Manhattan Pharmaceuticals common stock as part of the purchase price. For the purpose of this pro forma presentation, both Manhattan Pharmaceuticals and Manhattan Research s financial information is presented for the years ended December 31, 2003 and 2002, respectively. The unaudited pro forma condensed consolidated financial information does not necessarily reflect the results of operations that would have occurred had Manhattan Pharmaceuticals and Manhattan Research been a single entity during such periods.

	_	Year ended December 31, 2003	Year ended December 31, 2002
Revenues	\$	\$	
Net loss	\$	(6,160,455) \$	(2,966,731)

Weighted-average shares of common stock outstanding: Basic and diluted

23,362,396

20,123,779

Basic and diluted net loss per common share

\$ (0.26)
\$ (0.15)

#### MANHATTAN PHARMACEUTICALS, INC. and SUBSIDIARIES

(A Development Stage Company)

#### NOTES TO CONSOLIDATED FINANCIAL STATEMENTS December 31, 2003 and 2002

#### </R>

On August 22, 2003, the Company sold all if its remaining rights to its CT-3 technology to Indevus Pharmaceuticals, Inc. ( Indevus ), the Company s licensee, for aggregate consideration of approximately \$559,000. The purchase price was paid through a combination of cash and shares of Indevus common stock. On the same date, the Company settled its arbitration with Dr. Sumner Burstein, the inventor of the CT-3 technology, which includes a complete mutual release from all claims that either party had against the other. As a result of the sale of the Company s rights to the CT-3 technology to Indevus, the Company recorded a one-time charge of \$1,213,878 in 2003.

In addition, on August 8, 2003, Bausch & Lomb informed the Company that it had elected not to pursue its development of the Avantix technology, effective August 11, 2003. According to the terms of the Company s agreement with Bausch & Lomb, the Company may re-acquire the technology from Bausch & Lomb and sell or re-license the technology to a third party. The price to re-acquire the technology from Bausch & Lomb is 50% of the proceeds from a third party sale to a maximum of \$3,000,000. The Company has no further obligation under the agreement. As a result of Bausch & Lomb s decision not to develop the Avantix technology, the Company recorded a one-time charge of \$1,248,230 in 2003 for the impairment of the related intangible asset.

As a result of the events discussed in the two preceding paragraphs, as of December 31, 2003, all intangible assets were eliminated from the Company's consolidated financial statements and amortization of such intangible assets ceased.

As described above, the Company resulted from the February 21, 2003 reverse merger between Atlantic Technology Ventures, Inc., which was incorporated on May 18, 1993, and privately-held Manhattan Research Development, Inc., incorporated on August 6, 2001. The Company was incorporated in the State of Delaware. In connection with the merger, the former stockholders of Manhattan Research received a number of shares of Atlantic's common stock so that following the merger they collectively owned 80 percent of the outstanding shares. Upon completion of the merger, Atlantic changed its name to Manhattan Pharmaceuticals, Inc. and thereafter adopted the business of Manhattan Research Development.

The Company is a development stage biopharmaceutical company that holds an exclusive world-wide, royalty-free license to certain intellectual property related to oleoyl-estrone, which is owned by Oleoyl-Estrone Developments, SL (OED) of Barcelona, Spain. Oleoyl-estrone is an orally administered small molecule that has been shown to cause significant weight loss in pre-clinical animal studies regardless of dietary modifications. The Company also holds the worldwide, exclusive rights to proprietary lingual spray technology to deliver the drug propofol for proprocedural sedation prior to diagnostic, therapeutic or endoscopic procedures.

#### (2) Liquidity and Basis of Presentation

#### Liquidity

The Company has reported a net loss of \$1,037,320 for the year ended December 31, 2002 and a net loss of \$5,960,907 for the year ended December 31, 2003. The net loss from date of inception, August 6, 2001, to December 31, 2003 amounts to \$7,055,023.

#### MANHATTAN PHARMACEUTICALS, INC. and SUBSIDIARIES

(A Development Stage Company)

#### NOTES TO CONSOLIDATED FINANCIAL STATEMENTS December 31, 2003 and 2002

</R>

As discussed above, on February 21, 2003 the Company completed a reverse acquisition of privately held Manhattan Research Development, Inc. Management believes that the Company will continue to incur net losses through at least December 31, 2004. Based on the resources of the Company available at December 31, 2003, management believes that the Company will need additional equity or debt financing or will need to generate revenues during 2005 through licensing its products or entering into strategic alliances to be able to sustain its operations through 2005 until it can achieve profitability, if ever.

The Company s continued operations will depend on its ability to raise additional funds through various potential sources such as equity and debt financing, collaborative agreements, strategic alliances and its ability to realize the full potential of its technology in development. Additional funds may not become available on acceptable terms, and there can be no assurance that any additional funding that the Company does obtain will be sufficient to meet the Company s needs in the long term. Through December 31, 2003, a significant portion of the Company s financing has been through private placements of common and preferred stock and debt financing. Until and unless the Company s operations generate significant revenues, the Company will attempt to continue to fund operations from cash on hand and through the sources of capital previously described.

As described in Note 5, on November 7, 2003, the Company completed a private placement of 1,000,000 shares of its newly-designated Series A Convertible Preferred Stock at a price of \$10 per share, resulting in gross proceeds to the Company of \$10,000,000 (net proceeds \$9,046,176). Each share of Series A Convertible Preferred Stock is convertible at the holder s election into shares of the Company s common stock at a conversion price of \$1.10 per share. The conversion price of the Series A Convertible Preferred Stock was less than the market value of the Company s common stock on November 7, 2003. Accordingly, the Company recorded a charge for the beneficial conversion feature associated with the convertible preferred stock of \$418,182.

Under an equity-line-of-credit arrangement, Fusion Capital has committed to purchasing \$6,000,000 of the Company s common stock. The Company s stock price is currently below the \$3.40 minimum required in order for it to be able to sell shares of its common stock to Fusion, but if in the future its stock price exceeds this minimum, the Company may elect to sell shares of its common stock to Fusion under the equity-line-of-credit arrangement. In addition, in November 2001, Fusion Capital waived the \$3.40 minimum and purchased from the Company under the equity-line-of-credit arrangement 83,333 shares of its common stock at a price per share of \$1.20, representing an aggregate purchase price of \$100,000. Fusion Capital again waived the \$3.40 minimum in May 2002 and purchased 2,000 shares of common stock for an aggregate purchase price of \$1,667.

The purchase price for the common stock to be issued to Fusion Capital under the Company s equity-line-of-credit arrangement with Fusion Capital will fluctuate based on the closing price of the Company s common stock. Fusion Capital may at any time sell none, some or all of the shares of common stock purchased from the Company. Depending upon market liquidity at the time, sale by Fusion of shares the Company issues to them could cause the trading price of the Company s common stock to decline. Sale of a substantial number of shares of the Company s common stock by Fusion, or anticipation of such sales, could make it more difficult for the Company to sell equity or equity related securities in the future at a time and at a price that it might otherwise wish to effect sales. The Company currently has no plans to seek financing under this arrangement.

#### MANHATTAN PHARMACEUTICALS, INC. and SUBSIDIARIES

(A Development Stage Company)

#### NOTES TO CONSOLIDATED FINANCIAL STATEMENTS December 31, 2003 and 2002

</R>

On July 25, 2003, the Board of Directors adopted a resolution authorizing an amendment to the certificate of incorporation providing for a 1-for-5 combination. A resolution approving the 1-for-5 combination was thereafter consented to in writing by holders of a majority of the Company s outstanding common stock. The proposed 1-for-5 combination became effective on September 25, 2003. Accordingly, all share and per share information in these consolidated financial statements has been restated to retroactively reflect the 1-for-5 combination.

#### **Basis of Presentation**

The consolidated financial statements have been prepared in accordance with the provisions of Statement of Financial Accounting Standards (SFAS) No. 7, Accounting and Reporting by Development Stage Enterprises.

#### (3) Summary of Significant Accounting Policies

#### Use of Estimates

The preparation of financial statements in conformity with accounting principles generally accepted in the United States of America requires management to make estimates and assumptions that affect certain reported amounts of assets and liabilities and disclosure of contingent assets and liabilities at the date of the financial statements and the reported amounts of expenses during the reporting period. Actual results could differ from those estimates.

#### Research and Development

All research and development costs are expensed as incurred and include costs of consultants who conduct research and development on behalf of the Company and its subsidiaries. Costs related to the acquisition of technology rights and patents for which development work is still in process are expensed as incurred and considered a component of research and development costs.

#### Financial Instruments

At December 31, 2003 and 2002, the fair values of cash and cash equivalents, prepaid expenses, accounts payable and accrued expenses approximate carrying values due to the short-term nature of these instruments.

#### Income Taxes

Income taxes are accounted for under the asset and liability method. Deferred tax assets and liabilities are recognized for the future tax consequences attributable to temporary differences between financial statement carrying amounts of existing assets and liabilities, and their respective tax bases and operating loss and tax credit carryforwards. Deferred tax assets and liabilities are measured using enacted tax rates expected to apply to taxable income in the years in which those temporary differences are expected to be recovered or settled. The effect on deferred tax assets and liabilities of a change in tax rates is recognized in income in the period that includes the enactment date.

<R>

#### Cash and Cash Equivalents

The company considers all highly liquid investments with an original maturity of 90 days or less, when acquired, to be cash equivalents. </R>

<R>

#### MANHATTAN PHARMACEUTICALS, INC. and SUBSIDIARIES

(A Development Stage Company)

#### NOTES TO CONSOLIDATED FINANCIAL STATEMENTS December 31, 2003 and 2002

</R>

#### Computation of Net Loss per Common Share

Basic net loss per common share is calculated by dividing net loss applicable to common shares by the weighted-average number of common shares outstanding for the period. Diluted net loss per common share is the same as basic net loss per common share, since potentially dilutive securities from stock options, stock warrants and convertible preferred stock would have an antidilutive effect because the Company incurred a net loss during each period presented. The amounts of potentially dilutive securities excluded from the calculation were 15,420,033 and 3,541,197 in 2003 and 2002 respectively.

#### Stock-Based Compensation

Statement of Financial Accounting Standards No. 123, *Accounting for Stock-Based Compensation* (SFAS 123), provides for the use of a fair value based method of accounting for employee stock compensation. However, SFAS 123 also allows an entity to continue to measure compensation cost for stock options granted to employees using the intrinsic value method of accounting prescribed by Accounting Principles Board Opinion No. 25, *Accounting for Stock Issued to Employees* (APB 25), which only requires charges to compensation expense for the excess, if any, of the fair value of the underlying stock at the date a stock option is granted (or at an appropriate subsequent measurement date) over the amount the employee must pay to acquire the stock, if such amounts differ materially from historical amounts. The Company has elected to continue to account for employee stock options using the intrinsic value method under APB 25. By making that election, it is required by SFAS 123 and SFAS 148, Accounting for Stock-Based Compensation Transition and Disclosure to provide pro forma disclosures of net income (loss) and earnings (loss) per share as if a fair value based method of accounting had been applied.

Had compensation costs been determined in accordance with the fair value method prescribed by SFAS No. 123 for all options issued to employees and amortized over the vesting period, the Company s net loss applicable to common shares and net loss per common share (basic and diluted) for plan options would have been increased to the pro forma amounts indicated below.

	2003	2002
Net loss per common share, as reported	\$ (5,960,907)	\$ (1,037,320)
Deduct:		
Total stock-based employee compensation expense determined		
under fair value method		
		(302,974
		(603,259
)		

\$	(6,263,881
) \$	
)	(1,640,579
Net loss per common share basic	
As reported	
\$	(0.28
) \$	
) Pro forma	(0.08
	(0.28
)	(0.20

The fair value of each option granted is estimated on the date of the grant using the Black-Scholes option pricing model with the following assumptions used for the grants in 2003 and 2002: dividend yield of 0%; expected volatility of 82% for 2003 and 147% for 2002; risk-free interest rate of 3.2% for 2003 and 4.0% for 2002; and expected lives of eight years for each year presented.

F-21

)

(0.13)

#### MANHATTAN PHARMACEUTICALS, INC. and SUBSIDIARIES

(A Development Stage Company)

# <R>NOTES TO CONSOLIDATED FINANCIAL STATEMENTS December 31, 2003 and 2002

#### Financial Instruments

At December 31, 2003 and 2002, the fair values of cash and cash equivalents, prepaid expenses, accounts payable and accrued expenses approximate carrying values due to the short-term nature of these instruments.

#### Marketable Securities

Marketable equity securities are carried at market value since they are considered available-for-sale. The following is a summary of the Company s marketable equity securities:

	Cost	Unrealized Holding loss	Fair value
Indevus Pharmaceuticals, Inc. common stock	\$ 359,907	\$ (7,760)	\$ 352,147

Unrealized loss (and gain, if any) is excluded from operations and included in accumulated other comprehensive income (loss). The Company s comprehensive loss for 2003 was \$5,968,667.

#### (4) Property and Equipment

Property and equipment consists of the following at December 31:

	 2003	2002
Property and equipment Less accumulated depreciation	\$ 27,054 (19,033)	
Net property and equipment	\$ 8,021	

#### (5) Stockholders Equity

#### Common Stock

The Company issued 10,167,740 shares of common stock to investors during December 2001 for subscriptions receivable of \$4,000 or \$0.0004 per share. During 2002, the Company received the \$4,000.

#### MANHATTAN PHARMACEUTICALS, INC. and SUBSIDIARIES

(A Development Stage Company)

#### <R>NOTES TO CONSOLIDATED FINANCIAL STATEMENTS December 31, 2003 and 2002

In August 2002, the Company entered into one-year agreements with four consultants and issued options to these consultants to purchase 101,678 shares of the Company's common stock at an exercise price of \$.0039 per share expiring in August 2007. The Company valued these options at \$60,589, using the minimum value method, and is amortizing the expense through August 2003. Therefore, the Company expensed \$22,721 in 2002 and \$37,868 in 2003. During 2002 and 2003 no options were exercised.

During 2002, the Company commenced a private placement and sold 239,450 shares of common stock at \$8 (\$0.63 post merger) per share and received proceeds of \$1,704,318, net of expenses of \$211,281. These shares converted into 3,043,332 shares of the Company s common stock when the Company completed the reverse acquisition of Manhattan Research as described below. In addition, each investor received warrants equal to 10% of the number of shares of common stock purchased and, accordingly, Manhattan Research issued warrants to purchase 23,945 shares of common stock in 2002 in connection with the private placement. Upon the merger, these converted into warrants to purchase approximately 304,000 shares of the Company s common stock. Each warrant had an exercise price of \$8 per share, which post merger converted to approximately \$0.63. These warrants expire in 2007.

During January and February 2003, the Company sold an additional 104,000 shares of common stock at \$8 (\$0.63, post merger) per share and warrants to purchase 10,400 shares of common stock exercisable at \$8 (\$0.63 post merger) through the private placement and received net proceeds of \$743,691. These shares converted into 1,321,806 shares of the Company s common stock when the Company completed its reverse acquisition of Manhattan Research. The warrants to purchase 10,400 shares of common stock converted into warrants to purchase 132,181 common shares of the Company.

In addition, in connection with the private placement, the Company issued to Joseph Stevens & Co., Inc., a NASD-member broker-dealer, warrants to purchase 130,511 shares of its common stock that are exercisable at \$8 (\$0.63 post merger) per share and expire in 2008. Upon the merger, these warrants converted into warrants to purchase 1,658,753 shares of common stock of the Company.

#### Series A Preferred Stock

On November 7, 2003, the Company completed a private placement of 1,000,000 shares of its newly-designated Series A Convertible Preferred Stock at a price of \$10 per share, resulting in gross proceeds to the Company of \$10,000,000 (net proceeds \$9,046,176). Each share of Series A Convertible Preferred Stock is convertible at the holder s election into shares of the company s common stock at a conversion price of \$1.10 per share. The conversion price of the Series A Convertible Preferred Stock was less than the market value of the Company s common stock on November 7, 2003. Accordingly, the Company recorded a charge for the beneficial conversion feature associated with the convertible preferred stock of \$418,182. The Series A Convertible Preferred Stock has a payment-in-kind dividend of 5 percent.

On all matters submitted for stockholder approval, each share of Series A stock is entitled to such number of votes as is equal to the number of common shares into which such preferred shares are then convertible. In addition, so long as at least 50 percent of the number of Series A shares originally issued are outstanding, the affirmative vote of at least two-thirds of all outstanding Series A shares voting separately as a class shall be necessary to permit, effect any one or more of the following:

#### <R>

#### MANHATTAN PHARMACEUTICALS, INC. and SUBSIDIARIES

(A Development Stage Company)

NOTES TO CONSOLIDATED FINANCIAL STATEMENTS

December 31, 2003 and 2002

#### </R>

- the amendment, alteration or repeal of any provision of our certificate of incorporation or bylaws so as to adversely affect the relative rights and preferences of the Series A stock;
- 1 the declaration or payment of any dividend or distribution on any securities of the Company other than the Series A stock;
- the authorization, issuance or increase of any security ranking prior to or on parity with the Series A stock in connection with a dissolution, sale of all or substantially all of our assets or other Liquidation Event, or with respect to the payment of any dividends or distributions;
- 1 the approval of any Liquidation Event; and
- the effect any amendment of our certificate of incorporation or bylaws that would materially adversely affect the rights of the Series A stock.

The proceeds from the private placement will be used to fund clinical and non-clinical research and development, working capital and general corporate purposes. Maxim Group, LLC of New York, together with Paramount Capital, Inc., a related party, acted as the placement agents in connection with the private placement.

#### (6) Stock Options

#### 2003 Stock Option Plan

In December 2003 the Company established the 2003 Stock Option Plan (the 2003 Plan), which provides for the granting of up to 5,400,000 options to officers, directors, employees and consultants for the purchase of stock. No grants were made under this plan in 2003.

#### 1995 Stock Option Plan

In July 1995, the Company established the 1995 Stock Option Plan (the 1995 Plan), which provided for the granting of up to 130,000 options to officers, directors, employees and consultants for the purchase of stock. In July 1996, the 1995 Plan was amended to increase the total number of shares authorized for issuance by 60,000 shares to a total of 190,000 shares and beginning with the 1997 calendar year, by an amount equal to one percent (1%) of the shares of common stock outstanding on December 31 of the immediately preceding calendar year. At December 31, 2003 and 2002, 298,767 and 264,770 shares were authorized for issuance. The options have a maximum term of 10 years and vest over a period determined by the Company s Board of Directors (generally 4 years).

During 2002, the Company granted employees and directors an aggregate of 32,000 Plan options. All stock options granted during 2002 and 2001 were granted at the quoted market price on the date of grant.

#### MANHATTAN PHARMACEUTICALS, INC. and SUBSIDIARIES

(A Development Stage Company)

#### NOTES TO CONSOLIDATED FINANCIAL STATEMENTS December 31, 2003 and 2002

Also, during 2002, the Company granted to employees an aggregate of 400,000 options outside of the 1995 Plan. Of these options, 95,000 options represent the annual issuance of stock options to employees on terms similar to those of prior year. They vest 25% upon issuance and the remaining options vest in 25% increments on an annual basis. In addition, 190,000 of these options were issued as incentive options and will vest upon the earlier of the achievement of certain milestones by the Company or five years. The remaining 115,000 options were issued and fully vested in March 2002 as part of voluntary revisions to compensation arrangements with certain employees, which principally resulted in the employees deferring a significant portion of their salary. Initially, this deferred salary was payable on the earlier of the Company s discretion, the employee s termination, and, in certain cases, at the conclusion of the employee s contracts and as such the Company continued to accrue for those salary costs. The 400,000 options were granted at the stock price on the date of issuance, and are exercisable for a period of ten years regardless of whether the grantee continues to be employed by the Company.

A summary of the status of the Company s stock options as of December 31, 2003 and 2002 and changes during the years then ended is presented below:

	2003				2002		,
	Shares		Weighted average exercise price		Shares		Weighted average exercise price
Outstanding at beginning of							
year	689,840	\$	5.00		262,640	\$	12.00
Granted	876,490		0.40		432,000		1.20
Cancelled	(173,640)		8.43		(4,800)		47.50
Outstanding at end of year	1,392,690	\$	1.68		689,840	\$	5.00
Options exercisable at							
year-end	398,617				426,673		
Weighted-averagefair value of options	\$ 0.06			\$			
granted during the year					0.05		
	F-25						

#### <R>MANHATTAN PHARMACEUTICALS, INC. and SUBSIDIARIES</R>

(A Development Stage Company)

Notes to Consolidated Financial Statements December 31, 2003 and 2002

The following table summarizes the information about stock options outstanding at December 31, 2003:

Exercise price	Number outstanding	Donatata		
		Remaining contractual life (years)		
		Number of options exercisable		
\$				
				0.400
				876,090
				9.16
				0.425
				400
				9.15
				1.000
				115,000
				8.25
				115,000

235,000 8.14 142,500 1.250 32,000 8.08 15,667 3.050 800 7.61 800 4.375 55,000 7.15 46,250 6.565 10,000 5.61 10,000 6.875 2,000 5.41 2,000 7.500 10,000 5.81 10,000

1.250

8.750 800 5.73 800 11.565 400 4.66 400 15.938 10,800 6.75 10,800 16.250 2,000 4.61 2,000 20.938 39,600 6.28 39,600 30.470 2,000 6.22 2,000 35.000 400 3.46 400

400	
2.56	
400	
1,392,690	
398,617	

#### (7) Stock Warrants Relating to Atlantic Technology Ventures, Inc.

As of December 31, 2003, the Company had a total of 348,901 warrants outstanding relating to Atlantic Technology Ventures, Inc. The prices of these warrants range from \$2.95 to approximately \$27. These warrants expire between 2005 and 2007.

#### (8) Related-Party Transactions

In 2003 and 2002 the Company entered into consulting agreements with certain members of its Board of Directors. These agreements require aggregate payments of \$10,417 per month. Consulting expense under these agreements was approximately \$125,000 and \$37,500 for the years ended December 31, 2003 and 2002, respectively.

#### NovaDel Pharma Inc.

As discussed in Note 10, pursuant to the terms of a license agreement dated April 4, 2003 by and between the Company and NovaDel Pharma Inc., the Company has the rights to develop NovaDel s proprietary lingual spray technology to deliver propofol for preprocedural sedation. The license agreement with NovaDel requires the Company to make certain license and milestone payments, as well as pay royalties. During 2003, the Company paid aggregate license fees of \$500,000 to NovaDel under the license agreement. Lindsay A. Rosenwald, who beneficially owns more than 10 percent of the Company s common stock, also beneficially owns in excess of 20 percent of the common stock of NovaDel and may therefore be deemed to be an affiliate of that company.

37 500

#### <R>MANHATTAN PHARMACEUTICALS, INC. and SUBSIDIARIES</R>

(A Development Stage Company)

Notes to Consolidated Financial Statements December 31, 2003 and 2002

#### Paramount BioCapital, Inc.

Three members of the Company s board of directors, Joshua Kazam, David Tanen and Michael Weiser, are also employees of Paramount BioCapital, Inc. or one of its affiliates. The sole shareholder of Paramount BioCapital, Inc. is Lindsay A. Rosenwald, M.D. Dr. Rosenwald beneficially owns approximately 11 percent of the Company s common stock. In November 2003, the Company paid to Paramount BioCapital approximately \$460,000 as commissions earned in consideration for placement agent services rendered in connection with the private placement of the Company s Series A Convertible Preferred Stock, which amount represented 7 percent of the shares sold by Paramount BioCapital in the offering. In addition, in January 2004, the Company paid approximately \$260,000 as commissions earned in consideration for placement agent services rendered by Paramount BioCapital in connection with a private placement of the Company s common stock, which amount represented 7 percent of the shares sold by Paramount BioCapital in the private placement. In connection with both private placements and as a result of their employment with Paramount BioCapital, Mr. Kazam and Dr. Weiser were allocated 5-year placement agent warrants to purchase 60,174 and 103,655 shares of the Company s common stock, respectively, at a price of \$1.10 per share.

#### (9) Income Taxes

There was no current or deferred tax expense for the years ended December 31, 2003 and 2002 because of the Company s operating losses.

The components of deferred tax assets and deferred tax liabilities as of December 31, 2003 and 2002 are as follows:

	2003	2002
Deferred tax assets:		
Tax loss carryforwards	\$1,889,000	\$348,000
Research and development credit	51,000	21,000
License costs	84,000	87,000
Gross deferred tax assets	2,024,000	456,000
Less valuation allowance	(2,024,000)	(456,000)
Net deferred tax assets	\$	\$

#### <R>MANHATTAN PHARMACEUTICALS, INC. and SUBSIDIARIES</R>

(A Development Stage Company)

Notes to Consolidated Financial Statements December 31, 2003 and 2002

The reasons for the difference between actual income tax benefit for the years ended December 31, 2003 and 2002 and the amount computed by applying the statutory federal income tax rate to losses before income tax benefit are as follows:

		2003			2002
	Amount	% of pretax loss	A	mount	% of pretax loss
Income tax benefit at statutory rate	\$ (2,027,000)	(34.0%)	\$	(353,000)	(34.0%)
State income taxes,net of Federal tax	(354,000)	(5.9%)		(60,000)	(5.8%)
Change in valuation allowance	1,568,000	26.3%		434,000	41.8%
Credits generatedin current year	(30,000)	(0.5%)		(21,000)	(2.0%)
Impairment of intangible assets	424,000	7.1%			%
Loss on sale ofintangible assets	412,000	6.9%			%
Other, net	\$ 7,000				

Income tax benefit


\$

0.1%

% \$
%

A valuation allowance is provided when it is more likely than not that some portion or all of the deferred tax assets will not be realized. The net change in the total valuation allowance for the years ended December 31, 2003 and 2002 was an increase of \$1,568,000 and \$434,000, respectively. The tax benefit assumed using the federal statutory tax rate of 34% has been reduced to an actual benefit of zero due principally to the aforementioned valuation allowance.

At December 31, 2003, the Company had potentially utilizable federal and state net operating loss tax carryforwards of approximately \$4,723,000. The net operating loss carryforwards expire in various amounts through 2023 for federal and state tax purposes. The Tax Reform Act of 1986 contains provisions, which limit the ability to utilize net operating loss carryforwards in the case of certain events including significant changes in ownership interests. As a result of the merger with Manhattan Research Development, Inc. in February 2003, the Company incurred a significant change in its ownership, limiting its ability to utilize net operating loss carryforwards to approximately \$100,000 annually. If the Company has taxable income in the future which exceeds this permissible annual net operating loss carryforward, the Company would incur a federal income tax liability even though net operating loss carryforwards would be available in future years. At December 31, 2003, the Company also had research and development credit carryforwards of approximately \$51,000 for federal tax purposes which expire in various amounts through 2023.

#### (10) License and Consulting Agreements

#### <R>MANHATTAN PHARMACEUTICALS, INC. and SUBSIDIARIES</R>

(A Development Stage Company)

Notes to Consolidated Financial Statements December 31, 2003 and 2002

On February 15, 2002, the Company entered into a License Agreement (the "License Agreement") with OED. Under the terms of the License Agreement, OED granted to the Company a world-wide license to make, use, lease and sell the products incorporating the licensed technology (see Note 1). OED also granted to the Company the right to sublicense to third parties the licensed technology or aspects of the licensed technology with the prior written consent of OED. OED retains an irrevocable, nonexclusive, royalty-free right to use the licensed technology solely for its internal, noncommercial use. The License Agreement shall terminate automatically upon the date of the last to expire patent contained in the licensed technology or upon the Company's bankruptcy. OED may terminate the License Agreement in the event of a material breach by the Company that is not cured within the notice period. The Company may terminate the License Agreement for any reason upon 60 days notice.

Under the License Agreement, the Company agreed to pay to OED certain licensing fees which are being expensed as they are incurred. Through December 31, 2003, the Company paid \$175,000 in licensing fees which is included in 2002 research and development expense. In addition, pursuant to the License Agreement, the Company issued 1,000,000 shares of its common stock to OED. The Company valued these shares at their then estimated fair value of \$1,000.

In connection with the License Agreement, the Company has agreed to future milestone payments to OED as follows:

(i) \$250,000 upon the treatment of the first patient in a Phase I clinical trial under a Company-sponsored investigational new drug application ("IND"); (ii) \$250,000 upon the treatment of the first patient in a Phase II clinical trial under a Company-sponsored IND; (iii) \$750,000 upon the first successful completion of a Company-sponsored Phase II clinical trial under a Company-sponsored IND; (iv) \$2,000,000 upon the first successful completion of a Company-sponsored Phase III clinical trial under a Company sponsored IND; and (v) \$6,000,000 upon the first final approval of the first new drug application for the first licensed product by the United States Food and Drug Administration.

In addition to the License Agreement, the Company entered into a consulting agreement with OED. The agreement became effective in February 2002, at a fee of \$6,250 per month, and will terminate when the License Agreement terminates. The fees associated with the consulting agreement are expensed as incurred. OED agreed to serve as a member of the Company's Scientific Advisory Board and to render consultative and advisory services to the Company. Such services include research, development and clinical testing of the Company's technology as well as the reporting of the findings of such tests, assistance in the filing of patent applications and oversight and direction of efforts in regards to personnel for clinical development.

In April 2003, the Company entered into a license and development agreement with NovaDel Pharma, Inc. (NovaDel), a company with significant common stockholders with the Company, under which the Company received certain worldwide, exclusive rights to develop and commercialize products related to NovaDel s proprietary lingual spray technology for delivering propofol for pre-procedural sedation. Under the terms of this agreement, the Company agreed to use its commercially reasonable efforts to develop and commercialize the licensed products, to obtain necessary regulatory approvals and to thereafter exploit the licensed products. The agreement also provides that NovaDel will undertake to perform, at the Company s expense, a substantial portion of the development activities, including, without limitation, preparation and filing of various applications with applicable regulatory authorities. Holders of a significant portion of the Company s common stock own a significant portion of the common stock of NovaDel.

#### <R>MANHATTAN PHARMACEUTICALS, INC. and SUBSIDIARIES</R>

(A Development Stage Company)

Notes to Consolidated Financial Statements December 31, 2003 and 2002

In consideration for our rights under the NovaDel license agreement, we paid NovaDel an initial license fee of \$500,000 upon the completion of our \$10 million private placement of Series A Convertible Preferred Stock in November 2003. In addition, the license agreement requires us to make certain milestone payments as follows: \$1,000,000 payable following the date that the first IND for lingual spray propofol is accepted for review by the FDA; \$1,000,000 following the date that the first European Marketing Application is accepted for review by any European Union country; \$2,000,000 following the date when the first filed NDA for lingual spray propofol is approved by the FDA; \$2,000,000 following the date when the first filed European Marketing Application for lingual spray propofol is accepted for review; \$1,000,000 following the date on which an application for commercial approval of lingual spray propofol is approved by the appropriate regulatory authority in each of Australia, Canada, Japan and South Africa; and \$50,000 following the date on which an application for commercial approval for lingual spray propofol is approved in any other country (other than the U.S. or a member of the European Union).

In addition, the Company is obligated to pay to NovaDel an annual royalty based on a fixed rate of net sales of licensed products, or if greater, the annual royalty is based on the Company something received from the sale of licensed products at a rate that is twice the net sales rate. In the event the Company sublicenses the licensed product to a third party, the Company is obligated to pay royalties based on a fixed rate of fees or royalties received from the sublicensee until such time as the Company recovers its out-of-pocket costs, and thereafter the royalty rate doubles. Because of the continuing development efforts required of NovaDel under the agreement, the royalty rates are substantially higher than customary for the industry. The Company is also required to pay an up-front fee in installments contingent on whether the Company receives certain amounts through financings, revenues or otherwise. Through December 31, 2003, the Company has paid and expensed \$500,000 of such up-front fee.

NovaDel may terminate the agreement (i) upon 10 days notice if the Company fails to make any required milestone or royalty payments, or (ii) if the Company becomes bankrupt or if a petition in bankruptcy or insolvency is filed and not dismissed within 60 days or if the Company becomes subject to a receiver or trustee for the benefit of creditors. Each party may terminate the agreement upon 30 days written notice and an opportunity to cure in the event the other party committed a material breach or default. The Company may also terminate the agreement for any reason upon 90 days notice to NovaDel.

On August 22, 2003, the Company sold all of its remaining rights to its CT-3 technology to Indevus Pharmaceuticals, Inc. ( Indevus ), the Company s licensee, for aggregate consideration of approximately \$559,000. The purchase price was paid through a combination of cash and shares of Indevus common stock. On the same date, the Company settled its arbitration with Dr. Sumner Burstein, the inventor of the CT-3 technology, which includes a complete mutual release from all claims that either party had against the other. As a result of the sale of the Company s rights to the CT-3 technology to Indevus, the Company recorded a one-time charge of \$1,213,878 in 2003.

#### <R>MANHATTAN PHARMACEUTICALS, INC. and SUBSIDIARIES</R>

(A Development Stage Company)

Notes to Consolidated Financial Statements December 31, 2003 and 2002

On August 8, 2003, Bausch & Lomb informed the Company that it had elected not to pursue its development of the Avantix technology effective August 11, 2003. According to the terms of Company s agreement with Bausch & Lomb, the Company may re-acquire the technology from Bausch & Lomb and sell or re-license the technology to a third party. The price to re-acquire the technology from Bausch & Lomb is 50 percent of the proceeds from a third party sale to a maximum of \$3 million. The Company has no further obligation under the agreement. As a result of Bausch & Lomb s decision not to develop the Avantix technology, the Company recorded a one-time charge of \$1,248,230 in 2003 for the impairment of the related intangible asset.

#### (11) Commitments and Contingencies

#### Legal Proceedings

The Company is currently not party to any claims or lawsuits.

#### **Employment Agreements**

The Company entered into employment agreements with two executives during 2003. These agreements as amended provide for the payment of base salaries totaling \$475,000 as well as performance-based bonuses. The agreements range in term from one to two years.

#### Consulting Agreements

The Company has month to month agreements with certain consultants requiring aggregate monthly payments of \$20,834.

#### (12) Subsequent Events

On January 13, 2004, the Company completed a private placement of 3,368,637 shares of its common stock at a per share price of \$1.10. After deducting commissions and other expenses relating to the private placement, the Company received aggregate net proceeds of approximately \$3,444,000. The Company also issued to the placement agent engaged in connection with the private placement a 5-year warrant to purchase 336,864 shares of common stock at a price of \$1.10 per share.

The proceeds from the private placement will be used to fund clinical and non-clinical research and development, working capital and general corporate purposes. Paramount Capital, Inc., acted as the placement agent in connection with the private placement. Three of the Company s Directors are also employees of Paramount Capital, Inc., a related party.

#### REPORT OF INDEPENDENT REGISTERED PUBLIC ACCOUNTING FIRM

The Board of Directors and Stockholders Manhattan Pharmaceuticals, Inc. (formerly known as Atlantic Technology Ventures, Inc.)

#### <R>

We have audited the accompanying consolidated balance sheet of Manhattan Pharmaceuticals, Inc. (formerly known as Atlantic Technology Ventures, Inc.) and Subsidiaries (A Development Stage Company) as of December 31, 2002, and the related consolidated statements of operations, stockholders equity (deficiency) and cash flows for the year then ended and for the period from July 13, 1993 (date of inception) to December 31, 2002. These consolidated financial statements are the responsibility of the Company's management. Our responsibility is to express an opinion on the consolidated financial statements referred to above based on our audit. The consolidated financial statements of Manhattan Pharmaceuticals, Inc. for the period of July 13, 1993 (inception) to December 31, 2001 were audited by other auditors whose report, dated March 22, 2002, expressed on unqualified opinion on those statements with an explanatory paragraph relating to the Company's ability to continue as a going concern.

We conducted our audit in accordance with the standards of the Public Company Accounting Oversight Board (United States). Those standards require that we plan and perform the audit to obtain reasonable assurance about whether the financial statements are free of material misstatement. An audit includes examining, on a test basis, evidence supporting the amounts and disclosures in the financial statements. An audit also includes assessing the accounting principles used and significant estimates made by management, as well as evaluating the overall financial statement presentation. We believe that our audit provides a reasonable basis for our opinion.

In our opinion, based on our audit and, for the period from July 13, 1993 to December 31, 2001, on the report of the other auditors, the consolidated financial statements referred to above present fairly, in all material respects, the financial position of Manhattan Pharmaceuticals, Inc. (formerly known as Atlantic Technology Ventures, Inc.) and Subsidiaries (A Development Stage Company) as of December 31, 2002, and their results of operations and cash flows for the year then ended and for the period from July 13, 1993 (date of inception) to December 31, 2002, in conformity with accounting principles generally accepted in the United States of America.

#### </R>

The consolidated financial statements referred to above have been prepared assuming that the Company will continue as a going concern. As discussed in Note 1 to the consolidated financial statements, the Company has suffered recurring losses from operations and has limited liquid resources. Such matters raise substantial doubt about its ability to continue as a going concern. Management's plans in regard to these matters are also described in Note 1. The consolidated financial statements referred to above do not include any adjustments that might result from the outcome of this uncertainty.

/s/ J.H. Cohn LLP Roseland, New Jersey February 14, 2003, except for Notes 1 and 14 which are as of February 21, 2003 and Note is as of March 1, 2003

#### REPORT OF INDEPENDENT REGISTERED PUBLIC ACCOUNTING FIRM

The Board of Directors and Stockholders Manhattan Pharmaceuticals, Inc. (formerly Atlantic Technology Ventures, Inc.):

We have audited the accompanying consolidated statements of operations, stockholders equity (deficiency) and cash flows of Manhattan Pharmaceuticals, Inc. (formerly Atlantic Technology Ventures, Inc.) and subsidiaries (a development stage company) for the year ended December 31, 2001, and for the period from July 13, 1993 (inception) to December 31, 2001. These consolidated financial statements are the responsibility of the Company s management. Our responsibility is to express an opinion on these consolidated financial statements based on our audits.

We conducted our audits in accordance with the standards of the Public Company Accounting Oversight Board (United States). Those standards require that we plan and perform the audit to obtain reasonable assurance about whether the financial statements are free of material misstatement. An audit includes examining, on a test basis, evidence supporting the amounts and disclosures in the financial statements. An audit also includes assessing the accounting principles used and significant estimates made by management, as well as evaluating the overall financial statement presentation. We believe that our audits provide a reasonable basis for our opinion.

In our opinion, the consolidated financial statements referred to above present fairly, in all material respects, the results of operations and the cash flows of Manhattan Pharmaceuticals, Inc. (formerly Atlantic Technology Ventures, Inc.) and subsidiaries (a development stage company) for the year ended December 31, 2001, and for the period from July 13, 1993 (inception) to December 31, 2001, in conformity with accounting principles generally accepted in the United States of America.

The accompanying consolidated financial statements have been prepared assuming that the Company will continue as a going concern. As discussed in Note 1 to the consolidated financial statements, the Company has suffered recurring losses from operations and has limited liquid resources that raise substantial doubt about its ability to continue as a going concern. Management s plans in regard to these matters are also described in Note 1. The consolidated financial statements do not include any adjustments that might result from the outcome of this uncertainty.

/s/ KPMG LLP KPMG LLP

Short Hills, New Jersey March 22, 2002

# MANHATTAN PHARMACEUTICALS, INC. (FORMERLY ATLANTIC TECHNOLOGY VENTURES, INC.) AND SUBSIDIARIES

(A Development Stage Company) Consolidated Balance Sheet

	As of D	ecember 31, 2002
Assets		
Current assets:		
Cash and cash equivalents	\$	116,291
Prepaid expenses		58,630
Total current assets		174,921
Property and equipment, net		55,881
Other assets		19,938
Total assets	\$	250,740
Liabilities and Stockholders' Deficiency		
Current liabilities:		
Accounts payable and accrued expenses	\$	577,732
Stockholders deficiency Preferred stock, \$.001 par value. Authorized 10,000,000 shares; 1,375,000 shares designated as Series A convertible preferred stock		
Series A convertible preferred stock, \$.001 par value.		
Authorized 1,375,000 shares; 379,152 shares issued and outstanding, (liquidation preference aggregating	g \$4,928,976)	
		37
Convertible preferred stock warrants, 112,896 issued and outstanding		
		520,26
Common stock, \$.001 par value. Authorized 50,000,000 shares; 16,989,596 shares issued and outstanding		
		16,99

Additional paid-in capital

	27,410,717
Deficit accumulated during development stage	
)	(28,275,341
Total stockholders' deficiency	
)	(326,992
Total liabilities and stockholders deficiency	
\$	250,740
See accompanying notes to consolidated financial statements.	
F-34	

# $\begin{array}{c} \text{MANHATTAN PHARMACEUTICALS, INC. (FORMERLY ATLANTIC TECHNOLOGY VENTURES, INC.)} \\ \text{AND SUBSIDIARIES} \end{array}$

(A Development Stage Company) Consolidated Statements of Operations

> Cumulative period from July 13, 1993(inception) to

#### Years Ended December 31,

December 31,		
	2002	
	2001	
	2002	
Revenues:		
Development revenue		
\$		
\$		2,461,922
\$		
		8 713 720

License revenue	700 000
	500,000
	3,000,000
Grant revenue	
	250,000
	616,659
Total revenues	
	500,000
	2,711,922
	12,330,379
Costs and expenses:	
Cost of development revenue	
	2,082,568
	7,084,006
Research and development	

	539,752
	886,716
	10,931,378
Acquired in-process research and development	
	2,653,382
General and administrative	
	1,519,008
	2,771,407
Compensation expense (benefit) relating to stock warrants (general and administrative), net	20,193,641
	(5,845
	78,611
	1,093,631
License fees	
	173,500
Total operating expenses	
	2,052,915
	5,819,302
	42,129,538

Operating loss	
)	(1,552,915
)	(3,107,380
	(29,799,159
Other (income) expense:	
Interest and other income	
)	(11,212
)	(42,010
	(1,304,358
) Gain on sale of Optex assets	
	(2,569,451
)	(2,569,451
) Loss on sale of Gemini assets	(2,309,431
	334,408
	334,408

Interest expense	
	625,575
Equity in loss of affiliate	
Equity in loss of arritate	
	67,344
	146,618
	140,010
Loss on disposition of assets	
	5,232
	5,232
Distribution to minority shareholders	
	837,274
	837,274
Total other (income) expense	
	(5,980
	(1,372,435
	(1,924,702

)

)

Net loss	
\$	(1,546,935
) \$	(1,540,955
	(1,734,945
) \$	(27,874,457
)	
Imputed convertible preferred stock dividend	
	600,000
	5,931,555
Dividend paid upon repurchase of Series B	
	167,127
	400,884
Preferred stock dividend issued in preferred shares	
	65,760
	107,449
	1,456,272
Net loss applicable to common shares	
\$	
	(1,612,695

) \$	(2,609,521
) \$	
)	(35,663,168
	_
Net loss per common share:	
Basic and diluted	
<b>\$</b> )	(0.10
) \$	(0.36
Weighted average shares of common stock outstanding:	
Basic and diluted	
	16,959,829

	7,209,916
See accompanying notes to consolidated financial statements.	
E.35	

#### MANHATTAN PHARMACEUTICALS, INC. (FORMERLY ATLANTIC TECHNOLOGY VENTURES, INC.) AND SUBSIDIARIES

(A Development Stage Company) 

_	Serie conve preferre	rtible	Series B convertible preferred sto	le	Convertible preferred ock warrants	Commo	on stock	Commo subsc			Deficit accumulated		Common		То
_	Shares	Amoun	t Shares Amo	unt Nu	ımber Amount	Shares	Amount	Number			during development stage		d stock subscriptions sation receivable	Treasury stock	stockh equity(de
stock d at share ember			\$	\$	\$		\$	5,231	\$5	6,272			(6,277)	)	
mmon \$.001			,	Ψ				0,201	ΨĐ	0,272			(0,=11)	,	
1						84	ł			101					
d d stock er															
gust						860	) 1	12		52,374			(750)	)	
of stock ions						5,061		(5,061)					6,809		
of						3,001		(3,001)	(3)				0,00		
r 1995										300,000					
mmon															
at \$4															
r 1995 sts of															
of 10)						1,872,750	) 1,873			6,034,827					(
ion of notes nd d nterest															
on															
r 1995						785,234	1 785			2,441,519					
ase of stock						(269)	)							(3	24)
ation															
grant ptions										208,782		(144,	000)		
tion of															
ation											(4,880,968)		2,000		(4
-											( , , . , . ,				
ıt r 31,						2,663,720	2,664	182		9,043,875	(4,880,968)	(132,	000) (218)	) (3	24)

of											
April						139,000					
mmon						107,000					
at share, 996 sts of of			250,000	250		1,452,063					
tion of								20,000			
ation							(3,557,692)	28,800			(3
ıt r 31,			2,913,720	2,914	182	10,634,938	(8,438,660)	(103,200)	(218)	(324)	2
le stock r unit,											
	1,237,200	1,237				10,611,947					10
nerger on of			103,200	103		657,797					
to stock	(22,477)	(22)	47,651	48		(26)					
of le stock	(22, )	(22,	123,720 570,143								
of			123,120 310,143			(570,143)					
tion of						159,202					
ation								28,800			
le stock						(3,703,304)					(3.
le											
stock						3,703,304					3
							(5,151,396)				(5
	1,214,723	1,215	123,720 570,143 3,064,571	3,065	182	21,493,715	(13,590,056)	(74,400)	(218)	(324)	8
on of to			1 2/7 017			(700)					
stock of	(584,265)	(585)	1,367,817	1,367		(782)					
of	2,010	2	(6,525) (30,069)			30,067					
			70,000	70		52,430					
of			1,000	1		5,499					
related f stock						81,952					

tion of	
ation	74,400
1-	
le stock	
Stock	(1,628,251) (1
le	
stock	
	1,628,251
	(2,753,528) (2
	F-36
_	

# $\begin{array}{c} \text{MANHATTAN PHARMACEUTICALS, INC. (FORMERLY ATLANTIC TECHNOLOGY VENTURES, INC.)} \\ \text{AND SUBSIDIARIES} \end{array}$

(A Development Stage Company) Consolidated Statements of Stockholders Equity (Deficiency)

Series A convertible preferred stock
Series B convertible preferred stock
Convertible preferred stock warrants
Common Stock
Common Stock subscribed
Additional paid-in
Deficit accumulated during development
Deferred compen-
Common stock subscrip- tions
Treasury
Total stockholders equity

Shares	
Amount	
Shares	
Amount	
Number	
Amount	
Shares	
Amount Number	
Amount	
capital	
stage	
sation	
receivable	
stock	
(deficiency)	

Balance at December 31, 1998 632,468 632 117,195 540,074 4,503,388 4,503 182 21,662,881 (16,343,584) (218)(324) 5,863,964 Conversion of preferred to common stock (95,599)(95) 312,602 313 (218)Preferred stock dividend 73,219 73 (391) (318)Net loss

Form SB-2/A	Edgar Filing: MANHATTAN PHARMACEUTICALS INC - F
(2,446,515)	
(2,446,515)	

	_
Balance at December 31, 1999	610,088
	\$ 610
	010
	\$
	117,195 \$
	540,074
	4,815,990 \$
	4,816
	182
	*
	21,662,272
	(18,790,099)
	(218)
	(324)
Conversion of preferred	3,417,131
to common stock	(309,959)
	(310)

	1,011,038
	1,011
	(701)
Preferred stock dividend	
	59,582
	60
	(60)
Carbbar and in a facility of any facility of a	
Cashless exercise of preferred warrants	

(4,299) (19,811) 9,453 9

Exercise of options

85,654

86

344,512


344,598



Issuance of Series B convertible preferred stock	1,020,128
	344,828 345
	975,943
Costs related to issuance of Series B preferred stock	976,288







Balance at December 31, 2000	359,711
	\$ 360
	300
	\$
	*
	112,896
	\$ 520,263
	6,122,135 \$
	6,122
	182
	\$
	24,796,190
	(24,826,334)
	(218)
	(324)
Conversion of preferred to common stock	496,059
	(57,132)
	(58)

	186,817
	187
	(129)
Preferred stock dividend	43,778
	44
	(1.021)
	(1,031)
Issued common stock as commitment shares	(987)

Issued common stock for services

600,000

600

443,400

444,000

70,000

70

44,030

44,100

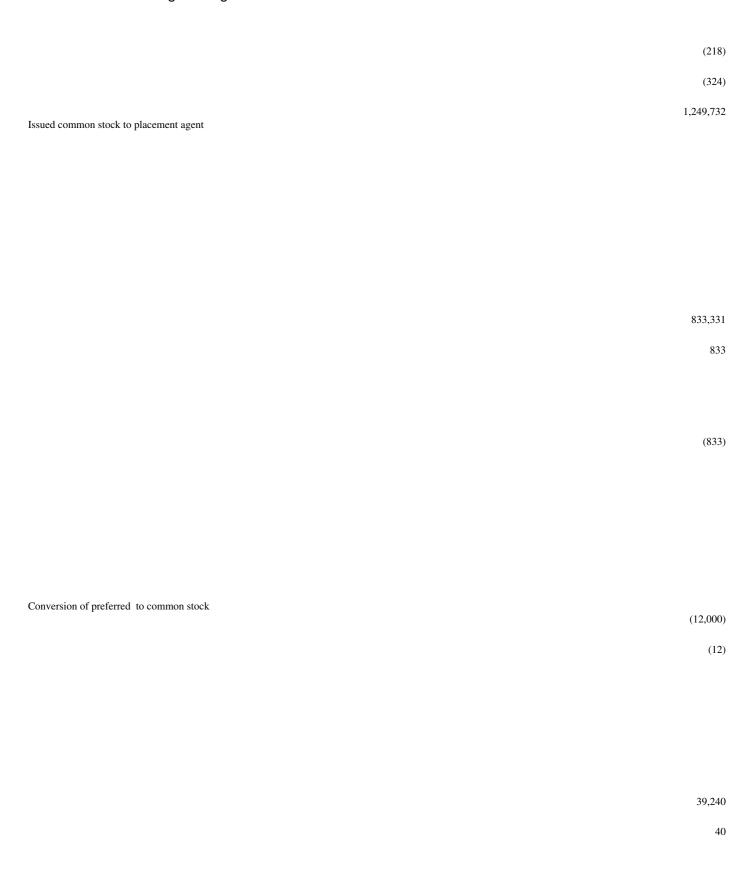


Conversion of Series B convertible preferred stock to common stock	1,839,961
	236,422
	236
	119,764
	120,000
Repurchase of Series B convertible preferred stock	120,000

30,060

	(167,127)
Expense related to grant of stock warrants	(137,067)
	78,611
Net loss	78,611


	(1,734,945)
	(1.724.045)
	(1,734,945)
Balance at December 31, 2001	346,357
	346
	\$
	112,896
	112,896 \$ 520,263
	15,965,359 \$ 15,965
	15,965
	182 \$
	27,442,106
	(26,728,406)





	(38,304)
Common stock issued for contract termination	(38,304)
	75,000 75
	13,425
Issuance of common stock at \$0.16 per share	13,500

	10.000
	10,000
	10
	1,657
	1,007
	1,667
Issuance of common stock at \$0.15 per share	
	66,666
	67
	(67)
Expense related to grant of stock warrants	



Reversal of subscriptons receivable

(218)

218

(5,845)



	324
Net loss	
	(1,546,935)
	(1,546,935)
	_

Balance at December 31, 2002

379,152
379
112,896
520,263
16,989,596
16,990
27,410,717
(28,275,341)
(326.992)
(326,992)
(326,992)
(326,992)
(326,992)
(326,992)

See accompanying notes to consolidated financial statements.

# $\begin{array}{c} \text{MANHATTAN PHARMACEUTICALS, INC. (FORMERLY ATLANTIC TECHNOLOGY VENTURES, INC.)} \\ \text{AND SUBSIDIARIES} \end{array}$

(A Development Stage Company) Consolidated Statements of Cash Flows

	 Years ended December 31,				Cumulative period from July 13, 1993	
	2002		2001	(inception) to December 31, 2002		
Cash flows from operating activities:						
Net loss Adjustments to reconcile net loss to net cash used in operating activities:	\$ (1,546,935)	\$	(1,734,945)	\$	(27,874,457)	
Acquired in-process research and development					1,800,000	
Expense relating to issuance of common stock and warrants	13,500		488,100		799,802	

Expense relating to the issuance of options